

2013-14 Men's Basketball Release 20 JANUARY 27, 2014 **University of the Pacific Athletic Media Relations Contact: Mike Millerick** (209) 946-2866 email: mmilleri@pacific.edu

PACIFIC HEAD TO THE ROAD FOR FOUR STRAIGHT; TIGERS RANKED 5TH NATIONALLY IN FT PERCENTAGE

RADIO: Tiger basketball games are broadcast live on KWSX (1280 AM) in Stockton ... Zack Bayrouty calls the play-by-play ... Air time is 15 minutes before tip-off ... All regular season Pacific basketball games can be heard outside the KWSX listening area by going to http://pacifictigers.com and clicking on the broadcast link - KWSX games are be available on IHeartRadio at http://www.iheart.com/#/live/5236/

TV: Pacific home games are produced via the Pacific Digital Network at http://pacifictigers.com ... All Tiger league games are available through TheW.tv.

ON THE INTERNET: Visit http://pacifictigers.com for the latest news, scores and information about all 16 NCAA Division I sports at Pacific. All Tiger home and Big West road games and games are also available through http://bigwest.tv.

PROBABLE STARTERS: (2013-14 Pacific Stats)

						points	rebounas	asst
С	13	Khalil Kelley	6-8	Sr.	Rancho Cucamonga, Calif.	6.7	4.9	
F	20	Ross Rivera	6-7	Sr.	Visalia, Calif.	9.9	2.7	
F	1	Trevin Harris	6-6	Sr.	Kingwood, Texas	6.8	4.0	
G	12	Andrew Bock	6-2	Sr.	Rialto, Calif.	11.9	1.9	2.8
G	3	Sama Taku	6-2	Sr.	Tucson, Ariz.	12.4	4.5	

RESERVES: (listed numerically)

						points	rebounds	asst.
G	5	Spencer Llewellyn	6-3	Jr.	Sydney, Australia	0.5	0.2	
G	2	T.J. Wallace	6-3	Fr.	Stockton, Calif.	6.3	1.8	
F	11	Gabriel Aguirre	6-9	Jr.	Sao Paulo, Brazil	1.4	1.4	
F	15	Aaron Short	6-3	Jr.	Reno, Nev.	4.4	3.4	
F	24	David Taylor	6-3	Fr.	Eckersdorf, Germany	1.8	0.4	
F	30	Thomas Peters	6-6	Fr.	Campbell, Calif.	0.0	0.0	
F	33	Tony Gill	6-8	Sr.	Sacramento, Calif.	11.2	5.8	
С	42	Tim Thomas	6-10	Sr.	Sheridan, Wyom.	2.8	2.2	

HEAD COACH RON VERLIN: Long time associate head coach Ron Verlin is in his first year as head coach of the Tigers ... He has a record of 11-8 as the Tiger head coach ... Verlin was named head coach at Pacific on March 26, 2013 ... Ron has been a part of Pacific Basketball as the Associate Head Coach for the last 20 years, under former head coach Bob Thomason ... He was with Coach Thomason for all five NCAA Tournament appearances and the program's seven Big West Conference titles ... He helped coach the Tigers to 354 total wins, including 10 seasons with 20 or more wins ... Ron's twin brother Don is in his sixth year as the head coach at Idaho ... They are one of six pairs of brothers in NCAA Division I.

RECORDS: Pacific is 11-8, 2-6 in the West Coast Conference ... In the latest RealTimeRPI.com RPI rankings, Pacific is at 98 ... The Tigers are 120 in the latest Sagarin Ratings.

TIGERS VS. BYU: Pacific's series with Brigham Young is tied at 3-3, with the teams splitting a pair of wins on each team's home floor and at neutral sites ... The last meeting was an 80-58 Tiger victory in Provo on Nov. 30, 1996.

BRIGHAM YOUNG

3-3 (1-1, 1-1, 1-1)	
3-3 (1-1, 1-1, 1-1) 12-22-61	59
3-20-71 + W 84-8	31
l2- 4-75 •	56
12- 6-75 • L 62-8	
l2- 1-84 + L 63-7	
L1-30-96 W 80-5	58

2013-14 PACIFIC SCHEDULE & RESULTS (11-8 Overall, 2-6 West Coast Conference)

DATE		OP	PONENT	TIME
WED	10/30		CS Stanislaus (Ex)	W, 80-70
Sun	11/3		Montana Tech (Ex)	W, 76-52
Fri	11/8	AT	Nevada	W, 80-78
TUE	11/12		UC IRVINE	W, 84-79
Sun	11/17		Western Illinois	W, 76-62
Sat	11/23		# Fresno State	W, 86-77
11/29-	-12/1	AT	GS HARDWOOD CHALLENGE (EL	JGENE, OR)
Fri	11/29	AT	Oregon (Pac-12 Net)	L, 62-85
Sat	11/30		VS. CAL POLY	W, 73-71
Sun	12/1		vs. North Dakota	W, 93-76
Sat	12/7	AT	Utah State	W, 78-68
Sat	12/14		Menlo College	W, 84-73
12/20-2	1	AT	SOUTH POINT HOLIDAY CLASSIC (LAS VE	GAS, NV)
Fri	12/20		vs. Princeton	L, 58-83
Sat	12/21		vs. Bradley	W, 71-55
Mon	12/30		# Saint Mary's * (CSN)	L, 80-88
Тни	1/2	AT	PORTLAND * (ROOT)	L, 64-72
Sat	1/4	AT	GONZAGA * (ROOT)	L, 64-86
THU	1/9		San Francisco * (TheW)L	., 72-81 (от)
SAT	1/11		SANTA CLARA * (CSN)	W, 80-68
SAT	1/18	AT	SAINT MARY'S * (THEW)	L, 73-79
THU	1/23		LOYOLA MARYMOUNT *	L, 81-92
SAT	1/25		# Pepperdine * (TheW)	W, 76-66
THU	1/30	AT	BYU * (BYU _{TV})	6:00рм
SAT	2/1	AT	San Diego * (CSN)	1:00рм
THU	2/6	AT	PEPPERDINE * (THEW)	7:00рм
SAT	2/8	AT	LOYOLA MARYMOUNT * (THEW	7:00рм
Тни	2/13		BYU * (CSN)	8:00рм
Sat	2/15		San Diego * (CSN)	7:00рм
Тни	2/20	AT	Santa Clara * (TheW)	7:00рм
Sat	2/22	AT	San Francisco * (CSN)	3:00рм
Тни	2/27		GONZAGA * (ESPNU)	7:00рм
SAT	3/1		PORTLAND * (THEW WC)	3:00рм
3/6-3/	/10	AT	WCC TOURNAMENT (LAS VEC	GAS, NV)
ALL TIM	es Pacific u	JNLESS		

- DOUBLEHEADER WITH WOMEN'S BASKETBALL

ALL HOME AND WEST COAST GAMES TELEVISED BY THEW.TV OR P.TV

2013-14 WEST COAST CONFERENCE STANDINGS

	Conterend	ce	Overaii	
Team	W-L	Pct.	W-L	
#24 Gonzaga	8-1	.889	18-3	
Saint Mary's	6-2	.750	16-5	
San Francisco	6-3	.667	13-8	
BYU	5-4	.556	13-9	
Pepperdine	5-5	.500	12-10	
Portland	4-5	.444	12-9	
San Diego	3-6	.333	12-10	
Santa Clara	3-6	.333	10-12	
Loyola Marymount	3-7	.300	11-10	
Pacific	2-6	.250	11-8	

Upcoming Schedule (all times Pacific)

Wed	nesda	v. Jan.	29
wea	nesaa	y, Jan.	. 29

Portland @ San Francisco Gonzaga @ Santa Clara	7:00 p.m. 8:00 p.m.
Thursday, Jan. 30 Pacific @ BYU Saint Mary's @ San Diego	6:00 p.m. 7:00 p.m.
Saturday, Feb. 1	
Pacific @ San Diego	1:00 p.m.
Loyola Marymount @ Pepperdine	3:00 p.m.
Gonzaga @ San Francisco	7:00 p.m.
Portland @ Santa Clara	7:00 p.m.
Saint Mary's @ BYU	7:00 p.m.



PACIFIC MEN'S BASKETBALL - NUMERICAL ROSTER

No. 1 2 3 4 5 11 12 13 15 20 22 24 30	Name Trevin Harris T.J. Wallace Sama Taku Aaron Hendricks Spencer Llewellyn Gabriel Aguirre Andrew Bock Khalil Kelley Aaron Short Ross Rivera Ray Bowles David Taylor Thomas Peters	Pos. FGGGGFGFFFGFF	Ht. 6-5 6-3 6-9 6-8 6-7 6-5 6-8	Wt. 215 205 185 200 240 175 225 215 225 190 180 200 200 200 200 200 200 200 200 200 2	YrExp. Sr2L FrHS Sr1L FrRS Jr2L JrJC Sr2L Sr3L JrRS Sr2L FrHS FrHS	Hometown (Previous Schools) Kingwood, Texas (Kingwood HS/Western Wyoming CC) Stockton, Calif. (Modesto Christian HS) Tucson, Ariz. (Tucson HS/Santa Rosa JC) Loomis, Calif. (Del Oro HS/New Hampton School) Sydney, Australia (Sydney Boys HS) Sau Paulo, Brazil (City College of San Francisco) Rialto, Calif. (Creighton University) Rancho Cucamonga, Calif. (Los Osos HS) Reno, Nev. (North Valley HS/Cabrillo College) Visalia, Calif. (El Diamente HS/College of the Sequoias) Modesto, Calif. (Modesto Christian HS) Eckersdorf, Germany (Graf-Muenster Gymnasium) Campbell, Calif. (Archbishop Mitty HS)
30 33 42	Thomas Peters Tony Gill Tim Thomas	F F C	6-6 6-8 6-10	200 220 255	FrRS Sr1L Sr1L	Campbell, Calif. (Archbishop Mitty HS) Sacramento, Calif. (Oakmont HS/Cosumnes River College) Sheridan, Wyom. (Sheridan HS/Las Positas JC)
						,

BASKETBALL STAFF

Head Coach: Ron Verlin, 1st season (Sacramento State '90)

Pacific: 0-0 (1 year) Coaching Records: NCAA: 0-0 (1 year)

Associate Head Coach: Adam Jacobsen, 13th season (Pacific '97)

Assistant Coaches: Calvin Byrd, 8th season (Villanova '93) Dwight Young, 1st season (Oregon State '93)

Joe Ford, 3rd season (Pacific '10) Assistant to the Head Coach:

Coordinator of Basketball Operations: Matt Sperisen, 1st season (Menlo College '89)

PACIFIC QUICK FACTS

Website: http://pacifictigers.com Facebook: http://facebook.com/PacificMBB Twitter: http://twitter.com/PacificMensBB Instagram: http://instagram.com/pacificmensbb

Location: Stockton, CA 95211 Founded: 1851, (California's first chartered university) Enrollment: 6,652

Colors: Orange & Black Affiliation: NCAA Division I Conference: West Coast Conference

Home Arena: Alex G. Spanos Center (6,150) 2012-13 Overall Record: 22-13 2012-13 Big West Conference Record: 13-5 (2nd) Starters Returning/Lost: 2/3 Lettermen Returning/Lost: 8/7

Newcomers: 8 (including 4 redshirts)

President: Pamela A. Eibeck Vice President of External Relations & Athletics: Dr. Ted Leland NCAA/Big West Faculty Representative: Dr. Bob Hanyak Assistant Athletic Director for Communications: Mike Millerick

NCAA Tournament Appearances: 1966, 1967, 1971, 1979, 1997, 2004, 2005, 2006, 2013 National Invitational Tournament Appearances:

1998

CollegeInsider.com Tournament Appearances: 2009, 2010

TIGER PRONUNCIATION GUIDE

3 Sama Taku Guard (pronounced SAH-muh TAH-koo)

11 **Gabriel Aguirre Forward** (pronounced AH-Ghee-Hee)

13 Khalil Kelley Center (pronounced Kuh-Lil)

David Taylor 24 Forward (pronounced DAH-Vid)

> Ron Verlin **Head Coach**

(pronounced VUR-lin)

Roster Breakdown (15)

Seniors (7) Andrew Bock Tony Gill Trevin Harris Khalil Kelley Ross Rivera Sama Taku Tim Thomas

Freshmen (5) Ray Bowles Aaron Hendricks Thomas Peters David Taylor T.J. Wallace

Guards (6) Andrew Bock Ray Bowles Aaron Hendricks Spencer Llewellyn Sama Taku T.J. Wallace

Forwards (8) Gabriel Aguirre Tony Gill Trevin Harris Khalil Kelley Thomas Peters Ross Rivera Aaron Short David Taylor

Centers (1) Tim Thomas



Juniors (3)

Gabriel Aguirre Spencer Llewellyn Aaron Short



TREVIN
HARRIS
F, 6-5, 215, Sr.
Kingwood, Texas



2 T.J. WALLACE G, 6-3, 205, Fr. Stockton, Calif.



SAMA TAKU G, 6-2, 185, Sr. Tucson, Ariz.



AARON
HENDRICKS
G, 6-0, 185, Fr.
Loomis, Calif.



SPENCER LLEWELLYN G, 6-3, 200, Jr. Sydney, Australia



11 GABRIEL AGUIRRE F, 6-9, 240, Jr. Sao Paulo, Brazil



12 ANDREW BOCK G, 6-2, 175, Sr. Rialto, Calif.



KHALIL
KELLEY
F, 6-8, 225, Sr.
Rancho Cucamonga, Calif.



15 AARON SHORT G, 6-3, 215, Jr. Reno, Nev.



ROSS RIVERA F, 6-7, 225, Sr. Visalia, Calif.



22 RAY BOWLES F, 6-3, 190, Fr. Modesto, Calif.



24 DAVID TAYLOR F, 6-3, 180, Fr. Eckersdorf, Germany



THOMAS
PETERS
F, 6-6, 200, Fr.
Campbell, Calif.



TONY
GILL
F, 6-8, 220, Sr.
Sacramento, Calif.



TIM
THOMAS
C, 6-10, 255, Sr.
Sheridan, Wyom.



RON VERLIN Head Coach 1st Season Sacramento State, '90



ADAM JACOBSEN Associate Head Coach 13th Season Pacific, '97



CALVIN BYRD Assistant Coach 8th Season Villanova, '93



DWIGHT YOUNG Assistant Coach 1st Season Oregon State, '93



JOE FORD Assistant to the Head Coach Fourth Season Pacific, '10



MATT SPERISEN Coordinator of Basketball Operations First Season Menlo College, '89



Game 19 - Pacific 76, Pepperdine 66: The Pacific men's basketball team defeated Pepperdine 76-66 on Saturday, Jan. 25. The Tigers improved to 11-8 overall and 2-6 in West Coast Conference play. Pepperdine dropped to 12-10 and 5-5 in WCC play. The Tigers fell behind 8-4, but a pair of three-pointers from senior Tony Gill and Aaron Short and four points from senior Sama Taku gave the Tigers a 16-12 lead with 12:29 to play in the half. Pepperdine evened it up at 22-22, but five points from Taku jump-started a 10-2 run that gave Pacific a 32-24 lead with 6:38 left. The ebb and flow of the game then went the Waves' way, as five players scored in a 14-4 run to give Pepperdine a 38-36 lead. A layup from Short evened it up as the game headed to halftime 38-38. In the opening moments of the second half, Pepperdine took a 45-38 lead with a 7-0 start. Senior Andrew Bock then started a 14-0 run with a pair of layups as the Tigers held Pepperdine scoreless for seven minutes and switched it to a 52-45 advantage with 10:33 to play. Pacific's defense stepped up, forcing nine missed shots and five turnovers in the stretch. After a layup by the Waves' Amadi Udenyi, the Tigers pushed the lead to 10 (60-50), getting five points from Gill. A pair of free throws from Pepperdine's Stacy Davis cut the Tigers' lead to 64-58 with 4:11 to play, but a jumper by senior Ross Rivera and a layup from Gill pushed the lead back to 10 (68-58) and it would not fall below seven the rest of the way. Taku led the Tigers with 18 points, while Gill added 17 and Bock scored 12. Senior Trevin Harris had a career-high six assists and three steals. The Tigers shot 56.0% from the field (28-50) and 50.0% from three-point range (7-14). The Waves shot just 31.3% (10-32) from the field in the second half, to finish at 42.1% (24-57) for the game. Pacific had 20 turnovers in the game, while the Waves had 17.

Pacific 76, Pepperdine 66 * 1/25/14 * at Stockton, Calif. (Alex G. Spanos Center)

VISITORS: Pepperdine 12-10, 5-5 WCC													
	TOT-FG			REI	BOUI	NDS							
## Player Name	FG-FGA	FG-FGA	FT-FTA	OF	DE	TOT	PF	TP	A	то	BLK	s	MIN
05 DAVIS, Stacy f	4-9	0-0	4-4	2	6	8	4	12	0	3	0	1	27
21 LANE, Brendan f	3-7	1-3	2-2	1	4	5	2	9	2	1	2	0	34
00 UDENYI, Amadi g	5-9	0-2	1-3	2	0	2	3	11	3	0	0	2	29
03 MAJOR, Jeremy g	1-4	0-0	2-4	0	1	1	5	4	3	3	0	3	17
15 BROOKS, Malcolm g	5-10	2-5	0-0	0	2	2	3	12	0	4	0	1	35
10 VAN DYKE, Jeff	0-0	0-0	0-0	0	0	0	0	0	0	0	0	0	3
11 RUSSELL, Atif	1-1	0-0	0-0	1	0	1	1	2	0	2	0	0	7
13 MILLS, Austin	0-1	0-0	2-2	1	0	1	0	2	0	0	0	0	8
30 MURRAY JR., Lamond	1-3	0-0	2-2	0	1	1	1	4	1	2	0	2	15
31 SKOUEN, Nikolas	0-4	0-3	0-0	0	0	0	2	0	1	0	0	0	10
44 KRAMER, Malte	1-4	1-4	0-0	0	1	1	1	3	0	1	0	0	11
45 RAINES, Jett	3-5	0-0	1-2	3	0	3	0	7	0	0	0	0	4
TEAM				2	2	4				1			
Totals	24-57	4-17			17		22		10		2	9	200
TOTAL FG% 1st Half: 14-25	56.0%		alf: 10-					me:			DE	ADI	3
3-Pt. FG% 1st Half: 2-8	25.0%		alf: 2	-				me:				EBS	3
F Throw % 1st Half: 8-10			alf: 6								:		
HOME TEAM: Pacific 11-8, 2													
	TOT-FG	3-PT		RE	BOUI	NDS							
## Player Name	FG-FGA	FG-FGA	FT-FTA	OF	DE	TOT	PF	TP	A	TO	BLK	s	MIN
01 HARRIS, Trevin f	1-1	1-1	2-2	1	4	5	0	5	6	3	0	3	20
20 RIVERA, Ross f	3-6	1-3	0-0	0	2	2	4	7	0	3	1	0	19
13 KELLEY, Khalil c	2-4	0-0	0-0	3	1	4	4	4	0	2	0	0	14
03 TAKU, Sama g	7-10	1-1	3-5	0	4	4	2	18	4	1	0	1	33
12 BOCK, Andrew g	3-7	1-1	5-6	0	4	4	1	12	2	1	0	1	30
02 WALLACE, T.J	0-0	0-0	0-0	0	0	0	1	0	0	2	1	1	8
11 AGUIRRE, Gabriel	0-0	0-0	2-2	1	2	3	1	2	0	1	1	0	7
15 SHORT, Aaron	3-5	1-2	0-0	0	3	3	0	7	2	1	0	1	19
24 TAYLOR, David	1-3	0-0	0-1	0	0	0	3	2	0	2	0	1	9
25 GILL, Tony	7-13	2-6	1-1	1	4	5	2	17	0	3	1	1	35
42 THOMAS, Tim	1-1	0-0	0-0	0	0	0	2	2	0	1	0	٥	6
42 Inormo, IIm	1-1	0-0	0-0	U	U	v	_		v		U	U	0

TOTAL FG% 1st Half: 15-25 60.0% 2nd Half: 13-25 52.0% Game: 56.0% DEADB 3-Pt. FG% 1st Half: 6-9 66.7% 2nd Half: 1-5 20.0% Game: 50.0% REBS F Throw % 1st Half: 2-3 66.7% 2nd Half: 11-14 78.6% Game: 76.5% 2

Officials: Marc Beasley, Scott Brown, Jeff Wooten Attendance: 2913 Score by Periods 1st 2nd Total

 Score by Periods
 1st
 2nd
 Total

 Pepperdine
 38
 28
 - 66

 Pacific
 38
 38
 - 76

Game 18 - Loyola Marymount 92, Pacific 81: The Pacific men's basketball team dropped a 92-81 home decision to Loyola Marymount on Thursday, Jan. 23. The Tigers fell to 10-8 overall and 1-6 in West Coast Conference play. Loyola Marymount improved to 11-10 and 3-6 in WCC play. The Tigers started strong on defense, holding the Lions to an 0-7 start from the field and taking an 8-0 lead in the first three minutes. LMU then outscored the Tigers 10-4 to make it 12-10 with 12:53 to play in the half. A three-pointer by senior Andrew Bock gave the Tigers an 18-13 lead, but the Lions again struck back with an 8-2 run to take the lead for the first time at 21-20 with 7:29 to play in the half. Three-pointers from senior Trevin Harris and freshman David Taylor pushed

the Tigers back ahead 26-23, but LMU was able to even it up at 32-32 heading into halftime. Senior Ross Rivera scored seven points in the three minutes of the second half, helping the Tigers to a 41-36 advantage. After the Tigers built the lead to nine (53-44), the Lions went on 31-8 run over eight minutes to flip it to a 77-62 LMU lead with 5:11 to play. Pacific was 2-14 from the field in that stretch, while the Lions were 10-12. Trailing by 15 a couple of minutes later, the Tigers cut it to nine (81-72) after a pair of three-pointers by junior Aaron Short and freshman T.J. Wallace. But the Tigers would not get any closer as the Lions hit nine of 10 free throws down the stretch. Rivera led the Tigers with 16 points and six rebounds. Three Tigers joined him in double figures, as seniors Tony Gill (13), Sama Taku (12) and Harris (10) each scored 10 or more. The Tigers shot 39.7% from the field (27-68), while the Lions shot 47.4% (27-57), including 60.7% (17-28) in the second half. Pacific was 6-15 (40.0%) behind the arc, while LMU was 7-14 (50.0%), including making all five three-point attempts in the second half.

Loyola Marymount 92, Pacific 81 * 1/23/14 * at Stockton, Calif. (Alex G. Spanos Center)

		-,, -				, .			,				
VISITORS: Loyola Marymount	11-10,	3-6 W	CC										
	OT-FG	3-PT		REI	BOUL	NDS							
			FT-FTA				PF	TP	A	TO	BLK	s	MIN
11 STOVER, Nick f	2-6	0-1	4-7	2	1	3	3	8	1	1	0	0	25
15 OSBORNE, Alex f	2-6	0-0	1-1	1	2	3	4	5	0	0	0	1	15
32 LEVIN, Gabe f	3-11	0-1	6-6	3	7	10	3	12	4	2	5	1	36
01 PAYNE, Evang	7-11	2-3	9-10	0	1	1	2	25	0	1	0	1	28
03 IRELAND, Anthony g	7-13	1-2	9-9	1	4	5	2	24	8	1	0	5	37
00 ERONDU, Alozie	0-0	0-0	0-0	0	1	1	0	0	0	0	0	0	1
02 BLACKWELL, CJ	6-9		1-2	0	1	1	1	17	0	0	1	0	27
21 HELLER, Max	0-0 0-1	0-0	0-0	0	1	1	1	0	0	1	0	0	4
42 MORNAR, Marin	0-1	0-0	1-2	0	7	7	2	1	0	0	5	0	27
TEAM				2		2							
Totals 2	7-57	7-14	31-37	9	25	34	18	92	13	6	11	8	200
TOTAL FG% 1st Half: 10-29 3			alf: 17										
3-Pt. FG% 1st Half: 2-9 2	2.2%	2nd Ha	alf: 5	-5	100) %	Ga	me:	50	.0%	RI	EBS	3
F Throw % 1st Half: 10-13 7	6.9%	2nd Ha	alf: 21	-24	87.	.5%	Ga	me:	83	.8%	:	1	
HOME TEAM: Pacific 10-8, 1-6	WCC												
Т	OT-FG	3-PT		REI	BOU	NDS							
## Player Name F	G-FGA	FG-FGA	FT-FTA	OF	DE	TOT	PF	TP	A	TO	BLK	S	MIN
01 HARRIS, Trevin f			5-6				5	10	2	0	0	1	27
20 RIVERA, Ross f	5-11	1-2	5-6	3	2	5	3	16	1	1	1	1	30
13 KELLEY, Khalil c	3-5		2-2	4	6	10	5	8	2	2	3	0	27
03 TAKU, Sama g	5-13	1-5	1-2 0-0	1	8	9	2	12	3	1	0	0	29
12 BOCK, Andrew g	3-11	2-4	0-0	2	0	2	4	8	5	2	0	0	25
	2-6		2-2	0	2	2	1	8	1	1	0	0	16
15 SHORT, Aaron 24 TAYLOR, David	1-6	1-4	0-0	0	2	2	4	3	2	2	0	0	16
24 TAYLOR, David	1-2	1-2	0-0	0	0	0	0	3	1	1	0	0	6
33 GILL, Tony	5-9	1-1	2-3	5	2	7	2	13	2	1	0	0	21
42 THOMAS, Tim	0-0	0-0	0-0	0	0	0	0	0	0	0	0	0	3
TEAM				3		3							
Totals 2	7-68	10-27	17-21	19	26	45	26	81	19	11	4	2	200
TOTAL FG% 1st Half: 9-30 3	0.0%	2nd Ha	alf: 18	-38	47.	. 4%	Ga	me:	39	.7%	DE	ADI	3
3-Pt. FG% 1st Half: 4-12 3	3.3%	2nd Ha	alf: 6	-15	40.	.0%	Ga	me:	37	.0%	RI	EBS	3
F Throw % 1st Half: 10-12 8	3.3%	2nd Ha	alf: 7	-9	77.	.8%	Ga	me:	81.	.0%	:	1	
Officials: Tony Padilla, Gle	n Mayb	erry, l	Richard	Bat	tsel	11							
Attendance: 1924													
		st 2nd	i Tota	al									
Loyola Marymount				92									
Pacific		32 4	9 - 1	31									

The 2013-14 Tigers:

The Pacific men's basketball team has begun a new era of Tiger Basketball with first year head coach Ron Verlin and a return to the West Coast Conference.

Pacific finished the 2012-13 season with a record of 22-13 and highlighted by its ninth trip to the NCAA Tournament. Last season was also the 25th and final season as head coach for Bob Thomason. The Tigers were 13-5 in Big West Conference play to finish second in the regular season, but won three games in three days to claim the Big West Tournament title and advance to Austin, Texas for an NCAA Tournament Second Round matchup with Miami. The Tigers return eight letterwinners, including seven seniors from last year's team. Sama Taku started all 35 games last year and is the top returning scorer with 8.1 points per game, while center Khalil Kelley was at mid-court for the opening tip in all but one game in 2012-13. Also returning for their final year for the Tigers are Ross Rivera (7.6 points per game), Tony Gill (Big West Tournament MVP), Trevin Harris (22 three-pointers), Andrew Bock (15 assists, 3 steals) and Tim Thomas (54.3% from the field). Also returning is junior Spencer Llewellyn (8 appearances). There are seven newcomers to the court for Pacific in 2013-14, with four incoming student-athletes and three players who redshirted last year. Junior Aaron Short, along with freshmen Aaron Hendricks and Thomas Peters each redshirted in 2012-13. Gabriel Aguirre is a junior transfer from City College of San Francisco, where he helped the team to an undefeated regular season. T.J. Wallace and Ray Bowles were teammates at Modesto Christian High School, both entering Pacific this year looking to make an immediate impact. David Taylor has a wealth of international experience, coming to the Tiger program as a freshman from Germany.

PACIFIC REJOINS THE WEST COAST CONFERENCE: A new beginning for Pacific Athletics began on July 1, 2013, as the Tigers return to the West Coast Conference became official. Pacific will field a team in 10 of the Conference's 14 sponsored sports - including softball, which will be played under the West Coast Conference banner for the first time in 2014. Pacific was one of five founding members of the WCC (then the California Basketball Association) in 1952-53 and remained in the Conference until 1971. "The West Coast Conference is delighted to welcome back University of the Pacific as our 10th member institution," said University of San Diego President Mary E. Lyons, PhD. "Pacific has a rich tradition of strong academics and competitive athletics and will fit right in with our other WCC schools. We look forward to competing with them and working with them to build an even stronger conference whose teams regularly participate in post-season tournaments and national championships." "We are delighted to be part of the West Coast Conference once again," said University of the Pacific President Pamela A. Eibeck. "This is a conference that celebrates the values we hold dear at Pacific: high-quality academics; great teaching; serious athletic competition; and developing the whole student, including their intellectual, social, physical, and spiritual growth." Pacific joined current WCC members Saint Mary's College, the University of San Francisco and Santa Clara University, as well as San Jose State, as the five founding members of the California Basketball Association. The league began play on January 2, 1953, as a convenient way for five Northern California schools to play basketball. The league became the West Coast Athletic Conference in 1956 after adding both Loyola Marymount University and Pepperdine University in 1955. Pacific left the WCAC in1971, and since that time, the Conference has added the University of Portland (1976), Gonzaga University (1979), the University of San Diego (1979) and Brigham Young University (2011) and shortened its name to the West Coast Conference. The University of the Pacific has enjoyed an impressive recent history of men's basketball success, With NCAA Tournament appearances in 2004, 2005, 2006 and 2013. The Tigers upset fifth-seeded Providence in the 2004 NCAA Tournament, and after receiving an at-large bid as a No. 8 seed in 2005, posted an opening round win over Pittsburgh. Pacific made its third straight NCAA appearance in 2006 and fell in overtime to fourth-seeded Boston College. Pacific has enjoyed success in women's sports, as well, winning the Big West Conference women's basketball title and establishing a new school record with 27 wins in 2013. The Tiger softball team was the 2011 Big West champion, winning 37 games. Both of Pacific's NCAA Championships have come in women's volleyball with back-to-back national titles in 1985 and 1986 amidst a stretch of 24 consecutive NCAA Tournament appearances. Pacific will join in the WCC in 2013-14 in baseball, men's and women's basketball, women's cross country, men's golf, women's soccer, softball, men's and women's tennis and women's volleyball. Men's Soccer will be added as a varsity sport at Pacific beginning in 2014. "We are excited to welcome back the University of the Pacific in what is another historic day for the West Coast Conference," said WCC Commissioner Jamie Zaninovich. "The return of the University of the Pacific adds a private, like-minded institution to our membership, which shares the common bond of an aligned emphasis on combining excellence in academics and holistic education with excellence in athletics. Pacific has a phenomenal history of competitive success in our conference sports - including men's basketball, as evidenced by their participation in the NCAA tournament this March - and we anticipate continued success in the future." "This is an important day for Pacific Athletics, as we return to the West Coast Conference," said Ted Leland, PhD, Pacific Vice President for External Relations and Athletics. "We are looking forward to a high level of competition with this outstanding set of institutions. We have already seen an increased level of anticipation and excitement as we head into the 2013-14 school year."

PACIFIC OPENS THE SEASON 4-0 AND 9-2: Pacific started the season 4-0, for the first time since the 2009-10 season ... The Tigers finished 23-12 in 2009-10 ... The 4-0 start has been equaled three other times in the last 40 years and is tied for the second best start to a season ... The 9-2 start is the best record after 11 games since the 2004-05 also started 9-2 ... That team started 4-2, then won 22 in a row ... The best start to any season was a 9-0 beginning to the 1967-68 season under Dick Edwards.

OFFENSIVE EXECUTION RESULTS IN FIRST 90 POINT GAME SINCE 2008:

The Tigers shot 56.5% from the field and 73.9% from the free line in a 93-76 win over North Dakota on Dec. 1 ... It was the first time the team hit the 90 point mark since a 95-50 win over UC Davis on Feb. 25, 2008.

TIGERS SCORE 80+ IN FIRST TWO GAMES: Pacific scored 80 at Nevada in its season-opening win, and 84 in its home opener against UC Irvine. It's the first time since the 2001 season that the Tigers started the year with back-to-back 80+ games in wins. Overall, the last time the Tigers scored 80+ in back-to back games was in 2011, when Pacific scored 86 in a loss at UC Irvine and 80 in a loss at Fullerton.

TONY GILL NAMED WEST COAST CONFERENCE PLAYER OF THE WEEK (NOV. 11): Pacific senior guard Tony Gill scored a career-high 22 points in the Tigers' last-second win over Nevada on Friday night. The Tigers won 80-78, with Gill scoring over a quarter of the team's points. Gill scored 12 of his points in the final 11:41 of the game, hitting five clutch shots. His first two shots brought the Tigers back to within two and one, and gave the team a one-point lead (58-57) with a 3-pointer at 8:34. Nevada took another another two-point lead and Tony again hit a trey to give the Tigers another one-point advantage (74-73). Gill's final basket was a layup with just under a minute left to give the team yet another lead at 76-75 on the way to the 80-78 win. His last four field goals were lead-taking baskets. Gill connected on 9-of-12 from the field, including 4-of-5 from beyond the arc to go along with five rebounds.

PACIFIC GETS 14TH 20 WIN SEASON IN 2012-13: Pacific won 22 games last season, for the 14th time in school history ... Ten of Pacific's 20-win seasons have come while current head coach Ron Verlin was the associate head coach under Bob Thomason.

Most Single Season Wins in Pacific History

	Season	Record
1.	2004-05	27-4
2.	2003-04	25-8
3.	2005-06	24-8
	1996-97	24-6
	1966-67	24-4
6.	2009-10	23-12
	1997-98	23-10
	1337-30	23-10
8.	2012-13	22-13
8.	100, 00	
8.	2012-13	22-13
8. 11.	2012-13 1970-71	22-13 22-6
-	2012-13 1970-71 1965-66	22-13 22-6 22-6
-	2012-13 1970-71 1965-66 2008-09	22-13 22-6 22-6 21-13
-	2012-13 1970-71 1965-66 2008-09 2007-08	22-13 22-6 22-6 21-13 21-10

TIGERS IN THE RECORD BOOK: Several Tigers are making their marks on the career lists:

Career Field Goal Percentage (Min. 400 Att.)

	Player	FGM-A	Pct.
1.	Mike Hahn (1998-2002)	342-575	595
2.	Michael Olowokandi (1995-98)	443-749	591
3.	Ron Cornelius (1978-81)	.808-1417	570
4.	Anthony Brown (2005-09)	409-772	530
5.	John Gianelli (1970-72)	.629-1196	526
6.	Rich Anema (1983-86)	443-856	518
7.	Khalil Kelley (2010-)	. 223-435	513
8.	Jason Williams (1997-99)	267-529	505
9.	Mike Peet (1976-77)	266-529	503
10.	Glenn Griffin (1990-94)	368-733	502
11.	Terence Carney (1976-79)	419-836	501

Career 3-Point Field Goal Percentage (Min. 100 Att.)

	Player	FGM-A	Pct.
1.	Scott Thomason (1995-99)	89-190	468
2.	Michael Kirby (2007-09)	78-168	464
3.	Chad Troyer (2007-09)	155-388	399
4.	Reggie Vezia (2005-07)	47-106	443
5.	Johnny Gray (2004-06)	86-199	432
6.	Mark Boelter (1993-97)	170-405	420
7.	Clay McKnight (1997-2000)	198-477	415
8.	Tony Gill (2012-)	42-104	404
8.	Mike Webb (2004-06)	105-261	402
9.	Dell Demps (1988-92)	230-584	393
10.	David Doubley (2003-05)	81-210	385

Career Free Throw Percentage (Min. 100 Att.)

	Player	FTM-A	Pct.
1.	Clay McKnight (1997-2000)	129-139	928
2.	David Doubley (2003-05)	66-185	898
3.	Fred Carpenter (1967-68)	96-109	881
4.	Miah Davis (2002-04)	206-240	858
6.	Andrew Bock (2011-)	139-166	837
	Demetrius Jackson (2001-03)	190-227	837
8.	Bob Thomason (1969-71)	180-217	829
9.	Michael Kirby (2007-09)	82-100	820
10.	Ross Rivera (2011-)	240-293	819
11.	Norm Edwards (1979-82)	85-104	817

Career Games Played

	Player	No.
1.	Terrell Smith (2007-11)	131
	Joe Ford (2005-10)	131
3.	Anthony Brown (2005-09)	126
4.	Sam Willard (2007-11)	124
	Christian Maraker (2001-06)	124
6.	Adam Jacobsen (1993-98)	120
7.	Rayne Mahaffey (1994-98)	117
8.	Tom Cockle (1999-2004)	116
	Brent Counts (1983-87)	116
10.	Glenn Griffin (1990-94)	115
	Christian Gray (1984-88)	115
	Ron Cornelius (1978-81)	115
	Dell Demps (1988-92)	115
14.	Khalil Kelley (2010-)	107

BOCK HITS SCHOOL-RECORD 41 STRAIGHT FREE THROWS: Over the course of seven games, Andrew Bock hit 41 straight free throws, a new school record ... The streak stretched from the UC Irvine game on Nov. 12, to the Utah State game on Dec. 7 ... He broke the record of Jack Schalow, who hit 39 straight in 1963-64.

RIVERA HIT 15 FREE THROWS AT UCR IN 2012, SECOND MOST IN A SINGLE GAME - BOCK HITS 12 AGAINST FRESNO STATE IN 2013: Ross

Rivera was 15 for 16 at the free throw line in Pacific's 60-52 win at UC Riverside on Feb. 2, 2012 ... It tied for the second most free throw makes in a game in school history ... David Fox set the mark by making 16 of 18 against USF in 1966 ... Andrew Bock was a perfect 12-12 from the line against Fresno State on Nov. 23, which was just under the top 10 in makes.

Free Throws Made

1.	David Fox	16	vs. San Francisco (2-26-66)
2.	Ross Rivera	15	vs. UC Riverside (2-2-2012)
	Jack Schalow	15	vs. San Jose State (3-7-64)
	Bill Stricker	15	vs. Portland (12-18-69)
5.	Dave Balsley	14	vs. UC Santa Barbara (12-8-61)
	Bill Stricker	14	vs. UC Santa Barbara (1-3-70)
	John Gianelli	14	vs. Illinois State (2-1-72)
	Matt McGuire	14	vs. Cal State Fullerton (2-28-80)
	Matt Waldron	14	vs. Saint Mary's (1-10-84)
10	11 tied with	13	• • •

VERLINS ONE OF SIX PAIRS OF BROTHERS COACHING IN NCAA: Tiger head coach Ron Verlin and his brother Don (head coach at Idaho), are one of six pairs of brothers that are head coaches in NCAA Division I.

NCAA Men's Basketball - Brother Coaching Pairs Ron Verlin (Pacific) and Don Verlin (Idaho)

Bryce Drew (Valparaiso) and Scott Drew (Baylor) Bill Herrion (New Hampshire) and Tom Herrion (Marshall) Dan Hurley (Rhode Island) and Bobby Hurley (Buffalo) James Jones (Yale) and Joe Jones (Boston)

Archie Miller (Dayton) and Sean Miller (Arizona)

SCORING AND REBOUNDING LEADERS:

Pacific Team Leaders in Single Game Scoring - 2013-14

Pacific Team Leader Andrew Bock - 5.5 Ross Rivera - 4.0 Sama Taku - 4.0 Tony Gill - 3.0 T.J. Wallace - 1.5 Khalil Kelley - 1.0 Trevin Harris - 0.5 David Taylor - 0.5

 ${\tt note -.5 \ \acute{g} iven \ for \ sharing \ team-high \ honors -.3 \ given \ for \ three \ players \ sharing \ team-high \ honors}$

Pacific Team Leaders in Single Game Rebounding - 2013-14
Tony Gill - 6.8

Khalil Kelley - 5.5 Sama Taku - 2.3 Ross Rivera - 1.0 Tim Thomas - 1.0 Trevin Harris - 1.5 T.J. Wallace - 1.0 Gabriel Aguirre - 0.5 Aaron Short - 0.3

note - .5 given for sharing team-high honors - .3 given for three players sharing

TIGERS ON SPANOS CENTER OPENING NIGHT: The Tigers have won the home opener in 25 of the last 27 seasons, including 18 of the last 19.

Year	W/L	Opponent	Score
1987-88	W	Cal State Hayward	82-66
1988-89	W	Cal Poly	95-74
1989-90	W	UC Davis	91-73
1990-91	W	Saint Mary's	61-58
1991-92	W	Nevada ´	78-62
1992-93	W	Oregon	80-68
1993-94	W	Sacramento State	91-64
1994-95	L	Santa Clara	74-72 (ot)
1995-96	W	San Diego	80-78 ` ´
1996-97	W	Cal State Stanislaus	91-51
1997-98	W	Cal State Stanislaus	80-45
1998-99	W	Santa Clara	56-51
1999-2000	W	Loyola Marymount	78-46
2000-01	W	Chico State	101-59
2001-02	W	Cal State Monterey Bay	86-65
2002-03	L	Santa Clara	78-72
2003-04	W	San Jose State	76-65 (ot)
2004-05	W	Santa Clara	71-65
2005-06	W	Sonoma State	74-55
2006-07	W	Cal State Bakersfield	75-67
2007-08	W	Lewis & Clark College	92-47
2008-09	W	UC San Diego	66-58
2009-10	W	San Diego	56-55
2010-11	W	William Jessup	70-61
2011-12	W	Cal State Monterey Bay	75-63
2012-13	W	Holy Names	76-38
2013-14	W	UC Irvine	84-79

TIGERS EXCEL IN CONFERENCE OPENERS: Pacific has won its first conference game in 12 of the last 16 seasons.

Conference Openers since 1999

Connerence C	helle	13 SHICE 1333	
1998-99	·w	Utah State	84-73
1999-2000	W	Boise State	53-52
2000-01	W	Cal State Fullerton	79-50
2001-02	W	Idaho	52-48
2002-03	W	Idaho	73-50
2003-04	W	UC Riverside	73-59
2004-05	W	UC Riverside	58-45
2005-06	L	UC Riverside	71-83
2006-07	W	Cal State Northridge	68-64
2007-08	W	UC Riverside	82-54
2008-09	W	Cal State Northridge	84-78 (ot)
2009-10	W	Cal State Northridge	52-43 `´
2010-11	W	Cal State Northridge	75-64
2011-12	L	Cal State Fullerton	73-78
2012-13	L	Long Beach State	63-67
2013-14	L	Saint Mary's	80-88
	1998-99 1999-2000 2000-01 2001-02 2002-03 2003-04 2004-05 2005-06 2006-07 2007-08 2008-09 2009-10 2010-11 2011-12 2012-13	1998-99 W 1999-2000 W 2000-01 W 2001-02 W 2002-03 W 2003-04 W 2005-06 L 2006-07 W 2007-08 W 2009-10 W 2010-11 W 2011-11 L 2012-13 L	1999-2000 W Boise State 20000-01 W Cal State Fullerton 2001-02 W Idaho 2002-03 W Idaho 2003-04 W UC Riverside 2004-05 W UC Riverside 2005-06 L UC Riverside 2007-08 W Cal State Northridge 2008-09 W Cal State Northridge 2009-10 W Cal State Northridge 2011-12 L Cal State Northridge 2011-12 L Cal State Fullerton 2012-13 L Long Beach State

PACIFIC ROAD RECORDS: Pacific is **2-5** on the road in 2013-14 and **3-1** at neutral sites ... Last year the Tigers were 4-9 on the road ... The Tigers were 5-2 on neutral courts in 2012-13.

HOME NOTES: Pacific is **6-3** in the Spanos Center this year and has won 41 of the last 59 on campus ... Pacific was 8-2 in the Spanos Center in 2012-13... The Tigers are **114-38** in the Spanos Center over the last 10 years ... Pacific is **192-60** over the last 16 seasons at home ... Pacific has a Spanos Center record of **221-69** since the 1992-93 season.

TIGERS EQUAL SCHOOL RECORD FOR HOME WINS IN 2012-13: With the home win over Long Beach State on March 9, the Tigers picked up their 13th home win of the season, equaling the school record for home wins in a season ... The 1969-70 (13-0) and 1997-98 (13-1) teams each won 13 home contests for the school ... After starting last year 3-2 at home, Pacific won 10 in a row at the Spanos Center.

NON-CONFERENCE SPANOS FEVER: Pacific has lost just 24 times in the last 123 non-conference matchups in the Spanos Center (99-24), for a winning percentage of .805 since 1989.

	1	2	3	4	5	6	7	8	9	10	11	12	13	14	15	16	17	18	19	20	21	22	23	24 25+	30+	40+
Won		1			1				1	2	1	1		1			1									
Lost						1		2	1		1											1	1	1		

Largest Victory: 17, 93-76 vs. North Dakota **Largest Loss:** 25, 83-58 vs. Princeton

TIGERS PICKED TO FINISH SEVENTH IN WEST COAST CONFERENCE PRESEASON COACHES POLL: The Tigers are picked to finish seventh in the West Coast Conference's preseason media poll.

2013-14 WEST COAST CONFERENCE PRESEASON POLL

Points
80
72
66
51
50
44
28
25
24
10

2013-14 PRESEASON ALL-WEST COAST CONFERENCE TEAM

Player	School	Yr.	Pos.
Gary Bell, Jr.	Gonzaga	Jr.	G
Stacy Davis	Pepperdine	So.	F
Johnny Dee	San Diego	Jr.	G
Cole Dickerson	San Francisco	Sr.	F
Cody Doolin	San Francisco	Sr.	G
Tyler Haws	BYU	Jr.	G
Stephen Holt	Saint Mary's	Sr.	G
Anthony Ireland	Loyola Marymount	Sr.	G
Kevin Pangos	Gonzaga	Jr.	G
Brad Waldow	Saint Mary's	Jr.	F

BOWLES TO REDSHIRT, HENDRICKS TO MISS 2013-14: Pacific freshman Ray Bowles will redshirt the 2013-14 season, while redshirt freshman Aaron Hendricks injured his right knee and will miss the season.

TIGERS SIGN FIVE FOR 2014-15: University of the Pacific Head Men's Basketball Coach Ron Verlin has announced the signing of five student-athletes for the 2014-15 season. Jacob Lampkin, Dulani Robinson, Eric Thompson, D.J. Ursery and Kaleb Warner have all signed letters of intent. Lampkin is a 6-9 forward/ center from Clyde Hill, Washington. He is a senior at O'Dea High School, earning All-Metro League honors in both his sophomore and junior seasons. Jacob had He averaged 9.1 points and 9.0 rebounds per game as a sophomore and improved to 15.2 points and 10.0 rebounds per game as a junior. Last year he was named to the Pal Springs Holiday Classic All-Tournament Team and was named Most Outstanding Player by his teammates. Lampkin played AAU ball for the Emerald City Basketball Academy, with future Tiger teammate Kaleb Warner. He is ranked by ESPN Recruiting Nation as the 8th overall rated player and 2nd rated power forward in Washington, and the 95th rated power forward nationally. "We are very excited about Jacob's future at Pacific," said Verlin, "He is a smart and skilled player who understands the game. He will bring leadership and versatility at the forward position." **Robinson** is a 5-8 point guard from Oakland, California. He is a sophomore at City College of San Francisco, where he had a great start to the 2013-14 season. He scored 34, 29 and 23 points in his first three games of this year. Last season he was teammates with current Tiger Gabriel Aguirre at City College of San Francisco, where the Rams were undefeated in the regular season (28-0). CCSF lost in the semi-finals of the state playoffs to finish the season 31-1. He earned All-Coast Conference North honors after last season. Robinson averaged 11.0 points per game and had 66 assists along with 33 steals. A 2012 graduate of McClymonds High School in Oakland, Dulani led his team in scoring (14.6 ppg), assists (3.5 apg) and steals (3.5 spg). He is ranked as the 24th best junior college player in the country (6th best point guard) by NextUpRecruits.com following the 2012-13 season. "Delani is an explosive combo guard that will be able to play both the 1 and 2 positions for the Tigers," said Verlin, "He's an excellent three-point shooter and should bring plenty of fire and energy to our program." **Thompson** is a 6-8 forward from Pontiac, Michigan. He played his freshman season at Lake Michigan Junior College in Benton Harbor, Michigan. Eric averaged 9.7 points and 9.6 rebounds per game in 2011-12 at Lake Michigan JC, adding 1.9 blocks and 1.2 steals per contest. He shot 55% from the field, as a force on the block for the Red Hawks. He transferred to Saddleback Junior College in Mission Viejo,

PACIFIC RECORDS WHEN:

Tiggre lead at the half	8.3
Tigers lead at the half Tigers trail at the half	2-4
Tigers are tied at the half	1-1
Tigers tie or outrebound opponent	10-6
Tigers are outrebounded by opponent	1-2
Tigers allow 60 points or fewer	2-0
Tigers allow more than 60 points	9-8
Tigers allow 70 points or fewer	5-0
Tigers allow more than 70 points	6-8
Tigers score 80 points or more	6-2
Tigers score less than 80 points	5-6
Tigers score 70 points or more	9-4
Tigers score less than 70 points	
Tiger player scores 20 or more points	4-1
Tigers shoot better than opponent	9-1
Tigers shoot worse than opponent	2-7
FG Percentage is even	0-0
Tigers shoot 45% or better (FGs)	10-2
Tigers shoot less than 45% (FGs)	1-6
Tigers shoot 50% or better (FGs)	F 1
Tigers shoot less than 50% (FGs)	6-7
0	
Opponents shoot 45% or better (FGs) Opponents shoot less than 45% (FGs)	2-6 9-2
Opponents shoot 50% or better (FGs)	1-4
Opponents shoot less than 50% (FGs)	10-4
Tigers shoot more FTs than opponent	4-2
Tigers shoot fewer FTs than opponent	6-6
Free throws are even	1-0
Tigers shoot 60% or better (FTs)	11-7
Tigers shoot less than 60% (FTs)	0-1
Tigers shoot 70% or better (FTs)	11-6
Tigers shoot less than 70% (FTs)	0-2
Assist-to-Turnover ratio is positive	5-2
Assist-to-Turnover ratio is negative	5-5
Assist-to-Turnover ratio is even	
Tigers have more assists than opponent	9-2
Tigers have less assists than opponent	2-6
Assists are even	
Tigers block more shots than opponent	3-0
Tigers block flore shots than opponent	7-8
Blocks are even	
Tigers have more steals than opponent	2.2
Tigers have less steals than opponent	5-5
Steals are even	3-0
-	
Pacific Amon	g the NCAA (as of 1-27-14)

Pacit	ic Among ti	ne NCAA (as of 1-2/-14)	
Category	Rank	Actual	National Leader	Actual
SCORING OFFENSE	99	75.0	VMI	87.9
Scoring Defense	284	75.2	Two teams	56.1
SCORING MARGIN	214	-0.2	Louisville	21.6
FIELD-GOAL PERCENTAGE	175	44.4	NORTH DAKOTA ST.	51.6
FIELD-GOAL PERCENTAGE DEFENSE	264	45.3	SAN DIEGO ST.	36.2
THREE-POINT FIELD GOALS PER GAME	172	6.2	CREIGHTON	11.2
THREE-POINT FIELD-GOAL PERCENTAGE	108	36.1	CREIGHTON	43.2
THREE PT FG DEFENSE	327	38.6	Оню Sт.	26.2
Free-Throw Percentage	5	77.3	Providence	79.2
REBOUND MARGIN	74	4.2	QUINNIPIAC	12.8
Assists Per Game	186	12.6	CREIGHTON	18.6
Assist Turnover Ratio	188	1.0	CREIGHTON	1.85
BLOCKED SHOTS PER GAME	318	2.1	St. John's (NY)	8.4
STEALS PER GAME	261	5.4	VCU	12.0
TURNOVERS PER GAME	179	12.6	Wisconsin	8.3
Turnover Margin	232	-0.7	VCU	7.4
PERSONAL FOULS PER GAME	336	23.2	Michigan	14.9
Total Blocks	323	39.0	St. John's (NY)	168.0
Total Assists	205	240.0	Mercer	385.0
Total Rebounds	208	683.0	BYU	930.0
Free Throw Attempts	185	449.0	BYU	672.0
Free Throws Made	79	347.0	BYU	463.0
3-PT FIELD GOAL ATTEMPTS	225	327.0	VMI	557.0
TOTAL 3-POINT FGM	187	118.0	CREIGHTON	223.0
Total Steals	267	103.0	VCU	240.0
Fewest Turnovers	144	240.0	PRINCETON	155.0
FEWEST FOULS	303	441.0	PRINCETON	251.0

California after redshirting 2012-13 at Lake Michigan JC. He'll start the 2013-14 season on November 14 at the Fullerton College Tournament. "Eric is a big powerful athletic big who can finish around the basket in traffic," said Verlin. "Look for Eric to be a force on the boards for the Tigers." Ursery is a 6-4 guard from Los Angeles, California. He'll enter Pacific as a freshman in 2014-15 after finishing his career at Crespi High School in Encino, California. As a junior in 2012-13, he averaged 9.6 points, 5.2 rebounds and 1.8 assists per game, while earning Second Team All-Mission League honors. He helped lead the Celts to a record of 23-9 last year, and finished the season in the semi-finals of the CIF State Playoffs. Ursery is ranked by ESPN Recruiting Nation as the 23rd overall rated player and 7th rated shooting guard in California, and the 61st rated shooting guard nationally. "D.J. is a big shooting guard with great range, good ball skills and the athleticism and length to be a good defender," said Verlin. "He comes from a successful high school program at Crespi, and will come to Pacific ready to go." **Warner** is a 6-6 guard/forward from Seattle, Washington. He is currently a senior at Mercer Island High School, where he averaged 16.0 points and 8.1 rebounds as a junior in 2012-13. Warner played AAU ball for the Emerald City Basketball Academy, with future Tiger teammate Jacob Lampkin. He is ranked by ESPN Recruiting Nation as the 6th overall rated player and No. 1 rated shooting guard in Washington, and the 82nd rated shooting guard nationally. Warner has roots in Northern California, as his father Dwayne grew up in Campbell and played at San Jose State in the early 1980's. "Our staff is very excited about Kaleb," said Verlin. "He is a versatile threat and can defend three positions. With his length, athleticism and the ability to shoot the ball, he will give us an advantage on both ends of the floor."

Pacific Amona the West Coast Conference (as of 1-2/-1)	West Coast Conference (as of 1-27-14)
--	---------------------------------------

Category	Overall (Per Game/Pct.)	Conf. (Per Game/Pct.)
Scoring	7th - 75.0	5th - 73.8
Scoring Defense	8th - 75.2	9th - 79.0
Scoring Margin	9th0.2	9th5.2
Free Throw Pct.	1st773 (5th - NCAA)	1st775
Field Goal Pct.	9th444	10th419
Field Goal Pct. Defense	7th453	8th465
3-pt. Field Goal Pct.	9th361	9th348
3-pt. Field Goal Pct. Defense	10th385	10th447
3-pt. Field Goals Per Game	6th - 6.2	2nd - 7.0
Rebounds	4th - 35.9	4th - 36.5
Opponent's Rebounds	3rd - 31.8	6th - 34.4
Rebound Margin	4th - +4.2	4th - +2.1
Blocked Shots	10th - 2.1	10th - 2.3
Assists	9th - 12.5	6th - 12.4
Steals	9th - 5.4	6th - 5.5
Turnover Margin	9th0.7	8th1.0
Assist/Turnover Ratio	9th - +1 0	8th - +1 0

Tigers Among West Coast Conference Leaders (as of 1-27-14

Tigo	ers Among West Coast (Conference Leaders (as o	f 1-27-14)
		Overall	Conference
Scoring	Sama Taku	21st - 12.4 ppg	14th - 13.9 ppg
	Andrew Bock	23rd - 11.9 ppg	21st - 12.4 ppg
	Tony Gill	28th - 11.2ppg	
Rebounding	Tony Gill	17th - 5.8 rpg	10th - 7.0 rpg
	Trevin Harris		19th - 5.0 rpg
Field Goal Pct.	Tony Gill	15th485	
Assists	Andrew Bock		14th - 2.8 apg
FT Pct.	Ross Rivera	3rd889	8th870
	Andrew Bock	5th869	
	Trevin Harris		7th875
Steals	Trevin Harris		14th - 1.1 spg
3FG Pct.	T.J. Wallace	15th396	
	Aaron Short		5th500
Off. Rebounding	Khalil Kelley	9th - 2.3 orpg	
	Tony Gill	15th - 2.0 orpg	7th - 2.5 orpg
	Trevin Harris		12th - 2.1 orpg
Def. Rebounding	Tony Gill		9th - 4.5 drpg
	Sama Taku	13th - 4.1 drpg	



F • 6-6 • Sr.
Kingwood, Texas / Western Wyoming CC

2013-14: Trevin scored a season-high 15 points at Portland on Jan. 2 ... He had 14 points on Nov. 29 against Oregon ... Harris grabbed a career-best nine rebounds at Portland on Jan. 2 ... He has seven double figure scoring games on the year ... Trevin had career-highs with six assists and three steals against Pepperdine on Jan. 25.

2012-13: Trevin appeared in all 35 games for the Tigers last season, making one start ... Harris scored 111 points as a junior, with three double-digit games ... He scored a season-high 16 points in the Tigers' win over Xavier on Nov. 19, hitting all six shots from the field, including four three-pointers.

2011-12: Trevin tied for the team lead with four rebounds at UCSB on Mar. 1, his first time leading the team in boards ... He scored eight points including the game-winning three-pointer at the buzzer against Idaho State on Feb. 18 ... His shot was featured as the No. 2 in ESPN's Top Ten Plays on Saturday ... Harris scored 13 points in his first start against UC Riverside on Jan. 7 and a career-high 18 points at Long Beach State on Jan. 14.

Personal: Trevin was born in Long Beach, Calif., and grew up in Kingwood, Texas ... He was born to Richard and Anne Harris and has four siblings -- Rachael, Spencer, Jordan and Elizabeth ... Harris and his wife Kelsi live in Stockton ... Trevin is a business major in his senior year and hopes to become a pilot upon graduation ... Outside of basketball, Harris considers himself a food critic and enjoys swimming and playing video games.



				Tota	al	3-Poin	iters	Free th	rows		Rebou	nds								
Opponent	Date	gs	min	fg-fga	pct	3fg-fga	pct	ft-fta	pct	off	def	tot	avg	pf	а	t/o	blk	stl	pts	avg
at Nevada	11/08/13	*	26	4-5	.800	2-2	1.000	1-2	.500	1	3	4	4.0	1	1	1	0	0	11	11.0
UC IRVINE	11/12/13	*	26	0-5	.000	0-2	.000	0-0	.000	1	3	4	4.0	1	2	1	0	0	0	5.5
WESTERN ILLINOIS	11/17/13	*	26	1-4	.250	1-4	.250	0-0	.000	0	3	3	3.7	2	4	0	0	0	3	4.7
FRESNO STATE	11/23/13	*	18	1-3	.333	0-2	.000	0-0	.000	0	1	1	3.0	4	1	0	0	0	2	4.0
at Oregon	11/29/13	*	22	5-9	.556	3-7	.429	1-2	.500	1	3	4	3.2	1	3	2	0	0	14	6.0
vs Cal Poly	11/30/13	*	19	2-2	1.000	1-1	1.000	1-2	.500	0	2	2	3.0	3	3	1	0	0	6	6.0
vs North Dakota	12/01/13	*	19	0-1	.000	0-1	.000	2-2	1.000	0	3	3	3.0	3	2	2	1	0	2	5.4
at Utah State	12/07/13	*	23	2-4	.500	0-1	.000	0-0	.000	0	2	2	2.9	0	2	0	0	0	4	5.3
MENLO COLLEGE	12/14/13	*	23	1-3	.333	1-1	1.000	0-0	.000	1	5	6	3.2	0	3	1	0	1	3	5.0
vs PRINCETON	12/20/13	*	21	2-6	.333	0-2	.000	2-2	1.000	3	1	4	3.3	3	0	1	0	0	6	5.1
vs BRADLEY	12/21/13	*	20	2-3	.667	0-1	.000	0-0	.000	1	2	3	3.3	1	1	1	0	0	4	5.0
SAINT MARY'S	12/30/13	*	23	1-2	.500	1-2	.500	0-1	.000	1	2	3	3.3	4	2	0	0	1	3	4.8
at Portland	01/02/14	*	20	5-8	.625	3-6	.500	2-2	1.000	6	3	9	3.7	2	2	0	0	1	15	5.6
at GONZAGA BULLDOGS	01/04/14	*	22	2-5	.400	0-3	.000	4-4	1.000	1	3	4	3.7	4	2	0	0	1	8	5.8
SAN FRANCISCO	01/09/14	*	24	3-5	.600	0-0	.000	4-4	1.000	4	2	6	3.9	3	0	1	2	0	10	6.1
SANTA CLARA	01/11/14	*	22	3-6	.500	1-2	.500	6-7	.857	1	2	3	3.8	2	2	0	0	1	13	6.5
at Saint Mary's (CA)	01/18/14	*	22	2-5	.400	2-4	.500	5-6	.833	2	3	5	3.9	3	0	0	0	1	11	6.8
LOYOLA MARYMOUNT	01/23/14	*	27	2-5	.400	1-4	.250	5-6	.833	1	4	5	3.9	5	2	0	0	1	10	6.9
PEPPERDINE	01/25/14	*	20	1-1	1.000	1-1	1.000	2-2	1.000	1	4	5	4.0	0	6	3	0	3	5	6.8
Totals		19	423	39-82	.476	17-46	.370	35-42	.833	25	51	76	4.0	42	38	14	3	10	130	6.8

Games played: 19 Minutes/game: 22.3 Points/game: 6.8 FG Pct: 47.6 3FG Pct: 37.0 FT Pct: 83.3 Rebounds/game: 4.0 Assists/game: 2.0 Turnovers/game: 0.7 Assist/turnover ratio: 2.7 Steals/game: 0.5 Blocks/game: 0.2

Harris Career Stats

			Total		3-Point	:	F-Throw	s		Rebo	unds								Scori	ng
Season	gp-gs	min/avg	fg-fga	pct	fg-fga	pct	ft-fta	pct	off	def	tot	avg	pf	fo	ast	to	blk	stl	pts	avg
2011-12	29-13	524/18.1	51-131	.389	34-85	.400	10-20	.500	27	48	75	2.6	44	1	35	17	7	9	146	5.0
2012-13	35-1	384/11.0	38-89	.427	22-57	.386	13-19	.684	20	38	58	1.7	32	0	35	20	4	11	111	3.2
2013-14	19-19	423/22.3	39-82	.476	17-46	.370	35-42	.833	25	51	76	4.0	42	1	38	14	3	10	130	6.8
TOTAL	83-33	1331/16.0	128-302	.424	73-188	.388	58-81	.716	72	137	209	2.5	118	2	108	51	14	30	387	4.7




2013-14: T.J. scored 14 points to lead the Tigers against Bradley on Dec. 21 ... He made his first career start against Santa Clara on Jan. 11, scoring two points with four rebounds ... He earned all-tournament honors at the South Point Holiday Hoops Classic ... Wallace scored a career-high 15 points against Utah State on Dec. 7 ... He scored in double figures three times in the last four games, averaging 11.5 points in that stretch ... Wallace was one of the first Tigers off the bench is his career debut at Nevada on Nov. 8 ... He had three points with a pair of assists in the first game of his career.

Modesto Christian High School:

At Modesto Christian HS, T.J. earned First Team Modesto Bee All-District honors in 2012-13. He was selected to the All-Tournament Team at the Modesto Christian Holiday Tournament. He averaged 16.0 points and 8.5 rebounds as a senior in 2012-13.

McNair High School:

T.J. was named the 2011-12 Most Valuable Player of the Tri-City Athletic League after averaging 19.7 points, 14.2 rebounds and 3.7 steals per game for McNair High School in Stockton. He also averaged 3.5 assists and 2.4 blocks per game. Wallace was also a Tri-City Athletic League First Team selection and was named The Record's All-Area Player of the Year in both 2011 and 2012. He scored a career-high 37 points with 16 rebounds against River Valley High School on Dec. 16, 2011. It was one of three 30+ points games for Wallace.



				Total		3-Point	ters	Free th	rows	- 1	Rebou	nds								
)pponent	Date	gs	min	fg-fga	pct	3fg-fga	pct	ft-fta	pct	off	def	tot	avg	pf	а	t/o	blk	stl	pts	avg
t Nevada	11/08/13		15	1-2	.500	1-1	1.000	0-0	.000	0	1	1	1.0	1	2	2	0	0	3	3.0
JC IRVINE	11/12/13		11	1-4	.250	0-1	.000	0-1	.000	0	0	0	0.5	2	0	1	0	0	2	2.5
VESTERN ILLINOIS	11/17/13		19	2-4	.500	1-2	.500	0-0	.000	1	2	3	1.3	3	1	1	0	1	5	3.3
RESNO STATE	11/23/13		16	2-4	.500	2-3	.667	0-0	.000	0	0	0	1.0	2	1	1	0	0	6	4.0
t Oregon	11/29/13		26	4-8	.500	2-5	.400	4-6	.667	0	0	0	8.0	3	0	2	0	1	14	6.0
s Cal Poly	11/30/13		22	2-6	.333	2-4	.500	1-2	.500	0	1	1	8.0	1	1	1	0	0	7	6.2
s North Dakota	12/01/13		17	5-6	.833	0-0	.000	0-0	.000	0	1	1	0.9	2	3	3	0	0	10	6.7
t Utah State	12/07/13		23	4-11	.364	1-4	.250	6-8	.750	2	4	6	1.5	3	4	1	0	2	15	7.8
IENLO COLLEGE	12/14/13		13	1-3	.333	1-1	1.000	0-0	.000	1	0	1	1.4	2	2	3	0	1	3	7.2
s PRINCETON	12/20/13		28	4-8	.500	1-2	.500	1-3	.333	0	0	0	1.3	2	0	1	0	3	10	7.5
s BRADLEY	12/21/13		24	5-8	.625	4-7	.571	0-0	.000	0	1	1	1.3	1	1	4	0	2	14	8.1
SAINT MARY'S	12/30/13		17	2-7	.286	1-3	.333	3-4	.750	0	1	1	1.3	4	0	4	0	1	8	8.1
t Portland	01/02/14		22	1-8	.125	1-7	.143	2-2	1.000	0	4	4	1.5	2	5	2	0	1	5	7.8
t GONZAGA BULLDOGS	01/04/14		20	2-10	.200	2-5	.400	0-0	.000	2	4	6	1.8	1	2	1	0	2	6	7.7
SAN FRANCISCO	01/09/14		15	0-3	.000	0-3	.000	0-0	.000	0	2	2	1.8	3	2	2	0	1	0	7.2
SANTA CLARA	01/11/14	*	13	1-3	.333	0-0	.000	0-0	.000	0	4	4	1.9	3	0	0	0	0	2	6.9
t Saint Mary's (CA)	01/18/14	*	21	0-0	.000	0-0	.000	2-2	1.000	0	2	2	1.9	5	1	3	0	2	2	6.6
OYOLA MARYMOUNT	01/23/14		16	2-6	.333	2-5	.400	2-2	1.000	0	2	2	1.9	1	1	1	0	0	8	6.7
EPPERDINE	01/25/14		8	0-0	.000	0-0	.000	0-0	.000	0	0	0	1.8	1	0	2	1	1	0	6.3
otals		2	346	39-101	.386	21-53	.396	21-30	.700	6	29	35	1.8	42	26	35	1	18	120	6.3

Sames played: 19 linutes/game: 18.2 'oints/game: 6.3 G Pct: 38.6 FG Pct: 39.6 T Pct: 70.0 Rebounds/game: 1.8 Assists/game: 1.4 Turnovers/game: 1.8 Assist/turnover ratio: 0.7 Steals/game: 0.9 Blocks/game: 0.1

SAMA TAKU G-6-2-Sr. Tucson, Ariz. / Santa Rosa JC

2013-14: Sama came off the bench for the first time in his 51 game career, scoring 19 points against Santa Clara on Jan. 11 ... Taku had a season-high 20 points and four assists in the Tigers' home opening win over UC Irvine on Nov. 12 ... He had 19 points and nine rebounds on Nov. 23 against Fresno State ... Sama has scored in double figures 12 times this year, and 24 times in his career.

2012-13: Sama is the Tigers' leading scorer among returners, after scoring 8.1 points per game as a junior ... He was second on the team with 32 steals and 25.2 minutes per game ... Taku scored in double figures 13 times in 2012-13, including a career-high 23 points against Santa Clara on Dec. 15 ... He had 20 points in the Tigers' win at UC Davis on Jan. 5, to account for his second 20+ point game ... Sama also added a career-best eight rebounds against UCD ... Taku averaged 10.2 points per game on Pacific's 2012 France Tour and had a team-best 12 steals. He and Lorenzo McCloud were the only Tigers to start all 35 games.

Santa Rosa JC: Sama came to Pacific from Santa Rosa Junior College, where he was a teammate of current Tiger Lorenzo McCloud. Sama played in 31 games, leading the Bears to a 26-6 record a first Big 8 Conference championship with a 14-1 league mark. He led the team with 18.0 points per game and 107 assists as a sophomore. He also had 29 steals and was the teams top rebounder with 160 total boards. He was the Big 8 Conference's Most Valuable Player,

while also earning First Team All-State honors.



				Total		3-Poin	ters	Free th	rows		Rebour	ıds								
Opponent	Date	gs	min	fg-fga	pct	3fg-fga	pct	ft-fta	pct	off	def	tot	avg	pf	а	t/o	blk	stl	pts	avg
at Nevada	11/08/13	*	36	5-13	.385	0-1	.000	3-3	1.000	0	4	4	4.0	1	1	2	0	0	13	13.0
UC IRVINE	11/12/13	*	26	4-13	.308	0-1	.000	12-13	.923	1	7	8	6.0	4	4	0	0	0	20	16.5
WESTERN ILLINOIS	11/17/13	*	28	5-12	.417	1-2	.500	5-5	1.000	0	6	6	6.0	3	4	1	0	2	16	16.3
FRESNO STATE	11/23/13	*	36	5-11	.455	1-1	1.000	5-8	.625	3	6	9	6.8	3	6	4	0	0	16	16.3
at Oregon	11/29/13	*	28	1-9	.111	0-2	.000	2-2	1.000	0	1	1	5.6	2	1	1	0	0	4	13.8
vs Cal Poly	11/30/13	*	32	3-9	.333	0-3	.000	0-0	.000	2	7	9	6.2	0	3	3	0	0	6	12.5
vs North Dakota	12/01/13	*	31	8-17	.471	0-0	.000	2-2	1.000	2	2	4	5.9	2	1	1	0	1	18	13.3
at Utah State	12/07/13	*	29	4-10	.400	0-1	.000	1-2	.500	0	3	3	5.5	2	2	1	0	0	9	12.8
MENLO COLLEGE	12/14/13	*	22	3-10	.300	0-2	.000	0-1	.000	0	5	5	5.4	3	0	2	0	0	6	12.0
vs PRINCETON	12/20/13	*	25	4-12	.333	1-3	.333	3-4	.750	0	3	3	5.2	1	0	1	0	2	12	12.0
vs BRADLEY	12/21/13	*	23	2-8	.250	1-3	.333	0-1	.000	0	3	3	5.0	2	3	1	0	0	5	11.4
SAINT MARY'S	12/30/13	*	30	7-10	.700	0-2	.000	3-4	.750	0	1	1	4.7	2	1	1	0	1	17	11.8
at Portland	01/02/14	*	32	8-19	.421	1-5	.200	2-3	.667	0	2	2	4.5	4	4	0	1	3	19	12.4
at GONZAGA BULLDOGS	01/04/14	*	24	3-8	.375	1-3	.333	2-3	.667	0	2	2	4.3	3	2	2	0	0	9	12.1
SAN FRANCISCO	01/09/14	*	33	1-9	.111	0-3	.000	4-4	1.000	0	7	7	4.5	4	0	1	0	0	6	11.7
SANTA CLARA	01/11/14		29	7-13	.538	1-3	.333	4-5	.800	0	3	3	4.4	3	4	0	0	1	19	12.2
at Saint Mary's (CA)	01/18/14		26	5-9	.556	0-2	.000	1-1	1.000	0	2	2	4.2	3	1	2	0	0	11	12.1
LOYOLA MARYMOUNT	01/23/14	*	29	5-13	.385	1-5	.200	1-2	.500	1	8	9	4.5	2	3	1	0	0	12	12.1
PEPPERDINE	01/25/14	*	33	7-10	.700	1-1	1.000	3-5	.600	0	4	4	4.5	2	4	1	0	1	18	12.4
Totals		17	552	87-215	.405	9-43	.209	53-68	.779	9	76	85	4.5	46	44	25	1	11	236	12.4

Games played: 19 Minutes/game: 29.1 Points/game: 12.4 FG Pct: 40.5 3FG Pct: 20.9 Rebounds/game: 4.5 Assists/game: 2.3 Turnovers/game: 1.3 Assist/turnover ratio: 1.8 Steals/game: 0.6

Taku Career Stats

			Total		3-Point	:	F-Throw	s		Rebo	ounds								Scori	ing
Season	gp-gs	min/avg	fg-fga	pct	fg-fga	pct	ft-fta	pct	off	def	tot	avg	pf	fo	ast	to	blk	stl	pts	avg
2012-13	35-35	882/25.2	97-255	.380	28-76	.368	62-80	.775	18	104	122	3.5	70	2	66	63	0	32	284	8.1
2013-14	19-17	552/29.1	87-215	.405	9-43	.209	53-68	.779	9	76	85	4.5	46	0	44	25	1	11	236	12.4
TOTAL	54-52	1434/26.6	184-470	.391	37-119	.311	115-148	.777	27	180	207	3.8	116	2	110	88	1	43	520	9.6

SPENCER LLEWELLYN


G • 6-3 • Jr. Sydney, Australia/Sydney Boys HS

2013-14: Spencer scored a season-high three points against Princeton on Dec. 20.

2012-13: Spencer played in eight games as a sophomore, scoring five points ... He scored season-high three points against Holy Names on Nov. 10.

2011-12: Spencer played in 16 games as a redshirt freshman for the Tigers. He averaged 1.9 points and 0.4 rebounds per contest. He scored a career-high seven points against Cal State Northridge on Feb. 11 in a career-best 20 minutes. He scored six points in two other games. Llewellyn hit a pair of three-pointers on two occasions, including the season finale against UCSB.

Personal: Spencer Llewellyn was born in Melbourne, Australia ... He is the son of Patrick and Vanessa Llewellyn and has one brother, Harry, and one sister, Tia ... Spencer is a business major in his third year at Pacific ... His hobbies include tennis, golf and ping pong.



				Teta	. 1	5.0	-	Tex 1	-		No.	•	- 1							
Company of the Compan	Date:		_	lig diga		Merico	2			-	45			1		•	4	ed)	phs	-
WESTERN LLINEXS	11/17/18		4	91		01	.000	80		a	1	1	18	•	Ð	2	•	0		0.4
at Oregon	11/29/18		2	0-1	.000	0-1	.000	0.0	.000	0	0	0	0.5	0	0	0	0	0	0	0.0
es Herfy Dalleda	1201/13		1	60	•	04	D00	140		a	D	•	0.3	a	В	a		0		0.0
MENLO COLLEGE	12/14/13		- 6	0-1	.000	0-1	.000	0-0	.000	0	0	0	0.3	0	1	0	0	0	0	0.0
TO PRODUCETON	12/20/13		7	1-0		0.2	.D00	1-1	1.0	g	P	9	0.2	1	P	q		0	3	0.8
V3 DRADLEY	12/21/13		1	0-1	.000	0-1	.000	0-0	.000	0	0	0	0.2	0	0	1	0	0	0	0.5
Telats		•	21	17	.143	0.6	.D00	1.1	1.0	a	1	1	6.2	1	1	3	-	0	-	0.5

Camesphyet 6 Minusegower 35 Pointsgame 03 FO Pet 643 OFG Pet 648 FT Pet 900 Referentisjoner II.2 Antidesgreer II.2 Turmmensjoner III.3 Antidesgreer III.6

Llewellyn Career Stats

			Total		3-Point	:	F-Thro	ws		Rebo	unds								Scori	ng
Season	gp-gs	min/avg	fg-fga	pct	fg-fga	pct	ft-fta	pct	off	def	tot	avg	pf	fo	ast	to	blk	stl	pts	avg
2011-12	15-0	98/6.5	9-21	.429	6-16	.375	0-0	.000	2	3	5	0.3	7	0	1	2	1	1	24	1.6
2012-13	8-0	30/3.8	2-7	.286	1-4	.250	0-0	.000	0	0	0	0.0	0	0	0	3	0	0	5	0.6
2013-14	6-0	21/3.5	1-7	.143	0-6	.000	1-1	1.000	0	1	1	0.2	1	0	1	3	0	0	3	0.5
TOTAL	29-0	149/5.1	12-35	.343	7-26	.269	1-1	1.000	2	4	6	0.2	8	0	2	8	1	1	32	1.1



				Tota	al	3-Point	ers	Free th	rows		Rebou	nds								
Opponent	Date	gs	min	fg-fga	pct	3fg-fga	pct	ft-fta	pct	off	def	tot	avg	pf	а	t/o	blk	stl	pts	avg
UC IRVINE	11/12/13		10	0-1	.000	0-1	.000	0-0	.000	0	1	1	1.0	1	0	0	0	0	0	0.0
WESTERN ILLINOIS	11/17/13		6	1-1	1.000	0-0	.000	0-0	.000	2	0	2	1.5	3	1	2	0	0	2	1.0
at Oregon	11/29/13		5	0-0	.000	0-0	.000	0-0	.000	0	1	1	1.3	2	0	0	0	0	0	0.7
vs North Dakota	12/01/13		2	0-0	.000	0-0	.000	0-0	.000	0	0	0	1.0	0	0	0	0	0	0	0.5
at Utah State	12/07/13		7	1-1	1.000	0-0	.000	0-0	.000	0	0	0	0.8	0	0	0	0	0	2	0.8
MENLO COLLEGE	12/14/13		8	3-5	.600	0-0	.000	0-2	.000	2	1	3	1.2	3	0	0	0	0	6	1.7
vs PRINCETON	12/20/13		10	0-0	.000	0-0	.000	0-0	.000	0	3	3	1.4	0	1	0	0	0	0	1.4
vs BRADLEY	12/21/13		13	2-2	1.000	0-0	.000	2-2	1.000	4	2	6	2.0	1	0	1	1	1	6	2.0
SAINT MARY'S	12/30/13		4	0-0	.000	0-0	.000	0-0	.000	0	0	0	1.8	0	0	0	0	0	0	1.8
at Portland	01/02/14		2	0-0	.000	0-0	.000	0-0	.000	0	0	0	1.6	0	0	0	0	1	0	1.6
at GONZAGA BULLDOGS	01/04/14		14	0-2	.000	0-0	.000	0-0	.000	0	0	0	1.5	3	0	0	0	0	0	1.5
SAN FRANCISCO	01/09/14		3	0-1	.000	0-0	.000	1-2	.500	0	1	1	1.4	0	0	0	0	0	1	1.4
at Saint Mary's (CA)	01/18/14		1	0-0	.000	0-0	.000	0-0	.000	0	0	0	1.3	0	0	0	0	0	0	1.3
PEPPERDINE	01/25/14		7	0-0	.000	0-0	.000	2-2	1.000	1	2	3	1.4	1	0	1	1	0	2	1.4
Totals		0	92	7-13	.538	0-1	.000	5-8	.625	9	11	20	1.4	14	2	4	2	2	19	1.4

Games played: 14 Minutes/game: 6.6 Points/game: 1.4 FG Pct: 53.8 3FG Pct: 0.0 FT Pct: 62.5 Rebounds/game: 1.4 Assists/game: 0.1 Turnovers/game: 0.3 Assist/turnover ratio: 0.5 Steals/game: 0.1 Blocks/game: 0.1

ANDREV BOCK F·6-2·Jr. Rialto, Calif./Creighton University

2013-14: Andrew had a career-high 23 points against Saint Mary's on Dec. 30 and has 12 double-figure scoring games on the year ... He had career-high seven assists against Bradley on Dec. 21 ... Bock scored six points at Nevada, including the game-winning layup with :05 seconds left ... Andrew hit 41 consecutive free throws earlier in the season, a school record ... Andrew had 18 points at Utah State on Dec. 7 and had his free throws made streak end at 41 ... He averaged 10.3 points per game at the Global Sports Hardwood Challenge and was 19-19 from the free throw line.

2012-13: Andrew played in 22 games for the Tigers as a junior ... He averaged 1.4 points per game, hitting four three-pointers ... Bock scored a season-high seven points at Gonzaga on Dec. 1 ... He hit 11 of 12 free throws on the season.

2011-12: Andrew played in 29 of the Tigers' 30 games, making eight starts ... He averaged 3.4 points per game and was third on the team with 47 assists ... He had four double-digit scoring games on the year, including a career-high 13 points against Cal State Monterey Bay in the season opener.

Personal: Andrew Bock was born in Fontana, Calif. ... His hometown is Rialito, Calif. ... He is the son of Rob and Lisa Bock ... Andrew is in his third year at Pacific as a business major ... In his free time, Andrew likes to play basketball and video games.



				Total	- 1	3-Poin	ters	Free th	rows		Rebou	nds	- 1							
Opponent	Date	gs	min	fg-fga	pct	3fg-fga	pct	ft-fta	pct	off	def	tot	avg	pf	а	t/o	blk	stl	pts	avg
at Nevada	11/08/13	*	25	3-4	.750	0-0	.000	0-2	.000	0	2	2	2.0	4	3	1	0	0	6	6.0
UC IRVINE	11/12/13	*	33	3-8	.375	1-4	.250	6-7	.857	1	1	2	2.0	2	3	1	0	0	13	9.5
WESTERN ILLINOIS	11/17/13	*	28	4-5	.800	3-4	.750	2-2	1.000	1	1	2	2.0	0	3	1	0	0	13	10.7
FRESNO STATE	11/23/13	*	31	3-9	.333	1-4	.250	12-12	1.000	0	2	2	2.0	1	4	2	0	0	19	12.8
at Oregon	11/29/13	*	24	2-5	.400	1-2	.500	4-4	1.000	0	2	2	2.0	0	3	2	0	0	9	12.0
vs Cal Poly	11/30/13	*	27	0-5	.000	0-3	.000	8-8	1.000	1	1	2	2.0	3	1	2	0	1	8	11.3
vs North Dakota	12/01/13	*	29	3-6	.500	1-4	.250	7-7	1.000	0	5	5	2.4	1	3	3	0	0	14	11.7
at Utah State	12/07/13	*	27	6-11	.545	0-0	.000	6-7	.857	0	1	1	2.3	0	3	1	0	1	18	12.5
MENLO COLLEGE	12/14/13	*	29	3-7	.429	0-1	.000	7-8	.875	0	1	1	2.1	1	3	0	0	0	13	12.6
vs PRINCETON	12/20/13	*	18	3-6	.500	0-1	.000	2-2	1.000	0	0	0	1.9	2	0	1	0	1	8	12.1
vs BRADLEY	12/21/13	*	30	1-6	.167	0-2	.000	5-6	.833	0	1	1	1.8	2	7	0	0	1	7	11.6
SAINT MARY'S	12/30/13	*	33	7-13	.538	1-3	.333	8-8	1.000	0	3	3	1.9	4	1	1	0	0	23	12.6
at Portland	01/02/14	*	26	1-8	.125	0-2	.000	0-1	.000	0	1	1	1.8	2	2	1	0	0	2	11.8
at GONZAGA BULLDOGS	01/04/14	*	23	2-4	.500	1-3	.333	5-6	.833	0	1	1	1.8	1	1	2	0	0	10	11.6
SAN FRANCISCO	01/09/14	*	39	5-10	.500	1-3	.333	6-9	.667	1	1	2	1.8	1	4	2	0	1	17	12.0
SANTA CLARA	01/11/14	*	25	5-8	.625	1-3	.333	5-7	.714	0	2	2	1.8	3	1	3	0	0	16	12.3
at Saint Mary's (CA)	01/18/14	*	26	3-6	.500	0-0	.000	5-5	1.000	0	2	2	1.8	5	6	3	0	0	11	12.2
LOYOLA MARYMOUNT	01/23/14	*	25	3-11	.273	2-4	.500	0-0	.000	2	0	2	1.8	4	5	2	0	0	8	11.9
PEPPERDINE	01/25/14	*	30	3-7	.429	1-1	1.000	5-6	.833	0	4	4	1.9	1	2	1	0	1	12	11.9
Totals		19	528	60-139	.432	14-44	.318	93-107	.869	6	31	37	1.9	37	55	29	0	6	227	11.9

Games played: 19 Minutes/game: 27.8 Points/game: 11.9 FG Pct: 43.2 3FG Pct: 31.8 FT Pct: 86.9 Rebounds/game: 1.9 Assists/game: 2.9 Turnovers/game: 1.5 Assist/turnover ratio: 1.9 Steals/game: 0.3

Bock Career Stats

			Total		3-Point		F-Throw	s		Rebo	unds								Scori	ng
Season	gp-gs	min/avg	fg-fga	pct	fg-fga	pct	ft-fta	pct	off	def	tot	avg	pf	fo	ast	to	blk	stl	pts	avg
2011-12	28-8	396/14.1	28-83	.337	6-30	.200	35-47	.745	5	25	30	1.1	31	0	45	36	0	7	97	3.5
2012-13	22-0	186/8.5	8-32	.250	4-15	.267	11-12	.917	2	12	14	0.6	19	0	15	13	0	3	31	1.4
2013-14	19-19	528/27.8	60-139	.432	14-44	.318	93-107	.869	6	31	37	1.9	37	1	55	29	0	6	227	11.9
TOTAL	69-27	1110/16.1	96-254	.378	24-89	.270	139-166	.837	13	68	81	1.2	87	1	115	78	0	16	355	5.1



2013-14: Khalil had a career-high 27 points and grabbed 11 rebounds against Menlo College on Dec. 14 for his second career double-double ... He had 16 points and 12 rebounds against Fresno State on Nov. 23 ... He has four double figures scoring games and three double figure rebounding games on the season.

2012-13: Khalil played in all 35 games last year for the Tigers, starting 34 at center ... He had six double figure scoring games for the Tigers as a junior and one double figure rebounding game ... Kelley scored a season high 12 points on two occasions, in Tiger wins over Saint Mary's (Nov. 23) and Cal State Fullerton (Jan. 26) ... He had a season-high 10 rebounds at Hawai'i on Jan. 17 ... With 3.7 rebounds per game and 58 offensive boards, Khalil led the team in rebounding.

2011-12: Khalil played in all 30 games for the Tigers, making a team-high 28 starts ... He was fifth on the team with 6.8 points per game and was second on the Tigers with 4.8 rebounds per game ... Kelley had six double-figure scoring games on the season and one double-digit rebounding game ... Khalil scored a career-high 15 points on two occasions, including a double-double adding a career-high 13 rebounds on Dec. 6 at Hawai'i.

2010-11: Khalil played in 24 games as a freshman for the Tigers, making three starts ... He scored 34 points, including a season-high nine points against Cal State Stanislaus on Dec. 11 ... He hit all four of his shots against the Warriors in that contest, adding a career-high four rebounds ... Kelley also notched a career-high four rebounds at home against UC Irvine on Feb. 16.

Personal: Khalil Kelley was born in Anaheim, Calif. ... He is the son of Mark Kelley and Deneane Charles and has one brother, Avery Charles, and two sisters, Leilani Charles and Jordan Bell ... Khalil is an exploratory major with aspirations to start his own restaurant chain ... In his free time, Kelley likes to play video games, including Mario Kart and football.



				Tota	al	3-Point	ers	Free th	rows		Reboui	nds								
Opponent	Date	gs	min	fg-fga	pct	3fg-fga	pct	ft-fta	pct	off	def	tot	avg	pf	а	t/o	blk	stl	pts	avg
at Nevada	11/08/13	*	19	3-7	.429	0-0	.000	2-2	1.000	3	3	6	6.0	4	1	3	0	0	8	8.0
UC IRVINE	11/12/13	*	22	4-7	.571	0-0	.000	3-5	.600	3	2	5	5.5	4	2	1	0	0	11	9.5
WESTERN ILLINOIS	11/17/13	*	15	0-0	.000	0-0	.000	0-0	.000	0	3	3	4.7	4	0	0	0	0	0	6.3
FRESNO STATE	11/23/13	*	27	7-9	.778	0-0	.000	2-3	.667	6	6	12	6.5	4	2	5	0	0	16	8.8
at Oregon	11/29/13	*	15	0-1	.000	0-0	.000	0-0	.000	2	1	3	5.8	4	0	2	1	0	0	7.0
vs Cal Poly	11/30/13	*	23	5-6	.833	0-0	.000	2-6	.333	1	2	3	5.3	3	0	0	1	0	12	7.8
vs North Dakota	12/01/13	*	18	0-2	.000	0-0	.000	1-2	.500	0	2	2	4.9	4	1	2	0	1	1	6.9
at Utah State	12/07/13	*	13	1-2	.500	0-0	.000	2-4	.500	0	2	2	4.5	5	0	0	0	0	4	6.5
MENLO COLLEGE	12/14/13	*	24	11-13	.846	0-0	.000	5-8	.625	9	2	11	5.2	3	2	2	0	0	27	8.8
vs PRINCETON	12/20/13	*	26	2-4	.500	0-0	.000	3-4	.750	3	5	8	5.5	1	0	2	0	0	7	8.6
vs BRADLEY	12/21/13	*	18	1-1	1.000	0-0	.000	5-6	.833	3	3	6	5.5	3	0	4	0	0	7	8.5
SAINT MARY'S	12/30/13	*	16	3-5	.600	0-0	.000	2-3	.667	2	1	3	5.3	4	0	1	0	0	8	8.4
at Portland	01/02/14	*	20	2-5	.400	0-0	.000	0-2	.000	1	1	2	5.1	2	2	1	2	1	4	8.1
at GONZAGA BULLDOGS	01/04/14	*	18	0-3	.000	0-0	.000	2-2	1.000	0	2	2	4.9	4	0	1	0	0	2	7.6
SAN FRANCISCO	01/09/14	*	20	0-1	.000	0-0	.000	4-6	.667	1	2	3	4.7	4	0	2	1	0	4	7.4
SANTA CLARA	01/11/14	*	20	1-4	.250	0-0	.000	1-2	.500	3	2	5	4.8	4	0	1	0	0	3	7.1
at Saint Mary's (CA)	01/18/14	*	16	1-3	.333	0-0	.000	0-2	.000	0	3	3	4.6	5	0	2	0	0	2	6.8
LOYOLA MARYMOUNT	01/23/14	*	27	3-5	.600	0-0	.000	2-2	1.000	4	6	10	4.9	5	2	2	3	0	8	6.9
PEPPERDINE	01/25/14	*	14	2-4	.500	0-0	.000	0-0	.000	3	1	4	4.9	4	0	2	0	0	4	6.7
Totals		19	371	46-82	.561	0-0	.000	36-59	.610	44	49	93	4.9	71	12	33	8	2	128	6.7

Games played: 19 Minutes/game: 19.5 Rebounds/game: 4.9 Assists/game: 0.6

Kelley Career Stats

			Total		3-Point		F-Throw	s		Rebo	unds								Scorin	ng
Season	gp-gs	min/avg	fg-fga	pct	fg-fga	pct	ft-fta	pct	off	def	tot	avg	pf	fo	ast	to	blk	stl	pts	avg
2010-11	24-3	128/5.3	10-22	.455	0-0	.000	14-30	.467	6	17	23	1.0	24	0	2	7	5	2	34	1.4
2011-12	29-27	618/21.3	82-163	.503	0-0	.000	37-97	.381	60	80	140	4.8	78	0	7	46	14	9	201	6.9
2012-13	35-34	600/17.1	85-168	.506	0-0	.000	16-71	.225	58	72	130	3.7	93	3	25	31	17	9	186	5.3
2013-14	19-19	371/19.5	46-82	.561	0-0	.000	36-59	.610	44	49	93	4.9	71	3	12	33	8	2	128	6.7
TOTAL	107-83	1717/16 0	223-435	513	0-0	.000	103-257	401	168	218	386	3.6	266	6	46	117	44	22	549	5 1

AARON SHORT F·6-5·Jr. Reno, Nev./Cabrillo College

2013-14: Aaron scored a career-high 10 points against Bradley on Dec. 21 ... He had a career-high seven rebounds against USF on Jan. 9 ... Short came off the bench in his first game of the season as a Tiger at Nevada, in his hometown of Reno ... He scored three points and had two assists ... Short had a career-high three steals against UC Irvine on Nov. 12.

2012-13: Aaron scored two points in his only appearance against Holy Names on Nov. 10 ... He redshirted the season due to a foot injury.

Cabrillo College: Aaron came to Pacific from Cabrillo College, where he was a teammate of former Tiger Markus Duran in 2010-11. Aaron led the Seahawks to a 24-4 record in 2011-12, and a 12-0 mark in Coast Conference play to win the South title. He scored a team-best 15.2 points per game, earning First Team All-State accolades, along with All-Coast Conference First Team honors.



				Tota	al	3-Poin	ters	Free th	rows		Rebou	nds	1							
Opponent	Date	gs	min	fg-fga	pct	3fg-fga	pct	ft-fta	pct	off	def	tot	avg	pf	а	t/o	blk	stl	pts	avg
at Nevada	11/08/13		14	1-2	.500	1-1	1.000	0-0	.000	0	3	3	3.0	2	2	2	0	1	3	3.0
JC IRVINE	11/12/13		19	1-3	.333	0-1	.000	3-4	.750	0	2	2	2.5	4	1	0	0	3	5	4.0
NESTERN ILLINOIS	11/17/13		9	1-5	.200	0-0	.000	0-0	.000	2	1	3	2.7	1	0	0	0	1	2	3.3
FRESNO STATE	11/23/13		19	1-3	.333	1-2	.500	2-2	1.000	1	3	4	3.0	3	2	0	0	0	5	3.8
at Oregon	11/29/13		15	1-1	1.000	0-0	.000	0-0	.000	0	2	2	2.8	2	2	1	0	2	2	3.4
∕s Cal Poly	11/30/13		21	2-4	.500	1-2	.500	2-2	1.000	4	2	6	3.3	4	2	1	0	2	7	4.0
/s North Dakota	12/01/13		20	4-5	.800	0-0	.000	0-1	.000	2	2	4	3.4	1	0	2	0	1	8	4.6
at Utah State	12/07/13		18	0-0	.000	0-0	.000	0-0	.000	0	2	2	3.3	2	0	0	0	0	0	4.0
MENLO COLLEGE	12/14/13		17	1-3	.333	0-0	.000	0-0	.000	1	2	3	3.2	2	0	2	1	0	2	3.8
/s PRINCETON	12/20/13		10	1-2	.500	1-1	1.000	0-0	.000	0	3	3	3.2	1	1	0	0	0	3	3.7
/s BRADLEY	12/21/13		19	3-3	1.000	2-2	1.000	2-2	1.000	1	4	5	3.4	2	1	1	1	2	10	4.3
SAINT MARY'S	12/30/13		16	0-1	.000	0-1	.000	0-0	.000	1	2	3	3.3	2	1	0	0	1	0	3.9
at Portland	01/02/14		19	2-4	.500	1-2	.500	0-0	.000	1	1	2	3.2	4	2	2	0	2	5	4.0
at GONZAGA BULLDOGS	01/04/14		19	2-6	.333	2-3	.667	0-0	.000	2	3	5	3.4	0	2	1	0	0	6	4.1
SAN FRANCISCO	01/09/14		21	2-5	.400	1-2	.500	0-0	.000	1	6	7	3.6	2	1	0	0	0	5	4.2
SANTA CLARA	01/11/14		18	1-1	1.000	1-1	1.000	2-2	1.000	0	4	4	3.6	3	1	1	0	1	5	4.3
at Saint Mary's (CA)	01/18/14		14	2-2	1.000	1-1	1.000	0-0	.000	0	1	1	3.5	5	0	1	0	0	5	4.3
LOYOLA MARYMOUNT	01/23/14		16	1-6	.167	1-4	.250	0-0	.000	0	2	2	3.4	4	2	2	0	0	3	4.2
PEPPERDINE	01/25/14		19	3-5	.600	1-2	.500	0-0	.000	0	3	3	3.4	0	2	1	0	1	7	4.4
Γotals Γοταις Γ		0	323	29-61	.475	14-25	.560	11-13	.846	16	48	64	3.4	44	22	17	2	17	83	4.4

∂ames played: 19 /linutes/game: 17.0 oints/game: 4.4 Rebounds/game: 3.4 Assists/game: 1.2 Turnovers/game: 0.9

Short Career Stats

			Total		3-Point		F-Throw	rs		Rebo	unds								Scori	ng
Season	gp-gs	min/avg	fg-fga	pct	fg-fga	pct	ft-fta	pct	off	def	tot	avg	pf	fo	ast	to	blk	stl	pts	avg
2012-13	1-0	7/7.0	1-1	1.000	0-0	.000	0-0	.000	1	0	1	1.0	0	0	0	1	0	1	2	2.0
2013-14	19-0	323/17.0	29-61	.475	14-25	.560	11-13	.846	16	48	64	3.4	44	1	22	17	2	17	83	4.4
ΓΟΤΑL	20-0	330/16.5	30-62	.484	14-25	.560	11-13	.846	17	48	65	3.3	44	1	22	18	2	18	85	4.3



21 against CSUN at Northridge on Jan. 12. He came off the bench in 26 of his 29 appearances for Pacific.

				Total	- 1	3-Poin	ters	Free th	rows		Rebou	nds	1							
Opponent	Date	gs	min	fg-fga	pct	3fg-fga	pct	ft-fta	pct	off	def	tot	avg	pf	а	t/o	blk	stl	pts	avg
at Nevada	11/08/13		23	5-10	.500	0-1	.000	4-5	.800	1	1	2	2.0	3	1	1	0	0	14	14.0
UC IRVINE	11/12/13		24	8-13	.615	2-3	.667	3-3	1.000	2	6	8	5.0	4	2	0	1	0	21	17.5
WESTERN ILLINOIS	11/17/13		17	1-5	.200	0-0	.000	0-0	.000	0	0	0	3.3	1	2	1	1	2	2	12.3
FRESNO STATE	11/23/13		17	1-4	.250	0-0	.000	6-6	1.000	0	3	3	3.3	3	0	1	0	0	8	11.3
at Oregon	11/29/13		25	3-8	.375	0-2	.000	3-4	.750	1	2	3	3.2	3	1	2	1	0	9	10.8
vs Cal Poly	11/30/13		22	3-7	.429	0-1	.000	5-5	1.000	1	3	4	3.3	4	0	3	0	1	11	10.8
vs North Dakota	12/01/13		21	7-12	.583	3-4	.750	2-2	1.000	2	2	4	3.4	3	0	1	0	0	19	12.0
at Utah State	12/07/13		12	4-6	.667	3-3	1.000	0-0	.000	0	1	1	3.1	4	1	0	0	0	11	11.9
MENLO COLLEGE	12/14/13		22	3-6	.500	1-3	.333	3-3	1.000	1	5	6	3.4	0	2	1	1	4	10	11.7
vs PRINCETON	12/20/13		10	0-3	.000	0-0	.000	0-0	.000	0	1	1	3.2	2	0	1	0	0	0	10.5
vs BRADLEY	12/21/13		12	1-2	.500	1-2	.500	2-3	.667	0	1	1	3.0	3	0	2	0	1	5	10.0
SAINT MARY'S	12/30/13		22	3-8	.375	1-3	.333	3-3	1.000	1	1	2	2.9	1	1	0	0	0	10	10.0
at Portland	01/02/14		24	4-12	.333	2-5	.400	2-2	1.000	2	0	2	2.8	4	0	0	0	2	12	10.2
at GONZAGA BULLDOGS	01/04/14		20	2-9	.222	1-3	.333	0-1	.000	0	0	0	2.6	3	1	1	0	0	5	9.8
SAN FRANCISCO	01/09/14		25	3-9	.333	2-5	.400	6-6	1.000	1	1	2	2.6	3	0	1	0	0	14	10.1
SANTA CLARA	01/11/14	*	21	2-4	.500	0-1	.000	0-0	.000	0	3	3	2.6	1	0	2	0	0	4	9.7
at Saint Mary's (CA)	01/18/14	*	26	3-5	.600	0-0	.000	4-5	.800	2	1	3	2.6	0	0	0	0	0	10	9.7
LOYOLA MARYMOUNT	01/23/14	*	30	5-11	.455	1-2	.500	5-6	.833	3	2	5	2.8	3	1	1	1	1	16	10.1
PEPPERDINE	01/25/14	*	19	3-6	.500	1-3	.333	0-0	.000	0	2	2	2.7	4	0	3	1	0	7	9.9
Totals		4	392	61-140	.436	18-41	.439	48-54	.889	17	35	52	2.7	49	12	21	6	11	188	9.9

Games played: 19 Minutes/game: 20.6 Points/game: 9.9 FG Pct: 43.6 3FG Pct: 43.9 FT Pct: 88.9 Rebounds/game: 2.7 Assists/game: 0.6 Turnovers/game: 1.1 Assist/turnover ratio: 0.6 Steals/game: 0.6 Blocks/game: 0.3


Rivera Career Stats

			Total		3-Point	:	F-Throw	rs		Rebo	ounds								Scori	ing
Season	gp-gs	min/avg	fg-fga	pct	fg-fga	pct	ft-fta	pct	off	def	tot	avg	pf	fo	ast	to	blk	stl	pts	avg
2011-12	29-3	651/22.4	96-193	.497	13-31	.419	122-144	.847	31	80	111	3.8	81	2	12	30	3	15	327	11.3
2012-13	33-7	592/17.9	85-193	.440	11-38	.289	70-95	.737	28	61	89	2.7	62	1	10	32	4	8	251	7.6
2013-14	19-4	392/20.6	61-140	.436	18-41	.439	48-54	.889	17	35	52	2.7	49	0	12	21	6	11	188	9.9
ΓΟΤΑL	81-14	1635/20.2	242-526	.460	42-110	.382	240-293	.819	76	176	252	3.1	192	3	34	83	13	34	766	9.5



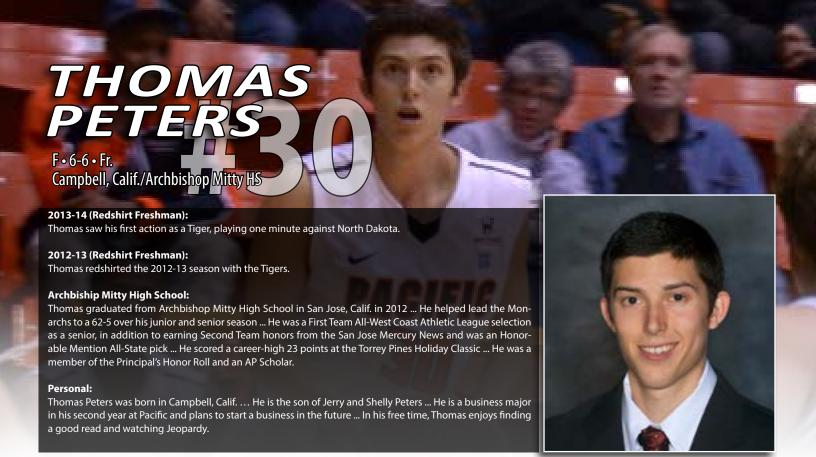
2013-14: David had the best game of his short Pacific career at Gonzaga on Jan. 4, scoring 10 points with a steal ... Taylor had an assist and a steal in just four minutes of action in his career debut at Nevada on Nov. 8 ... He had a career-high three points at Gonzaga on Jan. 4.

Graf-Muenster Gymnasium: Taylor is a 6-3 forward from Eckersdorf, Germany and will enter Pacific as a freshman for 2013-14. He attends Graf-Muenster Gymnasium in Bayreuth, Germany. David averaged 19.2 points, 3.2 assists and 2.2 steals per game for BBC Bayreuth in 2011. He has also played for NBC Neurnberg (Pro A), Brose Baskets Bamberg (Pro B and NBBL). With a strong game in his early teens, David was selected to a Bavarian All-Star Team in 2007 and to Germany's 2010 U16 National Team as the only player selected at age 15. Getting quite a bit of international experience, he played in the 2010 U16 European Championship in Montenegro and the 2011 championship in Prague. He was most recently on the 2012 U18 National Team, the only player selected at age 17. His father is Derrick Taylor, who helped LSU to the NCAA Final Four and was selected in the 1986 NBA Draft by the Indiana Pacers.



				Tota	ı	3-Point	ers	Free th	rows		Rebou	nds								
Opponent	Date	gs	min	fg-fga	pct	3fg-fga	pct	ft-fta	pct	off	def	tot	avg	pf	а	t/o	blk	stl	pts	avg
at Nevada	11/08/13		4	0-1	.000	0-0	.000	0-0	.000	0	0	0	0.0	0	1	0	0	1	0	0.0
UC IRVINE	11/12/13		6	0-1	.000	0-1	.000	0-0	.000	0	0	0	0.0	0	1	0	0	0	0	0.0
WESTERN ILLINOIS	11/17/13		4	0-1	.000	0-1	.000	0-0	.000	0	0	0	0.0	0	0	0	0	0	0	0.0
at Oregon	11/29/13		3	0-1	.000	0-1	.000	0-0	.000	1	0	1	0.3	0	0	1	0	0	0	0.0
vs North Dakota	12/01/13		2	0-0	.000	0-0	.000	0-0	.000	0	0	0	0.2	0	0	1	0	0	0	0.0
MENLO COLLEGE	12/14/13		9	0-1	.000	0-0	.000	0-0	.000	0	1	1	0.3	0	1	0	0	0	0	0.0
vs PRINCETON	12/20/13		11	1-2	.500	0-0	.000	0-0	.000	0	0	0	0.3	1	0	1	0	0	2	0.3
vs BRADLEY	12/21/13		3	0-1	.000	0-1	.000	0-0	.000	0	0	0	0.3	1	0	1	0	0	0	0.3
at GONZAGA BULLDOGS	01/04/14		13	3-5	.600	2-3	.667	2-2	1.000	1	1	2	0.4	1	0	1	0	1	10	1.3
SAN FRANCISCO	01/09/14		4	0-0	.000	0-0	.000	0-0	.000	0	0	0	0.4	0	0	0	0	0	0	1.2
SANTA CLARA	01/11/14		12	3-5	.600	2-3	.667	0-1	.000	0	1	1	0.5	3	0	0	0	2	8	1.8
at Saint Mary's (CA)	01/18/14		10	0-2	.000	0-2	.000	0-1	.000	0	0	0	0.4	0	1	1	0	1	0	1.7
LOYOLA MARYMOUNT	01/23/14		6	1-2	.500	1-2	.500	0-0	.000	0	0	0	0.4	0	1	1	0	0	3	1.8
PEPPERDINE	01/25/14		9	1-3	.333	0-0	.000	0-1	.000	0	0	0	0.4	3	0	2	0	1	2	1.8
Totals		0	96	9-25	.360	5-14	.357	2-5	.400	2	3	5	0.4	9	5	9	0	6	25	1.8

Games played: 14 Minutes/game: 6.9 Points/game: 1.8 FG Pct: 36.0 3FG Pct: 35.7 FT Pct: 40.0 Rebounds/game: 0.4 Assists/game: 0.4 Turnovers/game: 0.6 Assist/turnover ratio: 0.6 Steals/game: 0.4



			Tota	ıl	3-Point	ers	Free th	rows		Rebou	nds								
Opponent	Date g	s min	fg-fga	pct	3fg-fga	pct	ft-fta	pct	off	def	tot	avg	pf	а	t/o	blk	stl	pts	avg
vs North Dakota	12/01/13	1	0-0	.000	0-0	.000	0-0	.000	0	0	0	0.0	0	0	0	0	0	0	0.0
MENLO COLLEGE	12/14/13	1	0-0	.000	0-0	.000	0-0	.000	0	0	0	0.0	0	0	0	0	0	0	0.0
vs PRINCETON	12/20/13	1	0-0	.000	0-0	.000	0-0	.000	0	0	0	0.0	0	0	0	0	0	0	0.0
vs BRADLEY	12/21/13	1	0-0	.000	0-0	.000	0-0	.000	0	0	0	0.0	0	0	0	0	0	0	0.0
Totals	() 4	0-0	.000	0-0	.000	0-0	.000	0	0	0	0.0	0	0	0	0	0	0	0.0

Games played: 4 Minutes/game: 1.0

TONY GILL C•6-8•Sr. Roseville, Calif./Cosumnes River College 2013-14: Tony came off the bench for the first time this year, scoring eight points and grabb

2013-14: Tony came off the bench for the first time this year, scoring eight points and grabbing seven boards against Santa Clara on Jan. 11 ... Gill had seven points and a team-high seven rebounds at Utah State on Dec. 7, adding a career-high three steals for the third time this year ... He averaged 13.0 points per game at the Global Sports Hardwood Challenge, adding a season-high eight rebounds against North Dakota on Dec. 1 ... Gill scored a career-high 22 points at Nevada on Nov. 8 ... He earned West Coast Conference Player of the Week honors on Nov. 11 for his efforts ... His last four field goals gave the Tigers the lead in the game ... Tony had a game-high 19 points against Western Illinois on Nov. 17 ... He has 11 double figure scoring games this season and 21 in his career.

2012-13: Tony was fifth on the team in scoring with 7.2 points per game in his first year at Pacific ... He earned Big West Tournament Most Valuable Player honors, after scoring 46 points in three games to lead the Tigers to the tournament title in Pacific's final year in the league ... He scored a career-high 20 points in the semi-final win over Cal Poly and followed it with 19 points in the Tigers' championship game win over UC Irvine ... Tony was 7-8 from three-point range in the tournament ... Gill had 10 double-digit scoring games on the season, with nine coming in the final 24 games ... He had a team-best .526 field goal percentage, while hitting 22 of 50 from three-point range (.440) ... Playing in all 35 games for the Tigers, Tony made one start.

Cosumnes River College: Tony came to Pacific from Cosumnes River College in Sacramento, Calif. ... He was a first team all-state player in 2011-12 at Cosumnes River College in his second season with the Hawks. He averaged 18.2 points and 9.3 rebounds per game to lead the team as a sophomore, also earning All-Big 8 Conference honors in both seasons.



				Total		3-Poin	ters	Free th	rows		Rebou	nds								
Opponent	Date	gs	min	fg-fga	pct	3fg-fga	pct	ft-fta	pct	off	def	tot	avg	pf	а	t/o	blk	stl	pts	avg
at Nevada	11/08/13	*	29	9-12	.750	4-5	.800	0-0	.000	2	3	5	5.0	3	1	5	0	0	22	22.0
UC IRVINE	11/12/13	*	13	1-3	.333	0-0	.000	2-2	1.000	1	1	2	3.5	5	0	2	0	0	4	13.0
WESTERN ILLINOIS	11/17/13	*	28	7-12	.583	1-3	.333	4-4	1.000	1	3	4	3.7	2	1	2	1	3	19	15.0
FRESNO STATE	11/23/13	*	28	5-12	.417	1-5	.200	1-3	.333	2	5	7	4.5	2	3	1	0	3	12	14.3
at Oregon	11/29/13	*	20	3-7	.429	2-3	.667	0-0	.000	3	2	5	4.6	3	0	4	0	0	8	13.0
vs Cal Poly	11/30/13	*	29	6-10	.600	0-1	.000	2-4	.500	1	1	2	4.2	2	0	0	2	2	14	13.2
vs North Dakota	12/01/13	*	26	5-9	.556	2-4	.500	2-3	.667	2	6	8	4.7	1	2	0	0	1	14	13.3
at Utah State	12/07/13	*	28	3-7	.429	1-2	.500	0-0	.000	2	5	7	5.0	3	1	0	1	3	7	12.5
MENLO COLLEGE	12/14/13	*	18	5-12	.417	0-3	.000	0-0	.000	4	3	7	5.2	4	1	1	0	1	10	12.2
vs PRINCETON	12/20/13	*	23	2-3	.667	0-1	.000	1-2	.500	0	3	3	5.0	1	0	4	1	1	5	11.5
vs BRADLEY	12/21/13	*	19	3-7	.429	1-2	.500	4-5	.800	0	5	5	5.0	4	0	1	0	0	11	11.5
SAINT MARY'S	12/30/13	*	29	1-6	.167	0-2	.000	5-7	.714	3	9	12	5.6	3	1	4	0	0	7	11.1
at Portland	01/02/14	*	30	1-7	.143	0-2	.000	0-0	.000	4	5	9	5.8	1	1	1	1	0	2	10.4
at GONZAGA BULLDOGS	01/04/14	*	17	3-7	.429	1-2	.500	1-2	.500	2	1	3	5.6	4	0	0	0	0	8	10.2
SAN FRANCISCO	01/09/14	*	35	4-13	.308	2-7	.286	5-6	.833	1	6	7	5.7	4	1	2	1	2	15	10.5
SANTA CLARA	01/11/14		24	4-5	.800	0-1	.000	0-0	.000	2	5	7	5.8	5	1	2	0	0	8	10.4
at Saint Mary's (CA)	01/18/14		25	5-9	.556	2-4	.500	4-5	.800	2	4	6	5.8	3	1	1	0	1	16	10.7
LOYOLA MARYMOUNT	01/23/14		21	5-9	.556	1-1	1.000	2-3	.667	5	2	7	5.9	2	2	1	0	0	13	10.8
PEPPERDINE	01/25/14		35	7-13	.538	2-6	.333	1-1	1.000	1	4	5	5.8	2	0	3	1	1	17	11.2
Totals		15	477	79-163	.485	20-54	.370	34-47	.723	38	73	111	5.8	54	16	34	8	18	212	11.2

Games played: 19 Minutes/game: 25.1 Points/game: 11.2 FG Pct: 48.5 3FG Pct: 37.0 FT Pct: 72.3 Rebounds/game: 5.8 Assists/game: 0.8 Turnovers/game: 1.8 Assist/turnover ratio: 0.5 Steals/game: 0.9 Blocks/game: 0.4

Gill Career Stats

			Total		3-Point	:	F-Throw	s		Rebo	ounds								Scori	ing
Season	gp-gs	min/avg	fg-fga	pct	fg-fga	pct	ft-fta	pct	off	def	tot	avg	pf	fo	ast	to	blk	stl	pts	avg
2012-13	35-1	609/17.4	92-175	.526	22-50	.440	47-67	.701	33	83	116	3.3	86	2	26	29	3	15	253	7.2
2013-14	19-15	477/25.1	79-163	.485	20-54	.370	34-47	.723	38	73	111	5.8	54	2	16	34	8	18	212	11.2
TOTAL	54-16	1086/20.1	171-338	.506	42-104	.404	81-114	.711	71	156	227	4.2	140	4	42	63	11	33	465	8.6

TIMITHOMAS C·6-10·Sr. Sheridan, Wyom./Las Positas JC

2013-14: Tim equaled his season high with eight points at Utah State on Dec. 7, adding five rebounds ... He had a season-high eight points and three offensive rebounds against UC Irvine on Nov. 12.

2012-13: Tim played in 20 games for the Tigers, scoring 46 points ... He also grabbed 24 rebounds ... He had two double digit scoring games ... Thomas had his best game as a Tiger against Cal Maritime on Dec. 21, getting career-highs with 11 points and eight rebounds ... He hit 19 of 35 shots for a .543 percentage from the field.

2011-12: Tim redshirted the 2011-12 season at Pacific.

Las Positas College: Thomas came to Pacific from Las Positas College in Livermore, Calif. ... In 2010-11, Tim averaged 9.9 points and 6.1 rebounds per game, scoring in double figures 17 times as a sophomore.



				Tota	al	3-Point	ers	Free th	rows		Rebou	nds								
ponent	Date	gs	min	fg-fga	pct	3fg-fga	pct	ft-fta	pct	off	def	tot	avg	pf	а	t/o	blk	stl	pts	avg
Nevada	11/08/13		9	0-2	.000	0-0	.000	0-0	.000	0	0	0	0.0	0	1	0	0	1	0	0.0
CIRVINE	11/12/13		10	3-4	.750	0-0	.000	2-2	1.000	3	0	3	1.5	3	0	2	0	0	8	4.0
ESTERN ILLINOIS	11/17/13		16	2-3	.667	0-0	.000	0-0	.000	0	2	2	1.7	2	1	1	1	0	4	4.0
RESNO STATE	11/23/13		8	1-3	.333	0-0	.000	0-0	.000	1	0	1	1.5	1	0	0	1	0	2	3.5
Oregon	11/29/13		15	1-5	.200	0-0	.000	0-0	.000	4	2	6	2.4	2	0	1	0	0	2	3.2
Cal Poly	11/30/13		5	0-2	.000	0-0	.000	2-2	1.000	2	1	3	2.5	1	0	0	0	0	2	3.0
North Dakota	12/01/13		13	3-4	.750	0-0	.000	1-4	.250	1	1	2	2.4	1	0	1	0	0	7	3.6
Utah State	12/07/13		20	4-6	.667	0-0	.000	0-0	.000	3	2	5	2.8	2	1	1	0	1	8	4.1
ENLO COLLEGE	12/14/13		8	1-3	.333	0-0	.000	2-2	1.000	0	0	0	2.4	1	0	2	2	0	4	4.1
PRINCETON	12/20/13		10	1-1	1.000	0-0	.000	0-1	.000	0	1	1	2.3	4	0	0	0	0	2	3.9
BRADLEY	12/21/13		17	1-4	.250	0-0	.000	0-1	.000	0	5	5	2.5	2	0	0	2	0	2	3.7
AINT MARY'S	12/30/13		10	2-3	.667	0-0	.000	0-0	.000	1	0	1	2.4	1	1	0	0	0	4	3.8
Portland	01/02/14		5	0-2	.000	0-0	.000	0-2	.000	1	0	1	2.3	1	0	0	0	0	0	3.5
GONZAGA BULLDOGS	01/04/14		10	0-1	.000	0-0	.000	0-0	.000	1	2	3	2.4	4	0	1	0	0	0	3.2
AN FRANCISCO	01/09/14		6	0-1	.000	0-0	.000	0-0	.000	0	1	1	2.3	1	1	0	1	0	0	3.0
ANTA CLARA	01/11/14		16	1-3	.333	0-0	.000	0-0	.000	2	2	4	2.4	1	2	2	1	0	2	2.9
Saint Mary's (CA)	01/18/14		13	2-5	.400	0-0	.000	1-1	1.000	2	2	4	2.5	3	0	3	0	0	5	3.1
)YOLA MARYMOUNT	01/23/14		3	0-0	.000	0-0	.000	0-0	.000	0	0	0	2.3	0	0	0	0	0	0	2.9
EPPERDINE	01/25/14		6	1-1	1.000	0-0	.000	0-0	.000	0	0	0	2.2	2	0	1	0	0	2	2.8
otals		0	200	23-53	.434	0-0	.000	8-15	.533	21	21	42	2.2	32	7	15	8	2	54	2.8

ames played: 19 nutes/game: 10.5 ints/game: 2.8 3 Pct: 43.4 Pct: 53.3 Rebounds/game: 2.2 Assists/game: 0.4 Turnovers/game: 0.8 Assist/turnover ratio: 0.5 Steals/game: 0.1

Thomas Career Stats

			Total		3-Point		F-Throw	rs		Rebo	unds								Scori	ng
Season	gp-gs	min/avg	fg-fga	pct	fg-fga	pct	ft-fta	pct	off	def	tot	avg	pf	fo	ast	to	blk	stl	pts	avg
2012-13	20-0	119/6.0	19-35	.543	0-1	.000	8-12	.667	6	18	24	1.2	18	0	1	7	3	3	46	2.3
2013-14	19-0	200/10.5	23-53	.434	0-0	.000	8-15	.533	21	21	42	2.2	32	0	7	15	8	2	54	2.8
ΓΟΤΑL	39-0	319/8.2	42-88	.477	0-1	.000	16-27	.593	27	39	66	1.7	50	0	8	22	11	5	100	2.6

SEASON & CAREER HIGHS

C-	ASON	CAREER CAREER	(Division I Only)
	ASUN	CAREER	(DIVISION I UNLY)
#1 - Trevin Harris (SR)	4.5	1 D. 1 - 1/4/2/44)	I DCII (4 (4 4 (4 2)
Points	15	at Portland (1/2/14) 18	at LBSU (1/14/12)
Rebounds	9	at Portland (1/2/14) 9	at Portland (1/2/14)
Assists	6	vs. Pepperdine (1/25/14) 6	vs. Pepperdine (1/25/14)
#2 - T.J. Wallace (FR)			
Points	15	at Utah State (12/7/13)	
Rebounds	6	2x - last at Gonzaga (1/4/14)	
Assists	5	at Portland (1/2/14)	
#3 - Sama Taku (SR)			
Points	20	vs. UC Irvine (11/12/13) 23	vs. Santa Clara (12/15/12)
Rebounds	9	3x vs. LMU (1/23/14) 9	3x vs. LMU (1/23/14)
Assists	6	vs. Fresno State (11/23/13) 6	vs. Fresno State (11/23/13)
#5 - Spencer Llewellyn	(JR)		
Points	3	vs. Princeton (12/20/13) 11	vs. Cal State Fullerton (2/23/12)
Rebounds	1	vs. W. Illinois (11/17/13) 2	UC Irvine (2/4/12)
Assists	1	vs. Menlo College (12/14/13) 1	2x - last vs. Menlo College (12/14/13)
#11 - Gabriel Aguirre (JR)		
Points	6	2x - vs. Bradley (12/21/13)	
Rebounds	6	vs. Bradley (12/21/13)	
Assists	1	2x - vs. Princeton (12/20/13)	
#12 - Andrew Bock (SR)		2x v3.11iiitetoii (12/20/13)	
Points	23	vs. Saint Mary's (12/30/13) 23	vs. Saint Mary's (12/30/13)
Rebounds	23 5	vs. North Dakota (12/1/13) 5	vs. North Dakota (12/1/13)
Assists #12 Whali Kallaw (CD)		vs. Bradley (12/21/13) 7	vs. Bradley (12/21/13)
#13 - Khalil Kelley (SR)	27	Manda Callana (42/44/42)	Manda Callana (42 /4 4/42)
Points	27	vs. Menlo College (12/14/13) 27	vs. Menlo College (12/14/13)
Rebounds	12	vs. Fresno State (11/23/13) 13	at Hawai'i (12/6/11)
Assists	2	4x - at Portland (1/2/14) 2	12x - last at Portland (1/2/14)
#15 - Aaron Short (JR)			
Points	10	vs. Bradley (12/21/13) 10	vs. Bradley (12/21/13)
Rebounds	7	vs. San Francisco (1/9/14) 7	vs. San Francisco (1/9/14)
Assists	2	8x - vs. Pepp. (1/25/14) 2	8x - vs. Pepp. (1/25/14)
#20 - Ross Rivera (SR)			
Points	21	vs. UC Irvine (11/12/13) 26	vs. CSUN (2/11/12)
Rebounds	8	vs. UC Irvine (11/12/13) 9	2x - last vs. Cal Poly (1/26/12)
Assists	2	3x - vs. Menlo College (12/14/13) 2	6x - last vs. Menlo College (12/14/13)
#24 - David Taylor (FR)			
Points	10	at Gonzaga (1/4/14)	
Rebounds	2	at Gonzaga (1/4/14)	
Assists	1	3x - vs. Menlo College (12/14/13)	
#30 - Thomas Peters (FR)			
Points			
Rebounds			
Assists			
#33 - Tony Gill (JR)			
Points	22	vs. Nevada (11/8/13) 22	vs. Nevada (11/8/13)
Rebounds	12	vs. Saint Mary's (12/30/13) 12	vs. Saint Mary's (12/30/13)
Assists	3	vs. Fresno State (11/23/13) 3	vs. Fresno State (11/23/13)
#42 - Tim Thomas (JR)		73. 1163HV 3tate (11/23/13) 3	v3. 1103110 3tate (11/23/13)
Points	0	7v - at IItah Ctato (17/7/12) 11	vs Cal Maritime (12/21/12)
	8	2x - at Utah State (12/7/13) 11	vs. Cal Maritime (12/21/12)
Rebounds	6	at Oregon (11/29/13) 8	vs. Cal Maritime (12/21/12)
Assists	1_	4x - at Utah State (12/7/13) 1	4x - last at Utah State (12/7/13)

2013-14 Pacific Men's Basketball Pacific Combined Team Statistics (as of Jan 25, 2014) All games

RECORD:	OVERALL	HOME	AWAY	NEUTRAL
ALL GAMES	11-8	6-3	2-4	3-1
CONFERENCE	2-6	2-3	0-3	0-0
NON-CONFERENCE	9-2	4-0	2-1	3-1

					Total		3-Poir	nt	F-Thro	W		Rebou	ınds									
##	Player	gp-gs	min	avg	fg-fga	fg%	3fg-fga	3fg%	ft-fta	ft%	off	def	tot	avg	pf	dq	а	to	blk	stl	pts	avg
03	TAKU, Sama	19-17	552	29.1	87-215	.405	9-43	.209	53-68	.779	9	76	85	4.5	46	0	44	25	1	11	236	12.4
12	BOCK, Andrew	19-19	528	27.8	60-139	.432	14-44	.318	93-107	.869	6	31	37	1.9	37	1	55	29	0	6	227	11.9
33	GILL, Tony	19-15	477	25.1	79-163	.485	20-54	.370	34-47	.723	38	73	111	5.8	54	2	16	34	8	18	212	11.2
20	RIVERA, Ross	19-4	392	20.6	61-140	.436	18-41	.439	48-54	.889	17	35	52	2.7	49	0	12	21	6	11	188	9.9
01	HARRIS, Trevin	19-19	423	22.3	39-82	.476	17-46	.370	35-42	.833	25	51	76	4.0	42	1	38	14	3	10	130	6.8
13	KELLEY, Khalil	19-19	371	19.5	46-82	.561	0-0	.000	36-59	.610	44	49	93	4.9	71	3	12	33	8	2	128	6.7
02	WALLACE, T.J.	19-2	346	18.2	39-101	.386	21-53	.396	21-30	.700	6	29	35	1.8	42	1	26	35	1	18	120	6.3
15	SHORT, Aaron	19-0	323	17.0	29-61	.475	14-25	.560	11-13	.846	16	48	64	3.4	44	1	22	17	2	17	83	4.4
42	THOMAS, Tim	19-0	200	10.5	23-53	.434	0-0	.000	8-15	.533	21	21	42	2.2	32	0	7	15	8	2	54	2.8
24	TAYLOR, David	14-0	96	6.9	9-25	.360	5-14	.357	2-5	.400	2	3	5	0.4	9	0	5	9	0	6	25	1.8
11	AGUIRRE, Gabriel	14-0	92	6.6	7-13	.538	0-1	.000	5-8	.625	9	11	20	1.4	14	0	2	4	2	2	19	1.4
05	LLEWELLYN, Spencer	6-0	21	3.5	1-7	.143	0-6	.000	1-1	1.000	0	1	1	0.2	1	0	1	3	0	0	3	0.5
30	PETERS, Thomas	4-0	4	1.0	0-0	.000	0-0	.000	0-0	.000	0	0	0	0.0	0	0	0	0	0	0	0	0.0
	Team										35	27	62					1				
	Total	19	3825		480-1081	.444	118-327	.361	347-449	.773	228	455	683	35.9	441	9	240	240	39	103	1425	75.0
	Opponents	19	3825		452-998	.453	146-378	.386	379-532	.712	172	432	604	31.8	400	9	261	226	76	121	1429	75.2

TEAM STATISTICS	PAC	OPP
SCORING	1425	1429
Points per game	75.0	75.2
Scoring margin	-0.2	-
FIELD GOALS-ATT	480-1081	452-998
Field goal pct	.444	.453
3 POINT FG-ATT	118-327	146-378
3-point FG pct	.361	.386
3-pt FG made per game	6.2	7.7
FREE THROWS-ATT	347-449	379-532
Free throw pct	.773	.712
F-Throws made per game	18.3	19.9
REBOUNDS	683	604
Rebounds per game	35.9	31.8
Rebounding margin	+4.2	-
ASSISTS	240	261
Assists per game	12.6	13.7
TURNOVERS	240	226
Turnovers per game	12.6	11.9
Turnover margin	-0.7	-
Assist/turnover ratio	1.0	1.2
STEALS	103	121
Steals per game	5.4	6.4
BLOCKS	39	76
Blocks per game	2.1	4.0
ATTENDANCE	21544	43542
Home games-Avg/Game	9-2394	6-5286
Neutral site-Avg/Game	-	4-2957

Score by Periods	1st	2nd	OT	Totals
Pacific	683	733	9	1425
Opponents	659	752	18	1429

	Date	Opponent		Score	Att.
	11/08/13	at Nevada	W	80-78	5936
	11/12/13	UC IRVINE	W	84-79	1862
	11/17/13	WESTERN ILLINOIS	W	66-52	1771
	11/23/13	FRESNO STATE	W	86-77	3204
	11/29/13	at Oregon	L	62-85	5719
	11/30/13	vs Cal Poly	W	73-71	5937
	12/01/13	vs North Dakota	W	93-76	5580
	12/07/13	at Utah State	W	78-68	9558
	12/14/13	MENLO COLLEGE	W	84-73	1837
	12/20/13	vs PRINCETON	L	58-83	0
	12/21/13	vs BRADLEY	W	71-55	312
*	12/30/13	SAINT MARY'S	L	80-88	4015
*	01/02/14	at Portland	L	64-72	1173
*	01/04/14	at GONZAGA BULLDOGS	L	64-86	6000
*	01/09/14	SAN FRANCISCO	Lot	72-81	2202
*	01/11/14	SANTA CLARA	W	80-68	1816
*	01/18/14	at Saint Mary's (CA)	L	73-79	3327
*	01/23/14	LOYOLA MARYMOUNT	L	81-92	1924
*	01/25/14	PEPPERDINE	W	76-66	2913

^{* -} Conference game

2013-14 Pacific Men's Basketball Pacific Combined Team Statistics (as of Jan 25, 2014) Conference games

RECORD:	OVERALL	HOME	AWAY	NEUTRAL
ALL GAMES	2-6	2-3	0-3	0-0
CONFERENCE	2-6	2-3	0-3	0-0
NON-CONFERENCE	0-0	0-0	0-0	0-0

					Total		3-Poi	nt	F-Thro	w		Rebou	ınds									
##	Player	gp-gs	min	avg	fg-fga	fg%	3fg-fga	3fg%	ft-fta	ft%	off	def	tot	avg	pf	dq	а	to	blk	stl	pts	avg
03	TAKU, Sama	8-6	236	29.5	43-91	.473	5-24	.208	20-27	.741	1	29	30	3.8	23	0	19	8	1	6	111	13.9
12	BOCK, Andrew	8-8	227	28.4	29-67	.433	7-19	.368	34-42	.810	3	14	17	2.1	21	1	22	15	0	2	99	12.4
33	GILL, Tony	8-4	216	27.0	30-69	.435	8-25	.320	18-24	.750	20	36	56	7.0	24	1	7	14	3	4	86	10.8
20	RIVERA, Ross	8-4	187	23.4	25-64	.391	8-22	.364	20-23	.870	9	10	19	2.4	19	0	3	8	2	3	78	9.8
01	HARRIS, Trevin	8-8	180	22.5	19-37	.514	9-22	.409	28-32	.875	17	23	40	5.0	23	1	16	4	2	9	75	9.4
15	SHORT, Aaron	8-0	142	17.8	13-30	.433	8-16	.500	2-2	1.000	5	22	27	3.4	20	1	11	8	0	5	36	4.5
13	KELLEY, Khalil	8-8	151	18.9	12-30	.400	0-0	.000	11-19	.579	14	18	32	4.0	32	2	4	12	6	1	35	4.4
02	WALLACE, T.J.	8-2	132	16.5	8-37	.216	6-23	.261	9-10	.900	2	19	21	2.6	20	1	11	15	1	8	31	3.9
24	TAYLOR, David	6-0	54	9.0	8-17	.471	5-10	.500	2-5	.400	1	2	3	0.5	7	0	2	5	0	5	23	3.8
42	THOMAS, Tim	8-0	69	8.6	6-16	.375	0-0	.000	1-3	.333	7	7	14	1.8	13	0	4	7	2	0	13	1.6
11	AGUIRRE, Gabriel	6-0	31	5.2	0-3	.000	0-0	.000	3-4	.750	1	3	4	0.7	4	0	0	1	1	1	3	0.5
	Team										16	13	29									
	Total	8	1625		193-461	.419	56-161	.348	148-191	.775	96	196	292	36.5	206	7	99	97	18	44	590	73.8
	Opponents	8	1625		194-417	.465	63-141	.447	181-256	.707	77	198	275	34.4	170	3	111	89	38	46	632	79.0

TEAM STATISTICS	PAC	OPP
SCORING	590	632
Points per game	73.8	79.0
Scoring margin	-5.2	-
FIELD GOALS-ATT	193-461	194-417
Field goal pct	.419	.465
3 POINT FG-ATT	56-161	63-141
3-point FG pct	.348	.447
3-pt FG made per game	7.0	7.9
FREE THROWS-ATT	148-191	181-256
Free throw pct	.775	.707
F-Throws made per game	18.5	22.6
REBOUNDS	292	275
Rebounds per game	36.5	34.4
Rebounding margin	+2.1	-
ASSISTS	99	111
Assists per game	12.4	13.9
TURNOVERS	97	89
Turnovers per game	12.1	11.1
Turnover margin	-1.0	-
Assist/turnover ratio	1.0	1.2
STEALS	44	46
Steals per game	5.5	5.8
BLOCKS	18	38
Blocks per game	2.3	4.8
ATTENDANČE	12870	10500
Home games-Avg/Game	5-2574	3-3500
Neutral site-Avg/Game	-	0-0

Score by Periods	1st	2nd	ОТ	Totals
Pacific	269	312	9	590
Opponents	286	328	18	632

	Date	Opponent		Score	Att.
*	12/30/13	SAINT MARY'S	L	80-88	4015
*	01/02/14	at Portland	L	64-72	1173
*	01/04/14	at GONZAGA BULLDOGS	L	64-86	6000
*	01/09/14	SAN FRANCISCO	Lot	72-81	2202
*	01/11/14	SANTA CLARA	W	80-68	1816
*	01/18/14	at Saint Mary's (CA)	L	73-79	3327
*	01/23/14	LOYOLA MARYMOUNT	L	81-92	1924
*	01/25/14	PEPPERDINE	W	76-66	2913

^{* -} Conference game

PACIFIC BASKETBALL • 2013-14 TEAM GAME HIGHS/LOWS

Pacific Team Highs

POINTS	93		vs North Dakota (12/01/13)
	86		FRESNO STATE (11/23/13)
	84		MENLO COLLEGE (12/14/13)
	84		UC IRVINE (11/12/13)
FIELD GOALS MADE	35		vs North Dakota (12/01/13)
FIELD GOAL ATTEMPTS	73		at Portland (01/02/14)
FIELD GOAL PERCENTAGE		(35-62)	vs North Dakota (12/01/13)
3 PT FIELD GOALS MADE	10		LOYOLA MARYMOUNT (01/23/14)
	10		at GONZAGA BULLDOGS (01/04/14)
3 PT FG ATTEMPTS	29		at Portland (01/02/14)
3 PT FG PERCENTAGE	.727	(8-11)	at Nevada (11/08/13)
FREE THROWS MADE	31		UC IRVINE (11/12/13)
FREE THROW ATTEMPTS	37		SAN FRANCISCO (01/09/14)
	37		UC IRVINE (11/12/13)
FREE THROW PERCENTAGE	1.000	(11-11)	WESTERN ILLINOIS (11/17/13)
REBOUNDS	46		MENLO COLLEGE (12/14/13)
ASSISTS	19		LOYOLA MARYMOUNT (01/23/14)
	19		FRESNO STATE (11/23/13)
STEALS	11		at Portland (01/02/14)
BLOCKED SHOTS	5		SAN FRANCISCO (01/09/14)
TURNOVERS	20		PEPPERDINE (01/25/14)
FOULS	32		at Saint Mary's (CA) (01/18/14)

Pacific Team Lows

POINTS	58		vs PRINCETON (12/20/13)
	62		at Oregon (11/29/13)
	64		at Portland (01/02/14)
	64		at GONZAGA BULLDOGS (01/04/14)
FIELD GOALS MADE	18		SAN FRANCISCO (01/09/14)
FIELD GOAL ATTEMPTS	46		vs BRADLEY (12/21/13)
	46		at Saint Mary's (CA) (01/18/14)
FIELD GOAL PERCENTAGE	.316	(18-57)	SAN FRANCISCO (01/09/14)
3 PT FIELD GOALS MADE	3	,	UC IRVINE (11/12/13)
	3		MENLO COLLEGE (12/14/13)
	3		vs PRINCETON (12/20/13)
3 PT FG ATTEMPTS	11		at Nevada (11/08/13)
	11		at Utah State (12/07/13)
3 PT FG PERCENTAGE	.214	(3-14)	UC IRVINE (11/12/13)
FREE THROWS MADE	8		at Portland (01/02/14)
FREE THROW ATTEMPTS	11		WESTERN ILLINOIS (11/17/13)
FREE THROW PERCENTAGE	.571	(8-14)	at Portland (01/02/14)
REBOUNDS	29		at Saint Mary's (CA) (01/18/14)
ASSISTS	2		vs PRINCETON (12/20/13)
STEALS	2		LOYOLA MARYMOUNT (01/23/14)
BLOCKED SHOTS	0		at Nevada (11/08/13)
	0		SAINT MARY'S (12/30/13)
	0		at GONZAGA BULLDOGS (01/04/14)
	0		at Saint Mary's (CA) (01/18/14)
TURNOVERS	4		at Utah State (12/07/13)
FOULS	18		vs North Dakota (12/01/13)

Opponent Team Highs

POINTS	92		LOYOLA MARYMOUNT (01/23/14)
	88		SAINT MARY'S (12/30/13)
	86		at GONZAGA BULLDOGS (01/04/14)
FIELD GOALS MADE	28		at Oregon (11/29/13)
FIELD GOAL ATTEMPTS	63		SAN FRANCISCO (01/09/14)
	63		vs North Dakota (12/01/13)
FIELD GOAL PERCENTAGE	.692	(27-39)	at GONZAGA BULLDOGS (01/04/14)
3 PT FIELD GOALS MADE	18		vs PRINCETON (12/20/13)
3 PT FG ATTEMPTS	39		vs PRINCETON (12/20/13)
3 PT FG PERCENTAGE	.769	(10-13)	at GONZAGA BULLDOGS (01/04/14)
FREE THROWS MADE	31		LOYOLA MARYMOUNT (01/23/14)
	31		at Saint Mary's (CA) (01/18/14)
FREE THROW ATTEMPTS	43		at Saint Mary's (CA) (01/18/14)
FREE THROW PERCENTAGE	.857	(24-28)	
REBOUNDS	52		at Portland (01/02/14)
ASSISTS	22		vs PRINCETON (12/20/13)
STEALS	11		vs North Dakota (12/01/13)
	11		at Nevada (11/08/13)
BLOCKED SHOTS	11		LOYOLA MARYMOUNT (01/23/14)
TURNOVERS	17		PEPPERDINE (01/25/14)
	17		vs North Dakota (12/01/13)
	17		WESTERN ILLINOIS (11/17/13)
FOULS	36		UC IRVINE (11/12/13)

Opponent Team Lows

POINTS	52		WESTERN ILLINOIS (11/17/13)
	55		vs BRADLEY (12/21/13)
	66		PEPPERDINE (01/25/14)
FIELD GOALS MADE	16		WESTERN ILLINOIS (11/17/13)
	16		vs BRADLEY (12/21/13)
FIELD GOAL ATTEMPTS	39		at GONZAGA BULLDOGS (01/04/14)
	39		at Saint Mary's (CA) (01/18/14)
FIELD GOAL PERCENTAGE	.314	(16-51)	
3 PT FIELD GOALS MADE	3		at Portland (01/02/14)
3 PT FG ATTEMPTS	11		at Portland (01/02/14)
3 PT FG PERCENTAGE	.222	(6-27)	vs North Dakota (12/01/13)
FREE THROWS MADE	11		vs PRINCETON (12/20/13)
FREE THROW ATTEMPTS	15		MENLO COLLEGE (12/14/13)
	15		vs PRINCETON (12/20/13)
FREE THROW PERCENTAGE	.533	(16-30)	vs Cal Poly (11/30/13)
REBOUNDS	25		at Saint Mary's (CA) (01/18/14)
ASSISTS	8		vs BRADLEY (12/21/13)
STEALS	2		at Utah State (12/07/13)
	2		at Saint Mary's (CA) (01/18/14)
BLOCKED SHOTS	2		MENLO COLLEGE (12/14/13)
	2		vs PRINCETON (12/20/13)
	2		vs BRADLEY (12/21/13)
	2		SAINT MARY'S (12/30/13)
	2		at Saint Mary's (CA) (01/18/14)
	2		PEPPERDINE (01/25/14)
TURNOVERS	6		LOYOLA MARYMOUNT (01/23/14)
FOULS	12		at Portland (01/02/14)

PACIFIC BASKETBALL • 2013-14 INDIVIDUAL GAME HIGHS

Pacific Individual Game Highs

Points	27		KELLEY, Khalil vs Menlo College (12/14/13)
	23		BOCK, Andrew vs Saint Mary's (12/30/13)
	22		GILL, Tony at Nevada (11/08/13)
Field Goals Made	11		KELLEY, Khalil vs Menlo College (12/14/13)
Field Goal Att.	19		TAKU, Sama at Portland (01/02/14)
FG Pct (min 5 made)	.846	(11-13)	KELLEY, Khalil vs Menlo College (12/14/13)
3-Point FG Made	4		WALLACE, T.J. vs BRADLEY (12/21/13)
	4		GILL, Tony at Nevada (11/08/13)
3-Point FG Att.	7		GILL, Tony vs San Francisco (01/09/14)
	7		WALLACE, T.J. at Portland (01/02/14)
	7		WALLACE, T.J. vs BRADLEY (12/21/13)
	7		HARRIS, Trevin at Oregon (11/29/13)
3-Pt FG Pct (min 4 made)	.800	(4-5)	GILL, Tony at Nevada (11/08/13)
Free Throws Made	12		BOCK, Andrew vs Fresno State (11/23/13)
	12		TAKU, Sama vs UC Irvine (11/12/13)
Free Throw Att.	13		TAKU, Sama vs UC Irvine (11/12/13)
FT Pct (min 6 made)	1.000	(12-12)	BOCK, Andrew vs Fresno State (11/23/13)
	1.000	(8-8)	BOCK, Andrew vs Saint Mary's (12/30/13)
	1.000	(8-8)	BOCK, Andrew vs Cal Poly (11/30/13)
	1.000	(7-7)	BOCK, Andrew vs North Dakota (12/01/13)
	1.000	(6-6)	RIVERA, Ross vs San Francisco (01/09/14)
	1.000	(6-6)	RIVERA, Ross vs Fresno State (11/23/13)
Rebounds	12		GILL, Tony vs Saint Mary's (12/30/13)
	12		KELLEY, Khalil vs Fresno State (11/23/13)
Assists	7		BOCK, Andrew vs BRADLEY (12/21/13)
Steals	4		RIVERA, Ross vs Menlo College (12/14/13)
Blocked Shots	3		KELLEY, Khalil vs Loyola Marymount (01/23/14)
Turnovers	5		KELLEY, Khalil vs Fresno State (11/23/13)
	5		GILL, Tony at Nevada (11/08/13)

Opponent Individual Game Highs

Points	26		HOLT, Stephen at Saint Mary's (CA) (01/18/14)
	25		PAYNE, Evan vs Loyola Marymount (01/23/14)
	25		JOHNSON, Tyler vs Fresno State (11/23/13)
Field Goals Made	10		Smith, John vs Menlo College (12/14/13)
Field Goal Att.	18		Moser, Mike at Oregon (11/29/13)
FG Pct (min 5 made)	1.000	(5-5)	STOCKTON, David at GONZAGA BULLDOGS (01/04/14)
	1.000	(5-5)	Dotson, Damyean at Oregon (11/29/13)
3-Point FG Made	5		CARTER, Kerry at Saint Mary's (CA) (01/18/14)
3-Point FG Att.	9		Bray, T.J. vs PRINCETON (12/20/13)
3-Pt FG Pct (min 4 made)	.800	(4-5)	BARHAM, Drew at GONZAGA BULLDOGS (01/04/14)
	.800	(4-5)	Swopshire, Jordan vs BRADLEY (12/21/13)
Free Throws Made	16		HOLT, Stephen at Saint Mary's (CA) (01/18/14)
Free Throw Att.	19		HOLT, Stephen at Saint Mary's (CA) (01/18/14)
FT Pct (min 6 made)	1.000	(9-9)	IRELAND, Anthony vs Loyola Marymount (01/23/14)
	1.000	(7-7)	HARRIS, Marvelle vs Fresno State (11/23/13)
	1.000	(6-6)	LEVIN, Gabe vs Loyola Marymount (01/23/14)
	1.000	(6-6)	ROQUEMORE, Evan vs Santa Clara (01/11/14)
	1.000	(6-6)	HOLMES, Avry vs San Francisco (01/09/14)
Rebounds	13		VAN DER MARS, Thomas at Portland (01/02/14)
Assists	13		Loyd, Johnathan at Oregon (11/29/13)
Steals	5		IRELAND, Anthony vs Loyola Marymount (01/23/14)
	5		WALKER III, James vs Saint Mary's (12/30/13)
Blocked Shots	5		MORNAR, Marin vs Loyola Marymount (01/23/14)
	5		LEVIN, Gabe vs Loyola Marymount (01/23/14)
Turnovers	5		PANGOS, Kevin at GONZAGA BULLDOGS (01/04/14)
	5		Barrett, Will vs PRINCETON (12/20/13)
	5		Bowman, Keith vs Menlo College (12/14/13)
	5		Webb, Jamal vs North Dakota (12/01/13)
	5		Eversley, Chris vs Cal Poly (11/30/13)

TIGER RECORDS WITH VARIOUS STARTING LINEUPS (Guard-Guard-Forward-Forward-Center)

Bock - Wallace - Harris - Rivera - Kelley1-1 SCU 1, SMC 2 Bock - Taku - Harris - Gill - Kelley9-6 UN, UCI, WIU, FSU, UO, CP, UND, USU, MC, PU, BU, SMC 1, UP 1, GU 1, USF 1 **Bock - Taku - Harris - Rivera - Kelley** LMU 1, Pepp. 1 1-1

PACIFIC BASKETBALL • 2013-14 GAME-BY-GAME PLAYER STATISTICS (points-rebounds-assists starters in bold)

	Harris	Wallace	Taku	Llewellyn	Aguirre	Bock	Kelley	Short	Rivera	Taylor	Peters	Ğİl	Thomas	
at Nevada UC Irvine Western Illinois Fresno State at Oregon	11-4-1 0-4-2 3-3-4 2-1-1 14-4-3	3-1-2 2-0-0 5-3-1 6-0-1 14-0-0	13-4-1 20-8-4 16-6-4 16-9-6 4-1-1	dnp dnp 0-1-0 dnp 0-0-0	dnp 0-1-0 2-2-1 dnp 0-1-0	6-2-3 13-2-3 13-2-3 19-2-4 9-2-1	8-6-1 11-5-2 0-3-0 16-12-2 0-3-0	3-3-2 5-2-1 2-3-0 5-4-2 2-2-2	14-2-1 21-8-2 2-0-2 8-3-0 9-3-1	0-0-1 0-0-1 0-0-0 dnp 0-1-0	dnp dnp dnp dnp dnp dnp	22-5-1 4-2-0 19-4-1 12-7-3 8-5-0	0-0-1 8-3-0 4-2-1 2-1-0 2-6-0	
vs. Cal Poly vs. North Dakota at Utah State Menlo College vs. Princeton	6-2-3 2-3-2 4-2-2 3-6-3 6-4-0	7-1-1 10-1-3 15-6-4 3-1-2 10-0-0	6-9-3 18-4-1 9-3-2 6-5-0 12-3-0	dnp 0-0-0 dnp 0-0-1 3-0-0	dnp 0-0-0 2-0-0 6-3-0 0-3-1	8-2-1 14-5-3 18-1-3 13-1-3 8-0-0	12-3-0 1-2-1 4-2-0 27-11-2 7-8-0	7-6-2 8-4-0 0-2-0 2-3-0 3-3-1	11-4-0 19-4-0 11-1-1 10-6-2 0-1-0	dnp 0-0-0 dnp 0-1-1 2-0-0	dnp 0-0-0 dnp 0-0-0 0-0-0	14-2-0 14-8-2 7-7-1 10-7-1 5-3-0	2-3-0 7-2-0 8-5-1 4-0-0 2-1-0	
vs. Bradley Saint Mary's at Portland at Gonzaga San Francisco	4-3-1 3-3-2 15-9-2 8-4-2 10-6-0	14-1-1 8-1-0 5-4-5 6-6-2 0-2-2	5-3-3 17-1-1 19-2-4 9-2-2 6-7-0	0-0-0 dnp dnp dnp dnp	6-6-0 0-0-0 0-0-0 0-0-0 1-1-0	7-1-7 23-3-1 2-1-2 10-1-1 17-2-4	7-6-0 8-3-0 4-2-2 2-2-0 4-3-0	10-5-1 0-3-1 5-2-2 6-5-2 5-7-1	5-1-0 10-2-1 12-2-0 5-0-1 14-2-0	0-0-0 dnp dnp 10-2-0 0-0-0	0-0-0 dnp dnp dnp dnp	11-5-0 7-12-1 2-9-1 8-3-0 15-7-1	2-5-0 4-1-1 0-1-0 0-3-0 0-1-1	
Santa Clara at Saint Mary's Loyola Marymount Pepperdine at BYU	13-3-2 11-5-0 10-5-2 5-5-6	2-4-0 2-2-1 8-2-1 0-0-0	19-3-4 11-2-1 12-9-3 18-4-4	dnp dnp dnp dnp dnp	dnp 0-0-0 dnp 2-3-0	16-2-1 11-2-6 8-2-5 12-4-2	3-5-0 2-3-0 8-10-2 4-4-0	5-4-1 5-1-0 3-2-2 7-3-2	4-3-0 10-3-0 16-5-1 7-2-0	8-1-0 0-0-1 3-0-1 2-0-0	dnp dnp dnp dnp	8-7-1 16-6-1 13-7-2 17-5-0	2-4-2 5-4-0 0-0-0 2-0-0	

at San Diego at Pepperdine at Loyola Marymount BYU San Diego

at Santa Clara at San Francisco Gonzaga Portland WCC Tournament

PACIFIC BASKETBALL • 2013-14 GAME-BY-GAME TEAM TOTALS **PACIFIC TOTALS**

			TOTAL		T. 10	DOW-		PACIF	IC TOTA	4 <i>L</i> S		FROUNDS									
Opponent	FG	FGA	TOTAL PCT	F		EE-POINT PCT	FT	FTA	PCT	0	F	EBOUNDS DF TR	PF	AT	то	ВК	ST	1ST	2ND	ОТ	тот
at Nevada UC Irvine Western Illinois Fresno State at Oregon vs. Cal Poly vs. North Dakota at Utah State Menlo College vs. Princeton vs. Bradley Saint Mary's at Portland at Gonzaga San Francisco Santa Clara at Saint Mary's Loyola Marymount Pepperdine at BYU at San Diego at Pepperdine at Loyola Marymount BYU San Diego at Santa Clara at Saint Clara at Sar Diego at Santa Clara at San Diego at Santa Clara at San Diego at Santa Clara at San Francisco Gonzaga	31 254 266 223 355 237 221 264 219 128 223 228	58 62 53 551 62 587 50 455 73 657 546 688 50	.534 .403 .453 .448 .364 .561 .500 .478 .329 .317 .316 .538 .397 .560		175 175 175 175 175 175 175 175	.214 .412 .353 .348 .267 .462 .250 .250 .250 .276 .400 .261 .429	10 311 28 14 23 17 15 17 13 20 24 8 8 16 30 30 18 217 13	14 37 311 344 181 221 224 126 30 140 224 228 17	.714 8.24 1.000 8.24 7.78 .742 .742 .7108 .684 .708 .800 .811 .750 .786 .810 .765	1 1 1 1 1 1 1 1 1 1 1 1 1 1 1 1 1 1 1 1	4847307080371388	32 32 32 32 33 34 41 31 22 43 34 34 24 24 34 34 24 24 34 34 24 34 34 34 24 34 34 34 34 34 34 34 34 34 3	19 301 23 22 21 19 19 19 225 222 28 25 26 20	14 115 119 80 112 115 115 110 110 110 114	17 8 18 14 18 11 16 4 14 12 17 10 11 11 11 16 11 20	013123114404051044	33933647777741445529	37 434 437 336 336 435 337 440 335 338 322 338	43 41 22 59 26 37 48 41 40 28 36 41 39 27 47 35 49 38	9	80 84 66 62 73 73 84 58 84 58 64 72 73 80 73 80
Portland WCC Tournament							0		ENT TO	TALC											
	FC.	FGA	TOTAL PCT	F/	THR	EE-POINT PCT			ENT TO PCT	IALS 0	, R	EBOUNDS DF TR	PF	AT	TO	Dν	ST	1CT	2ND	ОТ	TOT
at Nevada	FG 24		414	F0			FT 24	FTA 28							TO 12	BK 3	11	1ST 42			TOT
ÜC İrvine Western Illinois Fresno State at Oregon vs. Cal Poly vs. North Dakota at Utah State Menlo College vs. Princeton vs. Bradley Saint Mary's at Portland at Gonzaga San Francisco Santa Clara at Saint Mary's Loyola Marymount Pepperdine at BYU at San Diego at Pepperdine at Loyola Marymount BYU San Diego at Santa Clara at Saint Clara at Saint Gonzaga Portland WCC Tournament	24 24 24 25 22 27 27 27 27 27 27 27 27 27 24 27 24	58 48 43 560 52 63 55 53 51 52 55 53 54 39 57 57	.500 .370 .446 .560 .442 .413 .491 .514 .519 .692 .352 .474 .421	1; 1, 1,	38 21 39 22 50 27 18 18 18 18 18 18 19 10 11 13 14 15 16 17 17 18 18 18 18 18 18 18 18 18 18	.381 .381 .409 .222 .278 .438 .462 .333 .500 .273 .564 .471	244 255 166 199 21 166 188 199 192 21 21 22 31 31 14	280 421 230 224 115 233 229 327 243 19	.857 .762 .762 .760 .533 .818 .792 .800 .733 .654 .637 .754 .754 .759 .721 .838 .737	1 1 1 1 1	664295610640069	197 313 229 221 227 231 227 231 227 231 227 227 220 232 242 230 332 337 228 338 200 225 237 239 235 247 239 235 247 257 257 257 257 257 257 257 257 257 25	16 36 15 26 26 21 17 17 24 15 25 19 25 21 28 8 18 22	14 115 194 115 122 886 155 170 123 110	12 14 17 10 9 10 17 12 14 11 8 13 13 13 13 16 17	34355435222228463212	10711264873575289	429 233 226 229 248 229 245 346 30 229 332 338	360 429 556 438 339 338 433 346 28 433 433 462 8	18	78 79 59 77 77 77 78 78 78 78 78 78 78 78 78 78

Game 1 - Pacific 80, Nevada 78: Senior Andrew Bock scored on a layup with :05 seconds left, as the Pacific men's basketball team picked up an 80-78 win at Nevada in the season opener on Friday, Nov. 8. The Tigers open up the season 1-0 with a win in first year Head Coach Ron Verlin's first game. The Wolf Pack switched it up with a 12-4 run to take a 26-22 lead with 7:20 remaining. Nevada led 42-37 at the break. The Wolf Pack stretched the lead to its largest at 55-47 at the 13:36 mark, but the Tigers immediately evened it up with an 8-0 stretch started by four straight from senior Ross Rivera. The team's traded the lead rout imes and had four ties as the game was tied for the seventh time at 61-61. Nevada again took a five point lead, but three-pointers from senior Trevin Harris and Gill gave Pacific a 67-66 advantage with 5:14 to play. A 7-0 Nevada run put the Tigers in a tough situation, as Pacific then trailed 73-67 with just 3:38 to play. The game of runs continued though, as the Tigers then scored seven straight on baskets by Rivera and senior khall Kelley and another run-ending three-pointer from Gill to lead 74-73 with 2:11 remaining. Deonte Burton hit a jumper in the lane to give Nevada the lead back and a layup by Gill and a pair of free throws too the Tiger lead to 78-75 with just :44 left. A three-pointer by Marqueze Coleman evened it for the final time at 78-78 before Bock's gamé-winner. Bock held the ball for the final :19 second possession, hitting the layup with 105 left. A three-pointer by Burton was just off the mark for Nevada. Gill scored 1.2 of his career-high 22 points in the second half. Rivera had 14 points, Taku added 13 and Harris had 11 points.

Pacific 80. Nevada 78 * 11/8/13 * at Reno. Nevada (Lawlor Events Center)

Pacific 80, Nevada /8 * 11/	8/13 *	at kend	o, Nevac	ıa (L	awior	Events	Cente	r)
VISITORS: Pacific 1-0								
OI HARKIS, TTEVIN T 13 KELLEY, Khalil f 33 GILL, Tony. f 50 TAKU, Sama. g 12 BOCK, Andrew. g 02 WALLACE, T.J. 15 SHORT, Aaron. 20 RIVERA, Ross. 24 TAYLOR, David. 42 THOMAS, Tim.	3-7 9-12 5-13 3-4 1-2 1-2 5-10 0-1 0-2	FG-FGA	FT-FTA	OF D 1 3 2 0 0 0 0 1	OUNDS DE TOT 3 4 3 6 3 5 4 4 2 2 1 1 3 3 1 2 0 0 0 0 2 5	PF TP 1 11 4 8 3 22 1 13 4 6 1 3 2 3 3 14 0 0 0 0		BLK S MIN 0 0 26 0 0 19 0 0 29 0 0 36 0 0 25 0 1 14 0 0 23 0 1 9
TOTAL FG% 1st Half: 13-27 3-Pt. FG% 1st Half: 5-7 F Throw % 1st Half: 6-8	48.1%	2nd Ha 2nd Ha 2nd Ha	alf: 18- alf: 3- alf: 4-	10 2 -31 5 -4 7 -6 6	22 32 58.1% 75.0% 56.7%	Game: Game: Game:	53.4% 72.7% 71.4%	REBS 2,1
HOME TEAM: Nevada 0-1								
## Player Name 13 HUFF, Cole f 21 FALL, Ali f 02 EVANS, Jerry, Jr g 23 PEREZ, Michael g 24 BURTON, Deonte g 01 COLEMAN, Marqueze 15 FENNER, D. J 33 STEVENS, Ronnie 34 STIVKINS, Lucas 4 BELL, Richard TEAM TOTALS	74-5X	FG-FGA 1-3 0-0 0-3 3-7 1-7 1-2 0-0 0-0 0-0 0-0	FT-FTA 3-4 0-0 5-5 0-0 12-13 3-4 0-0 1-2 0-0 0-0 24-28	OF D 1 1 6 1 0 0 0 1 0 0 2 12 1	9 31	16 78	10 12	3 11 200
TOTAL FG% 1st Half: 15-31 3-Pt. FG% 1st Half: 2-10 F Throw % 1st Half: 10-13	20.0% 76.9%	2nd Ha 2nd Ha 2nd Ha	alf: 4- alf: 14-	-12 3 -12 3	33.3% 33.3% 33.3%	Game: Game:	27.3% 85.7%	REBS 3
Officials: Ruben Ramos, Gle Attendance: 5936 Score by Periods Pacific. Nevada.	en Maybe	erry, De	eldre Ca d Tota - 80	arr al				

Game 2 - Pacific 84, UC Irvine 79: The Pacific men's basketball team defeated UC Irvine 84-79 on Tuesday, Movember 12 in the Alex G. Spanos Center. With the win, the Tigers improved to 2-0 on the season. The Anteaters dropped to 0-2. The Anteaters had a 9-0 start to the game, as the Tigers missed their first seven shots from the field, Pacific then outscored UCI 6-3 Petore another 6-0 stretch by the Anteaters made it 18-6 with 12:32 to play in the half. Senior Ross Rivera then keyed an 18-1 run with nine points to give Pacific a 24-19 lead with 8:59 to play. River a finished the first half with 71 points. A jumper by Alex Young cut the Tiger lead to 34-32 with 4:52 left, but five straight free throws from Pacific made it 39-32 with 3:09 tent. UCI got a three-pointer from Chris McNealy with 1:35 seconds left to make it 43-39 at the break. The first half lasted 55 minutes, with 33 fouls and 35 free throws. A dunk by Mamadou Ndiaye and a free throw by Neison evened in up at 73-73 to set up a final five minutes that saw the Tigers pull if out. Kelley scored on a follow to give the Tigers a 76-73 lead and after a strong defensive possession, Kelley just missed on a three-pointer with 133 seconds left and Taku hit one of two free throws, but gets his own miss on the second and went back to the line. Taku hit, a pair of foul shots on the next trip to make it 87-973 with 13 seconds left. A layup by Luke Nelson made it 79-75 and faku hit one fere throw (3-1). The Tigers then fouled Young, who made one of two. Same rebounded the miss and hit another pair to make it 87-973 with 12 remaining. Rivera rebounded a missed three pointer missed by Nelson and hit a pair of the throws to seal the Tiger win. Young hit a three-pointer at the buzzer for the final score.

Pacific 84, UC Irvine 79 * 11/12/13 * at Stockton, Calif. (Alex G. Spanos Center)

VISITORS: UC Irvine 0-2						
03 Davis II, will f 34 Ndiaye, Mamadou c 01 Young, Alex g 02 Souza, Travis g 05 McNealy, Chris g 06 McNealy, Chris g 00 Martin, Jaron 10 Nelson, Luke 12 Dimakopoulos, Ioannis 24 Dunning, Dominique. 25 Ryan, John 22 Wright, Aaron 33 Best, Mike 35 Mala, Ege TOtals TOTAL FG% 1st Half: 11-21 3-Pt. FG% 1st Half: 12-21 5-Pt. FG% 1st Half: 15-22	FG-FGA FG 4-8 0 4-5 0 6-9 2 1-3 1 4-11 2 0-1 0 0-0 0 1-1 0 0-1 0 1-1 0 0-1 0 24-48 6 52.4% 2 33.3% 2 24-48 6 68.2% 2	nd Half: 13- nd Half: 4- nd Half: 10-	0 3 3 6 3 5 5 5 2 1 1 1 1 0 0 0 2 2 1 0 3 3 2 2 7 48 1 3 % 12 8 5 5 6 %	4 12 5 9 4 17 2 5 4 15 0 0 0 2 11 0 2 3 2 2 3 5 3 4 0 1 0 36 79 3 Game: 5 Game: 5	1 2 1 4 2 2 3 0 0 1 0 0 1 1 1 2 2 0 0 0 1 1 4 1 4 1 4 5 5 0 .0 % 33 .3 % 62 .5 %	0 0 25 0 0 34 0 0 2 0 1 18 0 0 6 0 1 13 0 0 10 0 0 12 0 0 6 4 3 200 DEADB REBS 8
HOME TEAM: Pacific 2-0	TOT-FG 3		REBOUNDS			
01 HARRIS, Trevin f 3 GILL, Tony. f 13 KELLEY, Khalil c 03 TAKU, Sama g 12 BOCK, Andrew. g 12 BOCK, Andrew. g 12 BOCK, Andrew. g 15 HORT, Aaron. 20 RIVERA, Ross. 24 TAYLOR, David. 42 THOMAS, Tim. TEAM.	FG-FGA FG 0-5 0 1-3 0 4-7 0 4-13 0 3-8 1 1-4 0 0-1 0 1-3 0 8-13 2 0-1 3 3-4 0	FGA FT-FTA -2 0-0 -0 2-2 -0 3-5 -1 12-13 -4 6-7 -1 0-1 -1 0-0 -1 3-4 -3 3-3 -1 0-0 -0 2-2	OF DE TOT 1 3 4 1 1 2 5 1 7 8 1 1 2 0 0 0 1 0 1 1 0 2 2 6 8 0 0 0 3 0 3 2 2 4	1 0 5 4 4 11 4 20 2 13 2 2 1 0 4 5 4 21 0 3 8	2 1 0 2 2 1 4 0 3 1 0 0 1 0 2 0 1 0 2 0	0 0 22 0 0 26 0 0 33 0 0 11 0 0 10 0 3 19 1 0 24 0 0 6 0 0 10
Totals	25-62 3 45.5% 2 25.0% 2 84.6% 2	-14 31-37 ind Half: 10- ind Half: 1- ind Half: 20-	14 25 39 -29 34.5% -6 16.7% -24 83.3%	Game: Game:	15 8 40.3% 21.4% 83.8%	1 3 200 DEADB REBS 2
Officials: Horace Shields, Attendance: 1862 Score by Periods UC Irvine Pacific.	1st	2nd Tota				

Game 3 - Pacific 66, Western Illinois 52: The Pacific men's basketball team defeated Western Illinois 66-52 on Sunday, November 16 at the Alex G. Spanos Center. With the victory, the Tigers improved to 3-0, while the Leathernecks dropped to 0-3 on year. The 3-0 start for the Tigers is the first since the 2009-10 opened 3-0. The Tigers held WTU scoreless for the first 3:50 of the game, faking an early 11-0 lead, Arre a three-pointer from WTU's Garret Covington, Pacific stretched the lead to 23-3 thanks to another 12-0 run. Pacific hit its first nine shots from the field. Seniors Sama laku (9 points) and Tony Gill (6 points) sparked the Tigers in the runs. The Leathernecks used a 10-3 stretch to cut the lead to 26-13 with 8:35 to play in the half. An 11-4 run capped by a Bock three-pointer made it 37-17 with 5:23 to go and Pacific led 44-23 at the break. Taku scored three points and Gill scored four as Pacific opened the second half with a 7-2 start to take its largest lead of the game (51-25) with 16:49 to play in the game. A 9-2 run sparked by four points from Covington cut the Tiger lead to 18 (57-39) with 9:39 to play. After senior Andrew Bock hit a jumper to give the Tigers a 61-39 lead with 8:20 to play, Pacific went without a point for over four minutes. The Leathernecks went on a 7-0 run to cut the lead back to 15 (61-46), the closest they had been since early in the first half. A three-pointer from Gill took it back to 66-48, but WTU scored the final four points for the 14 point final margin. Gill left the Tigers with 19 points, while Taku added 16 and Bock had 13. The Tigers shot 58.1% in the first half (18-31), but just 27.3% in the final 20 minutes (6-22). The Leathernecks outscored the Tigers 29-22 in the second half.

Pacific 66, Western Illinois 52 * 11/17/13 * at Stockton, Calif. (Alex G. Spanos Center)

VISITORS: Western Illinois		3-PT		-	BOUNDS							
## Player Name 33 Link, Adam f	FG-FGA	FG-FGA	FT-FTA	OF	DE TO	T PF	TP			BLK 0		
33 Link, Adam. f 34 Conde, Mohamed. f 01 Sandifer, Jabari. g 31 Covington, Garret. g 32 Stensgaard, Tate. g 10 Foster, Jordan 12 Hawthorne, Jason 24 Roberts-Burnett, R. 30 Miklusak, Mike 52 Ochereobia, Michael.	0-2	0-1	0-0	Ó	0 0	ō	-0	ō	Ó	ŏ	ō	3
01 Sandifer, Jabari g	0-1	0-0	0-0	0	1 1	1	0	3	2	0	0	19
31 Covington, Garret g	4-10	3-7	5-6	1	3 4	1	16	1	2	Ŏ	1	32
10 Foster Jordan	1-2	0-1	2-2	Ţ	1 1	5	2	1	3	Ŭ	1	17
12 Hawthorne, Jason	1-2	0-0	0-0	ŏ	3 3	ō	2	ō	õ	ŏ	ō	18
24 Roberts-Burnett, R	0-6	0-1	2-2	Ō	1 1	Ž	2	4	2	i	Ō	20
30 Miklusak, Mike	2-5	1-4	0-0	0	0 0	1	5	0	1	0	0	11
52 Ochereobia, Michael. TEAM	3-5	0-0	2-4	2	1 3	3	8	0	3	2	1	30
Totale	16-43	4-16	16-21	2	21 20	15	52	11	17	3	6	200
TOTAL FG% 1st Half: 8-21 3-Pt. FG% 1st Half: 4-11 F Throw % 1st Half: 3-4	38.1%	2nd H	alf: 8	-22	36.48	Gar	me:	37.	2%	DE	ADB	
3-Pt. FG% 1st Half: 4-11	36.4%	2nd H	alf: 0	-5_	0.08	Gar	me:	25.	.0%	RI	EBS	
F Throw % 1st Half: 3-4	/5.0%	2na H	all: 13	-1/	/6.5%	Gai	me:	/6.	. Z 8		Z 	
HOME TEAM: Pacific 3-0		2										
## Player Name 01 HARRIS, Trevin. f 33 GILL, Tony. f 13 KELLEY, Khalil. c 0 TARU, Sama g 12 BOCK, Andrew g 0 WALLAGE, T.J. 14 GOLTER, Gobriel 15 HORT. Agron Selection 15 HORT. Agron Selection 20 RIVERA Ross 24 TAYLOR, David. 42 THOMAS, Tim. TEAM.	TOT-FG	3-PT	rm_rms	RE	BOUNDS	m DE	шъ		ШΟ	שום		MTM
01 HARRIS, Trevin f	1-4	1-4	0-0	0	3 3	2	3	4	10	0	ő	26
33 GILL, Tony f	7-12	1-3	4-4	i	3 4	2	19	1	2	i	3	28
13 KELLEY, Khalil c	0-0	0-0	0-0	0	3 3	4	0	0	0	Ŏ	0	15
12 BOCK Androw	5-12 4-5	1-2	2-2	1	1 2	3	19	4 3	1	V	2	28
02 WALLACE, T.J	2-4	1-2	0-0	ī	2 3	3	-5	ĭ	î	ŏ	ĭ	19
05 LLEWELLYN, Spencer	0-1	0-1	0-0	Ō	1 1	ō	ō	ō	2	ō	ō	4
11 AGUIRRE, Gabriel	1-1	0-0	0-0	2	0 2	3	2	1	2	0	0	6
15 SHORT, Aaron	1-5	0-0	0-0	2	1 3	1	2	0	1	1	1	17
24 TAYLOR, David	0-1	0-1	0-0	ŏ	0 0	ō	ō	ō	ō	ō	ō	4
42 THOMAS, Tim	2-3	0-0	0-0	Ō	2 2	2	4	1	ō	i	ō	16
TEAM Totals				1	1				.1	_		
Totals	24-53	7-17	11-11	_ 8 - 2 2	22 30	21	66	17	12	3	שחג פחג	200
3-Pt. FG% 1st Half: 16-31	60.0%	2nd H	alf: 0	-7	14.39	Gai	me:	41	2%	RI	EBS	
TOTAL FG% 1st Half: 18-31 3-Pt. FG% 1st Half: 6-10 F Throw % 1st Half: 2-2	100 %	2nd H	alf: 9	-ġ	100 %	Gar	me:	100) §	- (0	
Officials: Deldre Carr, Kur												
Attendance: 1771												
Score by Periods Western Illinois	:	lst 2n	d Tot									
Western Illinois		23 2	9 - !	52 66								
racinc		2.		UU								

Fresno State vs Pacific * 11/23/13 * at Stockton, Calif. (Alex G. Spanos Center) | Tresho State vs Pacing | Triangle | Triangle | Triangle | Triangle | Triangle | Triangle | Triangle | Triangle | Triangle | Triangle | Triangle | Triangle | Triangle | Triangle | Triangle | Triangle | Triangle | Triangle | Triangle | Triangle | Triangle | Triangle | Triangle | Triangle | Triangle | Triangle | Triangle | Triangle | Triangle | Triangle | Triangle | Triangle | Triangle | Triangle | Triangle | Triangle | Triangle | Triangle | Triangle | Triangle | Triangle | Triangle | Triangle | Triangle | Triangle | Triangle | Triangle | Triangle | Triangle | Triangle | Triangle | Triangle | Triangle | Triangle | Triangle | Triangle | Triangle | Triangle | Triangle | Triangle | Triangle | Triangle | Triangle | Triangle | Triangle | Triangle | Triangle | Triangle | Triangle | Triangle | Triangle | Triangle | Triangle | Triangle | Triangle | Triangle | Triangle | Triangle | Triangle | Triangle | Triangle | Triangle | Triangle | Triangle | Triangle | Triangle | Triangle | Triangle | Triangle | Triangle | Triangle | Triangle | Triangle | Triangle | Triangle | Triangle | Triangle | Triangle | Triangle | Triangle | Triangle | Triangle | Triangle | Triangle | Triangle | Triangle | Triangle | Triangle | Triangle | Triangle | Triangle | Triangle | Triangle | Triangle | Triangle | Triangle | Triangle | Triangle | Triangle | Triangle | Triangle | Triangle | Triangle | Triangle | Triangle | Triangle | Triangle | Triangle | Triangle | Triangle | Triangle | Triangle | Triangle | Triangle | Triangle | Triangle | Triangle | Triangle | Triangle | Triangle | Triangle | Triangle | Triangle | Triangle | Triangle | Triangle | Triangle | Triangle | Triangle | Triangle | Triangle | Triangle | Triangle | Triangle | Triangle | Triangle | Triangle | Triangle | Triangle | Triangle | Triangle | Triangle | Triangle | Triangle | Triangle | Triangle | Triangle | Triangle | Triangle | Triangle | Triangle | Triangle | Triangle | Triangle | Triangle | Triangle | Triangle | Triangle | Triangle | Triangle | Triangle | Triangle | Triangle | Triang TP A TO BLK S
6 2 0 3 2
7 1 1 1 1 1
25 3 0 1 0
17 3 3 0 0
19 1 3 0 1
0 2 2 0 0
0 0 0 0 0 0
3 3 1 0 1 MIN 29 24 36 30 36 18 19 HOME TEAM: Pacific 4-0 TP A TO BLK S MIN 2 1 0 0 0 18 12 3 1 0 3 28 16 2 5 0 0 27 16 6 4 0 0 36 19 4 2 0 0 0 31 6 1 1 0 0 16 5 2 0 0 0 0 19 8 0 1 0 0 17 2 0 0 1 0 8
 UZ WALLACE, T.J.
 2-4
 2-3
 0-0
 0
 0
 2
 6
 1
 1
 0
 0

 15 SHORT, Aaron
 1-3
 1-2
 2-2
 1
 3
 4
 3
 5
 2
 0
 0
 0

 20 RTORAS, Tim
 1-3
 0-0
 0-0
 1
 1
 1
 2
 0
 0
 1
 1
 2
 0
 0
 1
 0
 0
 1
 0
 0
 1
 0
 0
 1
 0
 0
 0
 1
 0
 0
 0
 0
 1
 0
 0
 0
 0
 1
 0
 0
 0
 0
 0
 0
 0
 0
 0
 0
 0
 0
 0
 0
 0
 0
 0
 0
 0
 0
 0
 0
 0
 0
 0
 0
 0
 0
 0
 0
 0
 0
 0
 0
 0
 0
 0
 0
 0
 0
 0
 0
 0
 0
 0
 0
 0
 0
 0
 0
 0
 0
 0
 0
 0
 0
 0
 0
 0
 0
 0
 0
 0
 0
 0
 0</t 200 Officials: Michael Greenstein, Tommy Nunez, Donald McAllister Attendance: 3204 | Attendance: 3204 | Score by Periods | 1st 2nd Total | Fresno State | 26 51 - 77 | Pacific | 27 59 - 86

Game 5 - Oregon 85, Pacific 62: The Pacific men's basketball team dropped an 85-62 decision at No. 14 Oregon on Friday, November 29 at Matthew Knight Arena. The Tigers dropped to 4-1 with the loss, while Oregon improved to 5-0. It was the first game of the Global Sports Hardwood Classic. The Tigers opened the game with a 7-0 start, controlling the game in the early going. Senior Tony Gill hit is pair of three-pointers to full the hot start. Senior Trevin Harris also hit a pair of early threes, to extend the lead to 13-3 with 15:25 to play in the half. The Ducks cut it to five (13-8), but a layup by senior Andrew Bock capped an 8-7 nut o give Pacific a 21-10 lead. Oregon made another late run at the Tigers, cutting the lead to 29-24. Four points from senior Ross Rivera and a three-pointer from Harris gave the Tigers their largest lead of the game (36-24) with 2:43 to play in the half. Five straight points from Oregon's Mikk Moser ended the half with a 36-29 Tiger lead. Pacific held a 25-15 rebounding advantage, including nine on the offensive end that led to an 11-2 edge in second chance points. The beginning of the second half went the way of the Ducks. Oregon scored the first 20 points of the second half, which combined for a 25-50 run, as the Ducks took control with a 49-36 lead at the 14:54 mark. The Tigers went without a point for over 10 minutes, until freshman T.J. Wallace hit a free throw with 13:28 to play in the second half. Senior Andrew Bock scored seven or his nine points in the second half, including five that kept Tigers within nine points (56-47) with just under 10 minutes to play. The Ducks then outscored Pacific 6-1 to make it a 14 point lead (62-48) with 8-32 to play, Oregon's lead would not fall below 12 the rest of the way. Oregon shot 78.3% (18-23) in the second half, while the Tigers hit just seven of 22 from the field (31.8%). Wallace and Harris each scored 14 points to pace the Tigers. It was a career-high in points for Wallace.

Oregon 85. Pacific 62 * 11/29/13 * at Matthew Knight Arena, Eugene, Ore.

VISITORS: Pacific 4-1		2											
## Player Name 01 HARRIS, Trevin. f 13 KELLEY, Khalil. f 33 GILL, Tony. f 03 TAKU, Sama. g 12 BOCK, Andrew. g 02 WALLACE, T. J. 05 LLEWELLYN, Spencer. 1 AGUIRE, Gabriel. 15 SHORT, AARON. 20 RIVERA, ROSS. 24 TAYLOR, David 42 THOMAS, Tim TCAM TOTAL FG% 1st Half: 13-33 3-Pt. FG% 1st Half: 5-12 T Throw % 1st Half: 5-6	FG-FGA 5-9 0-1 3-7 1-9 2-5 4-8 0-1 0-0 1-1 3-8 0-1 1-5	3-7 0-0 2-3 0-2 1-2 2-5 0-1 0-0 0-0 0-2 0-1 0-0	FT-FTA 1-2 0-0 0-0 2-2 4-4 4-6 0-0 0-0 0-0 3-4 0-0 0-0	OF 12 3 0 0 0 0 0 1 1 4 5 17	3 1 2 1 2 0 0 1 2 2 0 2 2 1 8	TOT 4 3 5 1 2 0 0 1 2 3 1 6 7 3 5	1 4 3 2 0 3 0 2 2 3 0 2 2 2 3	14 0 8 4 9 14 0 0 2 9 0 2	3 0 0 1 3 0 0 0 2 1 0 0	2 4 1 2 2 0 0 1 2 1 1	2	00000010002000	22 15 20 28 24 26 2 5 15 25 3 15
F Throw % 1st Hair: 5-6	03.38	Zna na	HII: 9.	-12	/5.	υ τ	Ga 	me: 	11.	.06		, _	
HOME TEAM: Oregon 5-0													
		3-PT			BOUN								
## Player Name OM Moser, Mike f 20 Austin, Waverly c O3 Young, Joseph g 10 Loyd, Johnathan g 11 Friedman, Theo g 12 Calliste, Jason. 13 Amardi, Richard. 15 Abdul-Bassit, Jalil. Cook, Elgin TERM.	FG-FGA 8-18 3-4	FG-FGA 3-7 0-0	FT-FTA 0-1 3-5	0F 2 1	DE 2 2	TOT 4 3	PF 3 2	TP 19 9	1 0	TO 1 0	BLK 2 3	1	28 20
03 Young, Joseph g	5-9 0-1	2-5 0-1	2-2 4-4	0	3	3	2	14	13	1	0	2	28 31
21 Dotson, Damvean g	5-5	2-2	1-2	ĭ	ĕ	7	2	13	ŏ	ī	ŏ	ī	23
11 Friedman, Theo	0-0	0-0	0-0	0	0	0	0	0	0	0	Ó	0	2
12 Calliste, Jason	2-5	1-4	10-12	1	2	3	2	15	3	1	0	3	27
13 Amardi, Richard	1-2	0-0	1-4	0	1	1	2	3	1	1	0	0	16
23 Cook, Elgin TEAM	4-4	0-2	0-0	1	0	1	1	8	0	2	0	0	9 16
Totale	28-50	8-21	21-30	6	21	27	16	85	19	a	5		
TOTAL FG% 1st Half: 10-27 3-Pt. FG% 1st Half: 3-12 F Throw % 1st Half: 6-11	25.0%	2nd Ha	alf: 5	-9	55.	ეა 6%	Ga	me:	38	1%	R	EBS	
F Throw % 1st Half: 6-11	54.5%	2nd Ha	alf: 15	-19	78.	9%	Ga	me:	70	.0%		5	
Officials: Bob Staffen, Mi Attendance: 5719			•		Cot	a							
acore by rerlogs													
Score by Periods Pacific		36 26 29 56	- 62 - 8!	2									

Pacific 73, Cal Poly 71 * 11/30/13 * at Matthew Knight Arena, Eugene, Ore.

ruomo io, dar rori ir richo, ro de mademen imigne mena, rugene, ore.
VISITORS: Cal Poly 2-4
Player Name FG-FG-FG-FG-FG-FT-FTA OF DE TOT PF TP A TO BLK S MIN 33 Eversley, Chris. f 8-16 3-8 3-7 5 5 10 2 22 3 5 2 2 34 34 Bennett, Brian. f 1-4 0-0 3-5 1 2 3 4 5 0 0 0 0 22 00 Nwaba, Dave. g 3 -4 0-0 5-7 3 2 5 4 11 0 2 0 1 2 00 1 20 1 20 1 20 1 20 1
Totals
HOME TEAM: Pacific 5-1
Player Name
Totals
Officials: Bob Staffen, Shawn Lehigh, Martin Cota Attendance: 5937 Score by Feriods 1st 2nd Total Cal Poly. 28 43 - 71 Facific. 36 37 - 73

Game 7 - Pacific 93, North Dakota 76: The Pacific men's basketball used a 17-1 run to open up a close game and cruised to a 93-76 victory over North Dakota on Sunday, December 1 at Matthew Knight Arena. The Tigers improved to 6-1 with the win, while North Dakota dropped to 2-4. It was the first 90 game for the Tigers since a 95-50 victory over UC Davis on Feb, 25, 2008. The Tigers File Ibehind 7-2 early in the first half and were playing catch up the remainder of the half. Senior Sama Taku had four points as the Tigers countered with a 7-2 run to even it at 9-9 with 16:08 to play. UND again pulled ahead by seven (1811), this time with a 9-2 run. The Tigers nearly evened it again, as senior Ross Rivera gave the team a lift off the bench with a gair of three-pointers to bring Pacific within 21-20 with 12:15 to go. UND then scored five straight, before the Tigers lied it up again at 32-32, after a pair of free throws from Senior Tony Gill capped a 12-6 stretch. North Dakota was again able to take a five point lead, before holding a 48-45 halftime lead. Pacific scored the final two points of the first half to pair up for a 17-1 run that changed the game considerably. The Tigers went from down 48-43, to up 62-49 with 13:24 to play in the game, Taku scored eight of his 18 points in the run to help Pacific take control of the game. After a dunk by Troy Huff made it 64-54, freshman 1.1. Wallace capped a 9-2 run with a jumper to take the lead to 17 / 73-561. It was the first of three straight baskets in the run to help Pacific take the lead to 17 / 73-561. It was the first of three straight baskets in the run to help Pacific take 10-4, an 8-0 run by UND that featured the final six scored by Alonzo Traylor made it 81-72. Pacific finished it off with a 12-0 run that had four more points from Taku. Five Tigers scored in double figures, led by Rivera's 19. Taku had 18 points, while Gill (14), Bock (14) and Wallace (10) all were in double figures, led by Rivera's 19. Taku had 18 points, while Gill (14), Bock (14) and Wallace

Pacific 93 North Dakota 76 * 12/1/13 * at Matthew Knight Arena

Pacific 93, North Dakota 76	* 12/1/13 * at M	atthew Knight Arena	, Eugene, OR
VISITORS: Pacific 6-1			
20 RIVERA, ROSS	0-2 0-0 1-: 5-9 2-4 2-: 8-17 0-0 2-: 3-6 1-4 7-: 5-6 0-0 0-1 0-0 0-0 0-1 4-5 0-0 0-1 7-12 3-4 2-:	2 0 3 3 3 3 2 2 0 2 2 4 1 1 2 1 1 1 1 1 1 1 1 1 1 1 1 1 1	2 2 2 1 0 19 1 1 2 0 1 18 4 2 0 0 1 26 3 1 1 0 1 31 4 3 3 0 0 29 0 3 3 0 0 17 0 0 0 0 0 0 1 0 0 0 0 0 2 3 0 2 0 1 20 0 0 1 0 0 2
TEAM	35-62 6-13 17- 51.5% 2nd Half: 37.5% 2nd Half: 61.5% 2nd Half:	1 1 23 10 24 34 18 9: 18-29 62.1% Game 3-5 60.0% Game 9-10 90.0% Game	: 73.9% 2,2
HOME TEAM: North Dakota 2-	-4		
01 Nash, Jaron 33 Calcaterra, Chad 64 00 Anderson, Aaron 95 Huff, Troy 91 Webb, Jamal 92 Stefan, Cole 93 Antwi, Lenny 10 Benton, Shane 11 Hooker, Quinton 25 Hobaugh, Dustin 42 Traylor, Alonzo TENM	1-1 0-0 2-: 3-7 2-6 3-: 6-16 0-4 9-: 6-9 1-3 3-: 1-3 0-2 0-: 2-5 1-3 0-! 2-6 1-3 0-! 0-3 0-2 0-: 0-0 0-0 0-0 4-7 0-0 0-!	2 1 4 5 3 4 4 6 1 1 1 3 4 4 6 1 1 1 3 5 1 1 1 1 1 1 1 1 1 1 1 1 1 1 1	4 0 1 1 2 23 4 0 1 0 0 15 1 3 3 0 1 31 1 3 2 0 4 34 5 1 5 2 2 28 2 0 0 0 0 0 11 5 1 1 0 2 20 0 1 1 0 0 13 0 0 0 0 0 1 3 0 0 1 0 0 2
	26-63 6-27 18-3 45.9% 2nd Half: 35.7% 2nd Half: 90.0% 2nd Half:	9-26 34.6% Game 1-13 7.7% Game 9-12 75.0% Game	5 11 17 3 11 200 : 41.3% DEADB : 22.2% REBS : 81.8% 3,1
Officials: Michael Greenste Attendance: Score by Periods Pacific. North Dakota	1st 2nd !		

Pacific 78, Utah State 68 * 12/7/13 * at Logan, Utah (Dee Glen Smith Spectrum)

VISITORS: Pacific 7-1						
## Player Name 10 HARRIS, Trevin. f 13 KELLEY, Khalil f 13 GILL, Tony. f 03 TAKU, Sama. g 12 BOCK, Andrew. g 02 WALLACE, T.J. 11 AGUIRE (Gabriel. 15 SHORT, Aaron. 20 RIVERA, Ross. 42 THOMAS, Tim. TEAM.	20-E0 E-11	15-21	7 24 21	21 70	1/ / 1	7 200
TOTAL FG% 1st Half: 16-30	53.3% 2nd	Half: 13	-28 46.4%	Game:	50.0% DE	ADB
TOTAL FG% 1st Half: 16-30 3-Pt. FG% 1st Half: 1-4 F Throw % 1st Half: 4-4	25.0% 2nd	Half: 4	-/ 5/.16 -17 64 7%	Game:	45.5% K	EBS 4
HOME TEAM: Utah State 5-2						
## Player Name 14 MOORE, Jalen f 121 BUTTERFIELD, Spencer f 05 SHAW, Jarred c 13 MEDLIN, Preston g 00 ROLAND, Tensale g 00 DAVIS, Marcel 01 CLIFFORD, Ben 12 BERGER, Danny 24 MCGLASTON, JOJO 25 STONE LORDER.	TOT-FG 3-PT FG-FGA FG-FG 4-7 0-2 4-11 2-8 7-14 0-1 2-8 1-3 0-1 0-1 3-4 2-2 0-2 0-1 1-2 0-0 0-1 0-0 1-2 0-0	A FT-FTA 0-0 1-1 3-3 4-5 0-0 5-6 2-5 4-4 0-0	OF DE TOT 2 4 6 1 7 8 3 4 7 0 3 3 3 0 0 0 0 0 2 2 0 1 1 0 1 1 0 0 0 0 3 2 5	PF TP 1 8 4 11 4 17 1 9 1 0 3 13 0 2 3 6 0 0 0 0 2	A TO BLK 2 0 1 1 3 1 0 0 2 4 1 1 3 0 0 4 3 0 0 1 0 0 1 0 0 1 1 0	S MIN 1 29 0 32 0 26 0 33 0 17 0 23 1 11 0 12 0 4 0 13
TEAM	22-52 5-18 39.1% 2nd 30.0% 2nd 80.0% 2nd	19-24 Half: 13 Half: 2 Half: 11	-14 /8.0°	Game:	15 12 5 42.3% DE 27.8% R 79.2%	۷
Officials: Dick Cartmell (R Attendance: 9558 Score by Periods Pacific Utah State	1st 2	en (U1), nd Tot 1 - 7 9 - 6	Kevin Bri al 8			

Game 9 - Pacific 84, Menio College 73: The Pacific men's basketball team defeated Menio College 84-73 in its final pre-season home game on Saturday, December 14. With the victory, the Tigers improved to 8-1 on the season, while Menio College dropped to 2-7. The Tigers took an early 10-6 lead four minutes into the game. Senior Khalil Kelley scored eight of the first 10 points to orpopel Pacific. The Oaks then responded with a 21-8 stretch, featuring 12 points from John Smith to take a 27-18 lead with 8:01 to play in the first half. Pacific quickly turned it around, using a 19-2 surge to take a 37-29 lead with 3:43 to go in the half. Senior Andrew Bock scored nine points in the run, including seven from the free throw line. Senior Ross Rivera struck for a bree-pointer in the final minute to give the Tigers a 44-37 halftime lead. Holding the Oaks scoreless for the first three minutes of the second half helped extend the Tigers scoring run to 11-0 and gave Pacific its largest lead of the game at 52-37 with 17:05 to play. Kelth Bowinns scored five points in an 11-2 Oaks run, to cut Pacific's lead to 55-50 with 11:40 remaining. Freshman T.J. Wallace hit a three-pointer with 10:42 to give the Tigers at 15-2 lead and the lead would not fall below nine the rest of the game. Kelley left the Tigers with a career-high 27 points and finished his second career double-double with 11 rebounds. Book had 13 points and three assists. Rivera and senior Tony citil each added 10 points. Pacific shot 47.8% (32-67) from the field, while Menio shot 49.1% (27-55). Menio hit seven three-pointers, while the Tigers were just 3-12 (25.0%) from three-point range. Pacific shot 47.4 Menio Gallace 34.4 Menio

Pacific 84, Menlo College 73 * 12/14/13 * at Stockton, Calif. (Alex G. Spanos Center)

racine 04, Menio correge /5 12/14/15 at becketon, carri. (Area 6. Spanos cent
VISITORS: Menlo College 2-7
Player Name
TERMM
HOME TEAM: Pacific 8-1
Player Name
TOTAL F6* IST HAIT: 13-20 53.08 ZNO HAIT: 17-39 43.08 GARME: 47.08 DEADS 3-Pt. F6% IST HAIF: 1-6 16.7% ZNO HAIF: 2-6 33.3% GARME: 27.08 REBS F Throw % 1st Haif: 13-15 86.7% ZNO HAIF: 4-9 44.4% GARME: 70.8% 1
Officials: James Giron, Dennis Flannery, Mark Cook Attendance: 1837 Score by Periods 1st 2nd Total Menlo College

Game 10 - Princeton 83, Pacific 58: The Pacific men's basketball team dropped an 83-58 decision to Princeton in the Holiday Hoops Classic at the South Point Hotel and Casino on Friday, Dec. 20. Pacific dropped to 8-2, while Princeton improved to 9-1. Pacific took an early 7-3 lead after four different Tigers provided points. Princeton then used a 16-2 run over the next five minutes to take a 19-9 lead with 13-44 to play in the half. After Princeton pushed ahead by 14 (27-13) senior Khalil Kelley scored four as Pacific scored six straight to make it 27-19 with 7:31 to go. Princeton led by as many as 16 (42-46) before holding a 45-30 halftime lead. Princeton used a 14-4 stretch to take a 22 point lead (56-34) with 15:47 left in the game. Pacific trailed by as much as 30 (79-49), before closing the game on a 9-4 run for the final margin. Senior Sama faku led the Tigers with 12 points, while freshman 1.1. Wällace scored seven second half points and 10 for the game. Pacific held a 31-30 rebounding advantage. Princeton hit a season-best 18 three-pointers, while Pacific hit just three.

Princeton 83, Pacific 58 * 12/20/13 * at Las Vegas, NV

VISITORS: PACIFIC 8-2		
## Player Name FGG 3-PT REBOUNDS FGG 18 Player Name FGG-KGA FG-FGA		
## Player Name FG-FGA FG-FGA FT-FTA OF DE TOT PF	TP A TO	BLK S MIN
01 HARRIS, Trevin f 2-6 0-2 2-2 3 1 4 3	6 0 1	0 0 21
13 KELLEY, Khalil f 2-4 0-0 3-4 3 5 8 1	7 0 2	0 0 26
33 GILL, Tony f 2-3 0-1 1-2 0 3 3 1	5 0 4	1 1 23
03 TAKII. Sama σ 4-12 1-3 3-4 0 3 3 1	12 0 1	0 2 25
12 BOCK Andrew g 3-6 0-1 2-2 0 0 0 2	8 0 1	0 1 18
02 WALLACE T.T 4-8 1-2 1-3 0 0 0 2	10 0 1	0 3 28
05 ILEWELLYN Spencer 1-3 0-2 1-1 0 0 0 1	3 0 0	0 0 7
11 ACHIERE Cabriol 0-0 0-0 0-0 0 3 3 0	0 1 0	0 0 10
15 SHORT Agron 1-2 1-1 0-0 0 3 3 1	3 1 0	0 0 10
20 RIVERA Rose 0-3 0-0 0-0 0 1 1 2	n n i	0 0 10
24 TAVIOR David 1_2 0_0 0_0 0 1 1 2	2 0 1	0 0 10
30 DETERS Thomas 0-0 0-0 0 0 0 1	7 7 7	0 0 11
42 THOMAS Tim 1_1 0_0 0_1 0 1 1 4	2 0 0	0 0 10
#2 Inoras, IIII 1-1 0-0 0-1 0 1 1 4	2 0 0	0 0 10
Motole 2 3 3 1 10 Motole 2 3 3 1 10 Motole 2 3 3 1 10	58 2 12	1 7 200
MOMAT ECG 1at Half, 11-20 26 78 2nd Half, 10-20 E0 08 C	ame: 42.0%	DEADB
3-Pt. FG% 1st Half: 1-6 16.7% 2nd Half: 2-6 33.3% G	ame: 42.0%	
Totals 21-50 3-12 13-19 8 23 31 19 TOTAL FG% 1st Half: 11-30 36.7% 2nd Half: 10-20 50.0% G 3-Pt. FG% 1st Half: 1-6 16.7% 2nd Half: 2-6 33.3% G F Throw % 1st Half: 7-8 87.5% 2nd Half: 6-11 54.5% G	ame: 25.0%	KEBS
F Throw % 1st Hair: /-8 8/.5% Zhd Hair: 6-11 54.5% G	ame: 68.4%	3
HOME TEAM: PRINCETON 9-1		
TOT-FG 3-PT REBOUNDS		
## Dlayer Name FG-FGA FG-FGA FT-FTA OF DE TOT DE	TP A TO	BLK S MIN
74 Barrett, Will. f 3-6 0-0 2 3 5 2 30 Brase, Hans. f 4-7 1-2 4-4 1 2 3 2 30 Brase, Hans. f 4-7 1-2 4-1 1 2 3 2 02 Sharburne, Jimmy. g 2-4 1-2 1-1 1 2 3 1 12 Hazel, Ben. g 2-6 1-5 0-0 0 3 3 3 0-0 0	9 0 5	1 0 19
30 Brace Hans f 4-7 1-2 4-4 1 2 3 2	13 3 0	1 0 26
02 Sherburne, Jimmy \(\sigma \) 2-4 1-2 1-1 1 2 3 0	6 1 2	0 0 21
05 Bray T.T	20 8 1	0 1 27
12 Hazel Ben	5 2 1	0 1 32
03 Wilson, Clay 3-3 3-3 0-0 0 0 1	9 0 0	0 1 7
04 Koon Donton 2-3 1-2 0-0 0 2 2 3	5 0 0	0 0 8
10 Weisz Spencer 4-7 3-6 1-4 0 3 3 1	12 4 1	0 0 23
13 Washington Jr Mike 0-1 0-1 0-0 0 0 0	70 70 70	0 0 3
15 Mashington 01., Mike 0-1 0-1 0-0 0 0 0 0 0	0 0 0	0 0 1
21 Camusa Hanner 0-1 0-1 0-0 0 0 0	0 0 0	0 0 3
22 Clomont Chris	0 3 1	0 0 3
25 Cook Chowsen 1-1 1-1 0-0 0 0 1 1 1	3 0 0	0 1 0
23 COOK, Steven 1-1 1-1 0-0 0 0 0 1	0 0 1	0 0 3
31 Miller, Pete 0-1 0-0 0-0 0 0 0 0 0 0 0 0 0 0 0 0 0 0	0 0 1	0 1 8 0 0 5 0 0 9 0 0 3
40 Garbade, Bobby 0-1 0-0 1-1 2 0 2 2 1	1 1 0	0 0 5
TEAM 3 3	1 1 0	0 0 5
	83 22 11	2 4 200
MOMAT ECG 1a+ Unlf. 1E-30 E2 6% 2nd Unlf. 12-35 A0 0% C	ame: 50.9%	Z 4 ZUU
TOTAL FGS 1St Half: 13-20 33.08 ZNG Half: 12-23 40.08 G	ame: 50.9%	REBS
TOTAL FG% 1st Half: 15-28 53.6% 2nd Half: 12-25 48.0% G 3-Pt. FG% 1st Half: 8-18 44.4% 2nd Half: 10-21 47.6% G F Throw % 1st Half: 7-10 70.0% 2nd Half: 4-5 80.0% G	ame: 40.25	1
r infow a 1st hall: 7-10 70.0a 2nd hall: 4-5 80.0a G	ame. /3.35	<u>+</u>
Officials: Todd Austin, Daryl Smith, Marty Kerrigan		
Attendance:		
Score by Periods 1st 2nd Total PACIFIC		
PACIFIC		
PRINCETON 45 38 - 83		

Game 11 - Pacific 71, Bradley 55: The Pacific men's basketball team defeated Bradley 71-55 in the Holiday Hoops Classic at the South Point Hotel and Casino on Saturday, Dec. 21. Pacific improved to 9-2, while Bradley dropped to 5-7, Jumpers from seniors Trevin Harris and Sama Taku gave the Tigers a 4-0 lead in the early going, Bradley then scored the next seven points to take a 7-4 lead with 13-14 to play in the half. The teams were tied at 10-10 and 16-16. The Braves took their final lead of the game at 19-18 with 7:53 to play, Junior Gabriel Aguirre scored on a layup with 7:22 to go, giving the Tigers a 20-19 lead and Pacific would not trail again in the game. Four more points in a row from Aguirre gave the Tigers a 32-23 lead with 1:30 to go and held 35-27 halfitime lead. The Braves cut Pacific's lead to 36-30 with 17:40 to go and that is when the Tigers took off. Freshman T.J. Wallace capped a 13-2 run with a pair of three-pointers as Pacific took control with 49-32 lead at the 10:14 mark. A three-point play by senior Tony Gill and a pair of free hows from senior Andrew Bock gave the Tigers a 60-40 lead with 8:11 to go. The Tigers led by as many as 22 (71-49), but were scoreless over the final 2:50 for the final margin. Wallace led the Tigers with 14 points, while junior Aaron Short added a career-high 10 points. Gill scored 11 points. Aquirre tied his career high with six points and set a career best with six rebounds. Wallace earned all-tournament honors, after averaging 12 points per game in the Tigers' two games. The Tigers shot 45.7% from the field (21-46), while holding Bradley to 31.4% (16-51) shooting. Pacific held a 37-17 advantage in bench scoring.

Pacific 71, Bradley 55 * 12/21/13 * at Las Vegas, Nev.

			<u>-</u>								
VISITORS: BRADLEY 5-7		_									
## Player Name 04 Barnes, Auston. f 20 Pickett, Tyshon. f 00 Bell, Ka'Darryl. g 24 Grier, Omari. g 25 Lemon Jr., Walt. g 03 Fields, Anthony. 10 Alwan, Mason. 12 Harris, Darrion. 13 Swopshire, Jordan. 22 Taylor, Xzavier. 24 Zecevic, Stefan. 35 Blake, Chris. 52 Wells, Nate.	3-11 1-4 4-13 1-7	FG-FGA 0-2 0-1 0-2 2-7 0-1	FT-FTA 6-9 0-0 3-4 5-6 0-0 0-0 0-0 0-1 0-0 0-0 3-6 0-0	OF 1 4 0 0 0 0 0 0 1 1	1 2 9 4 4 4 5 5 0 0 0 0 0 0 0 0 2 3 1 2 0 0 1 1	25302000030	12 0 0	0 3 2 3 0	2 0 2 1 4 0 0 0 0 1	1 0 0 0 0 0 0 0	0 1
TEAM. Totals TOTAL FG% 1st Half: 6-22 3-Pt. FG% 1st Half: 2-5 F Throw % 1st Half: 13-17	16-51 27.3% 40.0%	6-18 2nd Ha 2nd Ha	17-26 alf: 10- alf: 4-	11 -29 -13	1 5	20 Gan Gan	55 ne:	8	11 4% 3%	2 DE	8 200 ADB
HOME TEAM: PACIFIC 9-2											
## Player Name 01 HARRIS, Trevin. f 13 KELLEY, Khalil. f 13 GILL, Tony. f 13 GILL, Tony. f 10 TARU, Sama. g 12 BOCK, Andrew. g 12 BOCK, Andrew. g 12 BOCK, Andrew. g 14 ELEWELLYN, Spencer. 14 AGUIRE, Gabriel. 15 SHORT, Aaron. 20 RIVERA, Ross. 24 TAYLOR, David. 30 PETERS, Thomas. 42 THOMAS, Tim. TEAM. TOTAL FG% 1st Half: 11-24	21-46 45.8%	9-21 2nd Ha	20-26 alf: 10-	10 -22	28 38 45.5%	22 Gan	71 ne:	13 45.	17 7%	4 DEA	7 200 ADB
3-Pt. FG% 1st Half: 4-8 F Throw % 1st Half: 9-12	50.0% 75.0%	2nd Ha 2nd Ha	alf: 5-	-13 -14	38.5% 78.6%	Gan Gan		42. 76.			EBS L
Officials: Landon Brandes, Attendance: 312 Score by Periods BRADLEY PACIFIC	Todd Au	stin, N	Marty Ka d Tota	arri							

Game 12 - Saint Mary's 88, Pacific 80: The Pacific men's basketball team dropped an 88-80 decision to Saint Mary's on Monday, Dec. 30 at the Alex G. Spanos Center, Pacific is now 9-3 overall and 0-1 in West Coast Conference play. Saint Mary's is 10-3 overall and 1-0 in WCC play. The ligers opened with a basket from senior Khalli Kelley to take a 2-0 lead, but it was the only lead of the game for the Tigers as the Gales scored six straight to take a 6-2 advantage. After the Tigers cut the lead back to 12-10, the Gales pushed it back to 19-11. Senior Andrew Bock scored six points in an 11-3 run to even the game at 22-22 with 9:32 to play in the half. Kerry Carter then hit two of the Gaels three three-pointers in a 9-2 run as SMC took the lead back at 31-24 with 6:15 to go. The Tigers cut it to three on three more occasions in the first half, but the Gaels hit a late three-pointer to hold a 45-39 halfitme lead. The Tigers held Saint Mary's to 0-6 shooting to open the second half, outscoring the Gaels 5-0 to cut the lead to 45-44 with 17:52 to play. The Gaels then hit seven straight shots to open up a 62-50 lead with 11:12 to play. The Gaels pushed their lead to 13 on three occasions, and held a 13-point lead (79-66) with 2:26 to go. Pacific then outscored the Gaels 14-6 over the next wo minutes to make it 58-80 with 41 seconds left. After Stephen Holt hit one of two free throws, senior Ross Rivera's three-pointer was just off the mark in an attempt to make it a one-possession game. The Gaels hit 13 of 26 from three point from for 50.0%. The Tigers outscored Saint Mary's 40-24 on points in the paint, but the Gaels hit 13 of 26 from three point from for 50.0%. The Tigers outscored Saint Mary's 40-24 on points in the paint, but the Gaels hit 13 of 26 from three point from for 50.0%. The Tigers outscored Saint Mary's 40-24 on points in the paint, but the Gaels hit 13 of 26 from three point from for 50.0%. The Tigers outscored Saint Mary's 40-24 on points in the paint, but the Gaels had a 20-7 advantage in points off o

Saint Mary's 88, Pacific 80 * 12/30/13 * at Stockton, Calif. (Alex G. Spanos Center)

VISITORS: Saint Mary's 10-3, 1-0 WCC
TOT-FG 3-PT

	101-16				COMPO				
## Player Name	FG-FGA	FG-FGA	FT-FTA	OF	DE TO	r PF	TP	A TO	BLK S MIN
## Player Name 00 WALDOW, Brad f	6-11	0-0	2-4	3	5 8	2	14	1 (1 1 29
15 LEVESOUE Beau f	6-12	3-7	3-8	5	6 8	3	18	5 1	0 0 36
02 CADMED Former ~	4-0	1-6	3-4	6	2 2	3	10	1 2	0 0 28
US CARTER, Kerry g	4-8	4-6	3-4	Ň	3 3	3	12	1 1	0 0 28
14 HOLT, Stephen g	4-/	3-5	4-6	U	4 4	2	12	8 1	0 1 40
35 WALKER III, James g	3-9	2-6	7-9	1	1 2	4	15	2 2	1 5 35
02 MCCOY, Paul	1-1	0-0	2-2	0	0 0	2	4	0 0	0 0 3
11 PINEAU, Dane	1-1	0-0	0-0	2	0 2	3	2	1 1	. 0 0 8
## Player Name 10 WALDOW, Brad. f 15 LEVESQUE, Beau. f 16 ACTER, Kerry. g 14 HOLT, Stephen. g 15 WALKER III, James g 10 MCCOY, Paul. 11 PINEAU, Dane. 12 GIUSTI, Jordan. 13 HODGSOM, Matt.	1-2	1-2	0-0	Λ	0 0	4	3	0 0	0 0 14
33 HODGSON Watt	1-1	ñ-ñ	0-0	ĭ		Ž	5	ŏ ž	0 0 7
TEAM	1-1	0-0	0-0	i	1 2			1	
	07 50	12.00	01 00			0.5			
Totals	27-52	13-26	21-33	Τū	20 30	25	88	18 8	2 7 200
TOTAL FG% 1st Half: 14-26	53.8%	2nd Ha	alf: 13	-26	50.0%	Ga	ime:	51.98	DEADB
3-Pt. FG% 1st Half: 8-15	53.3%	2nd Ha	alf: 5	-11	45.5%	Ga	me:	50.0%	REBS
TOTAL FG% 1st Half: 14-26 3-Pt. FG% 1st Half: 8-15 F Throw % 1st Half: 9-11	81.8%	2nd Ha	alf: 12	-22	54.5%	Ga	ame:	63.6%	6
HOME TEAM: Pacific 9-3, 0-									
	TOT-FG	3-PT		RE	BOUNDS				
## Player Name	FG-FGA	FG-FGA	FT-FTA	OF	DE TO	r PF	TP	A TO	BLK S MIN
01 HARRIS, Trevin f	1-2	1-2	0-1	1	2 3	4	3	2 (0 1 23
33 GILL, Tonv f	1-6	0-2	5-7	3	9 12	3	7	1 4	0 0 29
13 KELLEY, Khalil c	3-5	0-0	2-3	2	1 3	4	8	0 1	0 0 16
03 TAKII Sama or	7-10	0-2	3-4	0	1 1	2	17	1 1	0 1 30
12 BOCK Andrew of	7-13	1-3	8-8	ň	3 3	<u> </u>	23	1 1	0 0 33
02 WATTACE TO T	2-7	1-3	3-4	ň	1 1	7	- 5	ñ 7	0 1 17
11 ACUITODE C-1-1-1	2-7	1-3	2-4	×	, ,	7	Š	0 7	0 0 4
11 AGUIRRE, GADITEI	0-0	0-0	0-0	4	0 0	ŭ	ŏ	1 0	0 0 4
15 SHUKT, Aaron	0-1	0-1	0-0	1	2 3	- 2	.0	T (0 1 16
## Player Name 13 GILL, Tony. f 33 GILL, Tony. f 34 KELLEY, Khalil c 03 TAKU, Sama g 12 BOCK, Andrew g 02 WALLACE, T.J. 14 AGUIRE, Gabriel. 15 SHORT, Aaron. 20 RIVERA, Ross. 42 THOMAS, Tim. TEAM	3-8	1-3	3-3	1	1 2	1	10	1 (0 0 22
42 THOMAS, Tim	2-3	0-0	0-0	1	0 1	1	4	1 (0 0 10
TEAM				4	1 5				
Totals	26-55	4-16	24-30	13	21 34	25	80	8 11	0 4 200
TOTAL FG% 1st Half: 14-27	51 9%	2nd H	alf: 12	-28	42 9%	Ga	me:	47 39	DEADR
TOTAL FG% 1st Half: 14-27 3-Pt. FG% 1st Half: 3-6 F Throw % 1st Half: 8-10	50.0%	2nd 11	1f: 1.	-10	10 08	G	mo:	25 09	DEBC
E mbmass & 1at Half: 0-10	90.00	2110 110	15. 16.	-20	20.00	Go	une:	20.00	COULTS .
r Infow a 1st Hall: 8-10	OU.U8	ZIIQ H	att: 10.	-20	ou.08	Gä	mie:	00.00	
Officials, Michael Tomics	01 W		m	D- J					
Officials: Michael Irving,	Greu W	ayperry	, rony	rad.	ттта				
Attendance: 4015									
Score by Periods		ist 2nd	d Tota						
Saint Mary's		45 43	3 - 1	88					
Score by Periods Saint Mary's		39 4:	1 - :	80					

Game 13 - Portland 72, Pacific 64: The Pacific men's basketball team dropped its second straight league game with a 72-64 loss at Portland on Thursday, Jan. 2. The Tigers dropped to 9-4 and 0-2 in West Coast Conference play, Portland improved to 9-6 and 1-2 in WCC play. The Tigers held Portland to 0-10 shooting to start the game. Pacific was unable to take advantage, with only a 6-4 lead in the first five minutes. The Pilots took their first lead at 11-8 on a three-pointer by Bobby Sharp and extended to a 16-10 lead with 9-41 left. The Tigers then outscored the Pilots 6-2 with three-pointers from seniors Tevin Harris and Sama Taku, making it 18-16 with eight minutes left. After pushing the lead up to 21-16, the Tigers struck back with five points from senior Ross Rivera in an 8-3 run to make it 25-24 with 313.7 remaining in the half. The Pilots scored six straight to take a 33-26 lead and held a 35-28 halftime lead. Pacific started out the second half 1-7 from the field, as Portland outscored the Tigers 6-0 to take a 41-28 lead with 18 minutes to play. The Pilots scored six straight twith a pair of free throws from Harris making it 53-51 with just 6:28 to play. Freshman 1.1 Wallace and a three-point atlay from that us gasted that sust off the mark that would have given the Tigers known that great sored seven sharp and then scored six straight to push the lead back to 59-51 with 3:32 to play. Pacific wouldn't et closer than five the rest of the way. Taku led the Tigers with 19 points, Harris had a season-high 15 points and Rivera had 12 points. Pacific shot just 32.9% from the field. The Pilots held a 52-37 advantage on the boards, including 16 offensive rebounds.

Portland 72, Pacific 64 *	1/02/14	* at Po	ortland,	, Or	ce. (Ch	iles	Cent	er)		
VISITORS: Pacific 9-4, 0-2	TOT-FG	3-PT		REE	BOUNDS					
## Player Name 01 HARRIS, Trevin. f 13 KELLEY, Khalil f 13 GILL, Tony f 03 TAKU, Sama g 12 BOCK, Andrew g 02 WALLACE, T J 11 AGUIRE, Gabriel 15 SHORT, Aaron. 20 RIVERA, Ross. 42 THOMAS, Tim. TEAM.	2-5 1-7 8-19 1-8 1-8 0-0	FG-FGA 3-6 0-0 0-2 1-5 0-2 1-7 0-0	2 2	OF 6 1 4 0 0	DE TOT 3 9 1 2 5 9 2 2 1 1 4 4	2 2 1 4 2 2	15 4 2 19 2 5	2 0 1 1 1 1 0 1 2 1 2 2	2 1 1 0 1 3 0 0 0 1	20 20 30 32 26 22
Totals	33 3%	2nd Ha	alf: 13-	-40	20 37 32.5% 21.1% 60.0%	Gam	· 3	9%	4 11 DEAD REB 2,1	R
HOME TEAM: Portland 9-6,	1-2 WCC	3-PT		REF	BOUNDS					
## Player Name 2 NICHOLAS, Ryan f 12 VAN DER MARS, Thomas c 00 BAILEY, Kevin g 01 PRESSLEY, Bryce g 02 WINTERING, Alec g 11 SHARP, Bobby. 14 BARKER, Riley. 15 CARR, DAVId 15 CARR, DAVId 15 CERN, Volodymyr 15 CERN, Volodymyr 15 TEAN	FG-FGA 5-13 6-11 5-11 4-9 0-5 1-3 0-0 2-2 0-1 1-1	FG-FGA 0-2 0-0 1-3 1-3 0-1 1-2 0-0 0-0 0-0		OF 1 6 2 3 0 0 1 1 0 1 1	DE TOT 11 12 7 13 3 5 7 10 4 4 0 0 1 2 1 2 0 0 0 1 2 3		17 18 15 12 1 3 0 4 0 2	3 1 3 3 4 3 5 0 1 1 0 0	2 1 2 1 1 1 0 0 0 0 0 0 0 0 0 0	34 31 33 32 29 10 9 12 4
Totals TOTAL FG% 1st Half: 13-33 3-Pt. FG% 1st Half: 2-8 F Throw % 1st Half: 7-8	25.0%	2nd Ha 2nd Ha	alf: 11- alf: 1-	-23 -3	47.8% 33.3% 66.7%	Gam Gam	e: 4: e: 2: e: 7:	2.9% 7.3% 2.4%	DEAD	
Officials: Deron White, Da Attendance: 1173 Score by Periods Pacific Portland.	- }	inas, Bi 1st 2nd 28 36 35 37		al 1						

Game 14 - Gonzaga 86, Pacific 64: The Pacific men's basketball team dropped a road game at No. 21 Gonzaga with an 86-64 loss on Saturday, Jan. 4. The Tigers dropped to 9-5 and 0-3 in West Coast Conference play. Gonzaga improved to 14-2 and 4-0 in WCC play. The Tigers fell behind early, as Gonzaga hit its first six shots from the field to take a 14-3 lead just three minutes into the contest, Pacific trailed by as many as 24 on a couple of occasions in the first half and trailed 46-25 at halftime. Pacific shot just 25,0% from the field in the first half (7-28), while the Bulldogs were at 63.6% (14-22) from the field and hit five of seven from three-point range. With Gonzaga leading 57-35 with 16:00 left, the Tigers went on a 15-1 run to cut it to 8-5-00 with 12:30 to play. Senior 10ny Gill had seven points in the run, while treshmal pavid Taylor added five points. The Bulldogs answered with nine straight points to push the lead back to 67-50 just two and half minutes later. The Tigers cut it back to to 69-55 with 8:54 left after a three-pointer by some Trevin Harifs, but the Tigers would not get closer than 14 the rest of the way. Taylor scored a career-high 10 points for the Tigers, while senior Andrew Bock added 10 points as well. Pacific shot just 31.7% from the field (19-60), while Gonzaga was 69.2% (27-39), including 13-17 in the second half. The Tigers shot 80.0% from the free throw line (16-20), while the Bulldogs were just 22-39 from the line.

Gonzaga 86, Pacific 64 * 1/04/14 * at McCARTHEY ATHLETIC CENTER - SPOKANE, WA

									i.			
VISITORS: PACIFIC TIGERS	9-5; 0-:	 3										
				REF	BOUND	S						
## Dlaver Name	FG-FGA	FG-FGA	FT-FTA	OF	ית אם	ÕТ	DF	ΨD	Δ	ΨO	RT.K	S MIN
01 UNDDIC Macrin &	2 - 5	0 201	1 1 1 1 1 1 1 1 1 1 1 1 1 1 1 1 1 1 1 1	1	25 -	ĭ			- 5	-70	7	1 22
12 WELLEY WALLS 6	2-3	0-3	9 9	<u></u>	3	7	7	2	-	1	ŏ	0 18
13 VETTEI, VUSTII I	0-3	0-0	2-2	v		_	4	- 4	v	Ť	U	0 10
33 GILL, Tony f	3-7	1-2	1-2	- 2	1 .	3	4	8	ū	Ū	Ü	0 17
03 TAKU, Sama g	3-8	1-3	2-3	0	2 :	2	3	9	2	2	0	0 24
12 BOCK, Andrew g	2-4	1-3	5-6	0	1	1	1	10	1	2	0	0 23
02 WALLACE, T.J	2-10	2-5	0-0	2	4	6	1	6	2	1	0	2 20
11 AGUIRRE, Gabriel	0-2	0-0	0-0	0	0	0	3	0	0	0	0	0 14
15 SHORT, Aaron	2-6	2-3	0-0	2	3	5	Ö	6	2	1	Ó	0 19
## Player Name 01 HARRIS, Trevin. f 13 KELLEY, Khalil. f 33 GILL, Tony. f 03 TAKU, Sama. g 12 BOCK, Andrew. g 12 BOCK, Andrew. g 12 BOCK, Andrew. g 11 AGUIRRE, Gabriel. 15 SHORT, Aaron. 20 RIVERA, Ross. 24 TAYLOR, David. 42 THOMAS, Tim. TEAM.	2-9	1-3	0-1	0	ō	ñ	3	5	1	ī	ñ	0 20
24 TAVIOR David	3-5	2-3	2-2	ĭ	ĭ	ž	ĭ	10	ñ	î	ň	1 13
42 THILDR, DAVIG	0-1	0-0	0-0	Ť	2 :	2	7	- 10	ň	Ť	ň	0 10
TIONAS, IIII	0-1	0-0	0-0	÷	5	4	-	·	٠	-	U	0 10
TEAM	10.00	10 05	16.00		2 2	4	~~		4.0	4.0		4 000
TOTALS	19-60	10-52	16-20	11	21 3	č	28	64	10	ΤÛ	<u> </u>	4 200
TOTAL FG% 1st Half: /-28	25.0%	2na H	air: 12-	-32	3/.5	8	Ga	me:	31.	. /8	DE	ADB
3-Pt. FG% 1st Half: 3-13	23.1%	2nd H	alf: 7-	-12	58.3	ક	Ga	me:	40.	.0%	R	EBS
3-Pt. FG% 1st Half: 3-13 F Throw % 1st Half: 8-11	72.7%	2nd H	alf: 8-	-9	88.9	ક	Ga	me:	80.	.0%		1
HOME TEAM: GONZAGA BULLDO	GS 14-2	; 4-0										
	TOT-FG	3-PT		REE	BOUND	S						
## Player Name	FG-FGA	FG-FGA	FT-FTA	OF	DE T	OT	PF	TP	A	TO	BLK	S MIN
						ò	•					0 01
43 BARHAM, Drew f	5-6	4-5	2-3	0				ΤÞ	0	0	0	0 21
43 BARHAM, Drew f 24 KARNOWSKI. Przemek c	5-6 2-4	4-5 0-0	2-3 5-15	0	7	8	2	16	0	0	2	1 29
43 BARHAM, Drew f 24 KARNOWSKI, Przemek c 03 DRANGINIS, Kyle	5-6 2-4 3-3	4-5 0-0 1-1	2-3 5-15 1-2	1	7	2 8 7	2	9	0 1 7	0 1 2	2	1 29
43 BARHAM, Drew f 24 KARNOWSKI, Przemek c 03 DRANGINIS, Kyle g	5-6 2-4 3-3	4-5 0-0 1-1	2-3 5-15 1-2	1	7 6	2 8 7 5	2	9 8 16	0 1 7	0 1 2	2	1 29 1 38
43 BARHAM, Drew f 24 KARNOWSKI, Przemek. c 03 DRANGINIS, Kyle g 04 PANGOS, Kevin g	5-6 2-4 3-3 5-7	4-5 0-0 1-1 3-4	2-3 5-15 1-2 3-4	0 1 1 0	7 6 5	2 8 7 5	2 4	9 8 16	0 1 7 2	0 1 2 5	2 2 0	1 29 1 38 2 33
43 BARHAM, Drew f 24 KARNOWSKI, Przemek c 03 DRANGINIS, Kyle g 04 PANGOS, Kevin g 11 STOCKTON, David g	5-6 2-4 3-3 5-7 5-5	4-5 0-0 1-1 3-4 1-1	2-3 5-15 1-2 3-4 4-4	0 1 1 0 0	7 6 5	2 8 7 5 1	2 4 2	9 8 16 15	0 1 7 2 5	0 1 2 5 2	0 2 2 0 0	1 29 1 38 2 33 0 34
43 BARHAM, Drew	5-6 2-4 3-3 5-7 5-5 2-5	4-5 0-0 1-1 3-4 1-1	2-3 5-15 1-2 3-4 4-4 0-2	0 1 0 0 1	7 6 5 1 2	2 8 7 5 1	2 4 2 0	8 16 15	0 1 7 2 5 0	0 1 2 5 2 0	0 2 2 0 0	1 29 1 38 2 33 0 34 0 11
43 BARHAM, Drew. f 24 KARNOWSKI, Przemek. c 03 DRANGINIS, Kyle. g 04 PANGOS, Kevin. g 11 STOCKTON, David. g 00 COLEMAN, Gerard.	5-6 2-4 3-3 5-7 5-5 2-5 1-3	4-5 0-0 1-1 3-4 1-1 1-1 0-1	2-3 5-15 1-2 3-4 4-4 0-2 2-2	0 1 1 0 0 1 0	7 6 5 1 2	2 8 7 5 1 3 2	2 4 2 0 4	16 8 16 15 4	0 1 7 2 5 0 0	0 1 2 5 2 0 1	0 2 2 0 0 0	1 29 1 38 2 33 0 34 0 11 1 14
43 BARHAM, Drew. f 24 KARNOWSKI, Przemek. c 03 DRANGINIS, Kyle. g 04 PANGOS, Kevin. g 11 STOCKTON, David. g 00 COLEMAN, Gerard 02 NUNEZ, Angel 35 DOWER, Sam	5-6 2-4 3-3 5-7 5-5 2-5 1-3 4-6	4-5 0-0 1-1 3-4 1-1 1-1 0-1 0-0	2-3 5-15 1-2 3-4 4-4 0-2 2-2 5-7	0 1 1 0 0 1 0 1	7 6 5 1 2 6	2 8 7 5 1 3 2 7	2 2 4 2 0 4 2	9 8 16 15 5 4 13	0 1 7 2 5 0 0	0 1 2 5 2 0 1	0 2 2 0 0 0 0	1 29 1 38 2 33 0 34 0 11 1 14 0 20
43 BARHAM, Drew. f 24 KARNOWSKI, Przemek. c 03 DRANGINIS, Kyle. g 04 PANGOS, Kevin. g 11 STOCKTON, David. g 00 COLEMAN, Gerard 02 NUNEZ, Angel 35 DOWER, Sam	5-6 2-4 3-3 5-7 5-5 2-5 1-3 4-6	4-5 0-0 1-1 3-4 1-1 1-1 0-1 0-0	2-3 5-15 1-2 3-4 4-4 0-2 2-2 5-7	0 1 1 0 0 1 0 1	7 6 5 1 2 6 2	2 8 7 5 1 3 2 7 2	2 2 4 2 0 4 2	16 9 8 16 15 5 4 13	0 1 7 2 5 0 0	0 1 2 5 2 0 1 0 2	0 2 2 0 0 0 0	1 29 1 38 2 33 0 34 0 11 1 14 0 20
43 BARHAM, Drew	5-6 2-4 3-3 5-7 5-5 2-5 1-3 4-6	4-5 0-0 1-1 3-4 1-1 1-1 0-1 0-0	2-3 5-15 1-2 3-4 4-4 0-2 2-2 5-7	0 1 1 0 0 1 0 1	33 3	7	19	86	15	13	4	5 200
43 BARHAM, Drew	5-6 2-4 3-3 5-7 5-5 2-5 1-3 4-6	4-5 0-0 1-1 3-4 1-1 1-1 0-1 0-0	2-3 5-15 1-2 3-4 4-4 0-2 2-2 5-7	0 1 1 0 0 1 0 1	33 3	7	19	86	15	13	4	5 200
43 BARHAM, Drew	5-6 2-4 3-3 5-7 5-5 2-5 1-3 4-6	4-5 0-0 1-1 3-4 1-1 1-1 0-1 0-0	2-3 5-15 1-2 3-4 4-4 0-2 2-2 5-7	0 1 1 0 0 1 0 1	33 3	7	19	86	15	13	4	5 200
43 BARHAM, Drew	5-6 2-4 3-3 5-7 5-5 2-5 1-3 4-6 27-39 63.6% 71.4%	4-5 0-0 1-1 3-4 1-1 1-1 0-1 0-0 10-13 2nd H 2nd H	2-3 5-15 1-2 3-4 4-4 0-2 2-2 5-7 22-39 alf: 13-	0 1 0 1 0 1 0 1 -17	33 3 76.5 83.3	7 % %	19 Ga Ga	86 me: me:	15 69 76	13 .2% .9%	4 DE: Ri	5 200 ADB EBS
43 BARHAM, Drew	5-6 2-4 3-3 5-7 5-5 2-5 1-3 4-6 27-39 63.6% 71.4%	4-5 0-0 1-1 3-4 1-1 1-1 0-1 0-0 10-13 2nd H 2nd H	2-3 5-15 1-2 3-4 4-4 0-2 2-2 5-7 22-39 alf: 13-	0 1 0 1 0 1 0 1 -17	33 3 76.5 83.3	7 % %	19 Ga Ga Ga	86 me: me: me:	15 69 76 56	13 .2% .9%	4 DE: RI	5 200 ADB EBS
43 BARHAM, Drew	5-6 2-4 3-7 5-7 5-5 2-5 1-3 4-6 27-39 63.6% 71.4% 54.2%	4-5 0-0 1-1 3-4 1-1 1-1 0-1 0-0 10-13 2nd H 2nd H	2-3 5-15 1-2 3-4 4-4 0-2 2-2 5-7 22-39 alf: 13- alf: 5- alf: 9-	0 1 0 0 1 0 1 -17 -6 -15	33 3 76.5 83.3	7 % %	19 Ga Ga Ga	86 me: me: me:	15 69 76 56	13 .2% .9%	4 DE: RI	5 200 ADB EBS
43 BARHAM, Drew	5-6 2-4 3-3 5-7 5-5 2-5 1-3 4-6 27-39 63.6% 71.4% 54.2%	4-5 0-0 1-1 3-4 1-1 1-1 0-1 0-0 10-13 2nd H 2nd H 2nd H	2-3 5-15 1-2 3-4 4-4 0-2 2-2 5-7 22-39 alf: 13- alf: 5- alf: 9- uce Hick	0 1 0 0 1 0 1 -17 -6 -15	33 3 76.5 83.3	7 % %	19 Ga Ga Ga	86 me: me: me:	15 69 76 56	13 .2% .9%	4 DE: RI	5 200 ADB EBS
43 BARHAM, Drew	5-6 2-4 3-3 5-7 5-5 2-5 1-3 4-6 27-39 63.6% 71.4% 54.2%	4-5 0-0 1-1 3-4 1-1 1-1 0-1 0-0 10-13 2nd H 2nd H 2nd H	2-3 5-15 1-2 3-4 4-4 0-2 2-2 5-7 22-39 alf: 13- alf: 5- alf: 9- uce Hick	0 1 1 0 0 1 0 1 -17 -6 -15	33 3 76.5 83.3	7 % %	19 Ga Ga Ga	86 me: me: me:	15 69 76 56	13 .2% .9%	4 DE: RI	5 200 ADB EBS
43 BARHAM, Drew	5-6 2-4 3-3 5-7 5-5 2-5 1-3 4-6 27-39 63.6% 71.4% 54.2%	4-5 0-0 1-1 3-4 1-1 1-1 0-1 0-0 10-13 2nd H 2nd H 2nd H 2nd H 2nd H	2-3 5-15 1-2 3-4 4-4 0-2 2-2 5-7 22-39 alf: 13- alf: 5- alf: 5- uce Hick	0 1 1 0 0 1 0 1 -17 -6 -15	33 3 76.5 83.3	7 % %	19 Ga Ga Ga	86 me: me: me:	15 69 76 56	13 .2% .9%	4 DE: RI	5 200 ADB EBS

Game 15 - San Francisco 81, Pacific 72: The Pacific men's basketball team dropped a home game to San Francisco, 81-72 in overtime on Thursday, Jan, 9. The Tigers fell to 9-6 overall and 0-4 in West Coast Conference play. USF improved to 11-6 and 4-1 in WCC play. The Tigers took a seven point lead (18-11) with 11-46 left in the half, after a pair of three-pointers from Senior Tony, Gill and junior Aaron Short. The Dons scored on their next three possessions to make it 18-17 with 6-18 left, though neither team scored for a four-minute stretch. In the 6-10 bons run, Pacific missed six straight shots from the field. The Tigers pushed the aback up to six (29-23) with 3-07 left then to eight (36-28) in the final minute. Avry, Holmes scored at second half, egualing the Tigers Targest lead of the game at 38-30. A pair of free throws from senior Sama Taku made it 43-36 with 16-06 to play. The Dons then went on an 18-57 run to take their first lead since that beginning of the game at 34-48 with 10-13 to play. Pacific again went cold from the field, missing pine straight shots in the stretch. The Tigers came right back, using a 9-2 run that was capped by a pair of free throw for matris to take a 57-56 lead with 4/25 left. The leads changed hands on the next five possessions and the Tigers held a 61-60 awith 4/4 seconds remaining. Taku scored on a layup with 5.5 seconds left in regulation, to send the game in the overtime. In the overtime period, the Dons struck quickly to take a five point advantage (76-65). The Tigers closed the gap to three after a pair of free throws from Harris, but USF pushed it back to 72-67 after a Giover Tiger were outshot 42-9% to 31.6% from the field. The Dons hit eight of 17 three-pointers (47.1%), while Pacific was just six for 22 (26.1%). The Tigers missed 14 straight three-pointers from the beginning of the second half until the end of overtime. Senior Andrew Bock had 17 points to lead the Tigers. Gill had 15, while senior Ross Rivera scored 14 and Harris added 10.

Willie Sellior Ross Rivera Scoreu 14 anu Harris addeu 10.
San Francisco 81, Pacific 72 (OT) * 1/09/14 * at Stockton, Calif. (Alex G. Spanos Center)
VISITORS: San Francisco 10-6, 3-1 WCC
Player Name
Totals
HOME TEAM: Pacific 9-5, 0-3 WCC TOT-FG 3-PT REBOUNDS
Player Name
Totals
Officials: Tommy Nunez, Kurt Walker, Coban Lopez Attendance: 2202 Score by Periods 1st 2nd OT Total San Francisco
· · · · · · · · · · · · · · · · · · ·

Pacific 80, Santa Clara 68 * 1/11/14 * at Stockton, Calif.

VISITORS: Santa Clara 10-9, 3-3 WCC TOT-FG 3-PT REBOUNDS
Player Name
Totals 19-54 8-24 22-29 10 20 30 21 68 10 10 3 5 200 TOTAL FG% 1st Half: 10-28 35.7% 2nd Half: 9-26 34.6% Game: 35.2% DEADB 3-Pt. FG% 1st Half: 4-15 26.7% 2nd Half: 4-9 44.4% Game: 33.3% REBS F Throw% 1st Half: 5-8 62.5% 2nd Half: 17-21 81.0% Game: 75.9% 1
HOME TEAM: Pacific 10-6, 1-4 WCC
TOT-FG 3-PT REBOUNDS
Player Name FG-FGA FG-FGA FT-FTA OF DE TOT PF TP A TO BLK S MIN 01 HARRIS, Trevin. f 3-6 1-2 6-7 1 2 3 2 13 2 0 0 1 22 20 RIVERA, ROSS f 2-4 0-1 0-0 0 3 3 1 4 0 2 0 0 21 3 KELLEY, Khalil. c 1-4 0-0 1-2 3 2 5 4 3 0 1 0 0 20
02 WALLACE, T.J
01 HARRIS, Trevin. f 3-6 1-2 6-7 1 2 3 2 13 2 0 0 1 22 2 0 RIVERA, Ross. f 2-4 0-1 0-0 0 3 3 1 4 0 2 0 0 21 13 KELLEY, Khalil. c 1-4 0-0 1-2 3 2 5 4 3 0 1 0 0 20 20 20 20 20 20 20 20 20 20 20 20
TRAM
Officials: Scott Brown, Rob Rorke, Nate Harris Attendance: 1816 Score by Periods 1st 2nd Total Santa Clara. 29 39 - 68 Pacific