

Kyle Chilton, BYU Athletic Communications | O: (801) 422-4909 | C: (801) 372-2080 | kyle\_chilton@byu.edu | facebook.com/byubasketball, @byubasketball

	В	/U 2012-13 SC	HEDUL	E
024	Wed	Cougar Tipoff (Ex)		84-70
026	Fri	SE Okla. State (Ex)	BYUtv	W, 103-57
N3	Sat	Findlay (Ex)	BYUtv	W, 90-61
N9	Fri	Tennessee State#	BYUtv	W, 81-66
N13	Tue	Georgia State#	BYUtv	W, 80-62
N16	Fri	vs. Florida State#	truTV	L, 70-88
N17	Sat	vs. Notre Dame#	truTV	L, 68-78
N21	Wed	UT-San Antonio	BYUtv	W, 81-62
N24	Sat	Cal State Northridge	BYUtv	W, 87-75
N28	Wed	vs. Montana^	BYUtv	W, 85-60
D1	Sat	at Iowa State	Cyclones.tv	L, 62-83
D8	Sat	Utah	BYUtv	W, 61-58
D15	Sat	at Weber State	BYUtv	W, 78-68
D18	Tue	Eastern New Mexico	BYUtv	W, 95-62
D21	Fri	at Baylor	ESPN2	L, 64-79
D27	Thu	Northern Arizona	BYUtv	W, 84-54
D29	Sat	vs. Virginia Tech^	ESPNU	W, 97-71
J3	Thu	Loyola Marymount*	BYUtv	W, 92-51
J5	Sat	at San Francisco*	BYUtv	W, 80-76
J10	Thu	Pepperdine*	BYUtv	W, 76-51
J12	Sat	at Santa Clara*	TWC/Root	W, 82-64
J16	Wed	Saint Mary's*	ESPNU	L, 69-70
J19	Sat	San Diego*	BYUtv	W, 74-57
J24	Thu	at Gonzaga*	ESPN2	L, 63-83
J26	Sat	at Portland*	ESPNU	W, 85-67
<u>J31</u>	Thu	at Pepperdine*	TWC/Root	W, 63-61
F2	Sat	Santa Clara*	BYUtv	W, 96-79
F7	Thu	at San Diego*	BYUtv	L, 68-74
F9	Sat	San Francisco*	BYUtv	L, 87-99
F16	Sat	Portland*	BYUtv	W, 86-72
F19	Tue	Utah State	BYUtv	W, 70-68
F21	Thu	at Saint Mary's*	ESPN2	L, 57-64
F28	Thu	Gonzaga*	ESPN2	L, 65-70
M2	Sat	at Loyola Marymount*	ESPNU	W, 73-70
M8	Fri	vs. San Diego+	ESPNU	L, 69-72
M19	Tue	Washington~	ESPN	W, 90-79
M25	Mon	Mercer~	ESPNEWS	W, 90-71
M27	Wed	at Southern Miss~	ESPNU	W, 79-62
A2	Tue	vs. Baylor~	ESPN2	7 p.m.
A 11 11				

All times local to site

- # Acura Coaches vs. Cancer Classic
- ^ at EnergySolutions Arena
- \* West Coast Conference game
- +WCC Championships at the Orleans Arena
- ~National Invitational Tournament



## BAYLOR (21-14, 9-9 BIG 12) BEARS - No. 2 seed

Head Coach	. Scott Drew
Alma Mater	Butler, 1993
Division I Career Record . 19	98-149 (11th)
Record at Baylor 17	8-138 (10th)

## NIT SEMIFINALS

TVESPINZ
TV Talent Bob Wischusen (play-by-play)
Dan Dakich (analyst)
Bill Raftery (sideline)
Live Video watchespn.com
Radio KSL 102.7 FM / 1160 AM
BYU Radio - Sirius XM 143
Radio Talent Greg Wrubell (play-by-play)
Live Audio KSL.com
Live Stats BYUcougars.com

## **SERIES INFORMATION**

Series Record BYU leads 5-4
Last Meeting . Baylor won 79-64, 12/21/12
Series Record



## BYU (24-11, 10-6 WCC) COUGARS - No. 3 seed

Head Coach	Dave Rose
Alma Mater	Houston, 1983
Division I Career Record	209-65 (8th)
Record at BYU	Same

## **BYU STORYLINES**



- This is BYU's 11th NIT appearance and first trip to the semifinals since 1966. The Cougars have a 15-8 record in the NIT, including titles in 1951 and 1966.
- BYU has played in the NIT in the following years: 1951, 1953, 1954, 1966, 1982, 1986, 1994, 2000, 2002, 2006 and 2013.
- BYU retired the jerseys of Mel Hutchins and Roland Minson on Feb. 16, 2013. Hutchins and Minson led the Cougars to the 1951 NIT title.
- BYU's game with Baylor will tie for the latest game played into a calendar year at the end of a season in program history. BYU also played on April 2 in 1903, at 16-10 loss to Colorado at home.

## **BYU'S PROJECTED STARTING LINEUP**



#10 | Matt Carlino Guard 6-2 | 175 | So.

Scottsdale, Ariz. averaging 17.7 points, 9.0 assists, 6.3 rebounds and 1.7 steal Bloomington South HS shooting .448 from three (13 of 29) in BYU's three NIT games



#13 | Brock Zylstra Guard 6-6 | 210 | Sr

6-6 | 210 | Sr. La Verne, Calif. Bonita HS



#3 | Tyler Haws Guard 6-5 | 200 | So. Alpine, Utah Lone Peak HS



#33 | Nate Austin Forward 6-11 | 230 | So. Alpine, Utah Lone Peak HS



#0 | Brandon Davies Forward 6-9 | 235 | Sr. Provo, Utah Provo HS 
 GP/GS
 MPG
 Pts
 Reb
 Ast
 Stl
 FG%
 3PT%
 FT%

 35/31
 28.5
 11.3
 3.5
 4.7
 1.8
 .412
 .333
 .718

Last Game: Posted 15 points, 9 assists, 6 rebounds and 1 steal at Southern Miss Notes: Has totaled 3-plus steals 11 times this season ... Feb. 4 WCC Player of the Week ... averaging 17.7 points, 9.0 assists, 6.3 rebounds and 1.7 steals in BYU's three NIT games ...

GP/GS	MPG	Pts	Reb	Ast	Stl	FG%	3PT%	FT%
35/32	25.6	7.7	41	2.0	0.9	429	365	740

Last Game: Had a season-high 23 points and a career-high 10 boards at Southern Miss for his first career double-double ... hit 5 of 9 threes and added 4 assists

**Notes:** Has started games at both shooting guard and power forward this season ... has hit 2-plus threes in 14 games ... is 9 of 17 from three in last 2 games

GP/GS	MPG	Pts	Reb	Ast	Stl	FG%	3PT%	FT%
35/35	34.2	21.6	4.6	2.0	1.3	.480	.384	.873

**Last Game:** Had 25 points, 5 boards, 4 assists and 1 steal at USM **Notes:** Averaging 28.7 points, 4.3 rebounds and 3.0 assists in BYU's three NIT games ... All-WCC and USBWA/NABC All-District ... after missing his first 2 FTs vs. Gonzaga, has hit

All-WCC and USBWA/NABC All-District ... after missing his first 2 FTs vs. Gonzaga, has his 36 of 38 from the free throw line (.947)

GP/GS	MPG	Pts	Reb	Ast	Blk	FG%	3PT%	FT%
35/6	16.9	3.5	4.4	0.5	0.6	.476	.200	.568

Last Game: Had 4 points, 8 rebounds and 1 assist at USM

**Notes:** Has started 6 games this season  $\dots$  is shooting .688 (11 of 16) from the field over the last seven games  $\dots$  in BYU's three NIT games is 5 of 5 from the field and averaging 6.7 rebounds

GP/GS	MPG	Pts	Reb	Ast	Blk	FG%	3PT%	FT%
35/35	29.3	17.8	8.1	2.5	1.0	.526	.357	.687

 $\textbf{Last Game:} \ \text{Had 12 points, 13 boards and 3 assists at USM}$ 

**Notes:** Has 11 double-doubles this season ... earned All-WCC and All-District honors ... averaging 20.0 points, 10.7 rebounds and 2.0 assist in BYU's three NIT games

OFF THE BENCH									
No.	Name	Pos.	Ht.	Wt.	Yr.	Pts.	Reb.	Hometown (Previous School)	Notes
1	Raul Delgado	G	6-2	195	Jr.	1.8	0.9	Chihuahua, Mexico (Western Neb. CC)	Did not play at Southern Miss
2	Craig Cusick	G	6-2	185	Sr.	3.9	2.3	Orem, Utah (Orem HS)	Had 1 rebound and 1 assist at Southern Miss
5	Agustin Ambrosino	F	6-8	225	Jr.	1.8	1.4	Cordoba, Argentina (Salt Lake CC)	Did not play at Southern Miss
12	Josh Sharp	F	6-7	185	So.	4.4	3.9	Highland, Utah (Utah)	Did not play at Southern Miss due to a strained Achilles
20	Anson Winder	G	6-3	195	So.	2.1	1.0	Las Vegas, Nev. (Bishop Gorman HS)	Played 2 minutes at Southern Miss
23	Cory Calvert	G	6-3	185	Fr.	1.9	0.9	Parker, Colo. (Chaparral HS)	Had 2 assists and 1 rebound at Southern Miss
30	Cooper Ainge	G	6-0	175	Fr.	_	_	Wellesley, Mass. (Wellesley HS)	Is redshirting in 2012-13
42	lan Harward	С	6-11	215	Fr.	1.0	1.0	Orem, Utah (Orem HS)	Did not play at Southern Miss
44	Bronson Kaufusi	F	6-7	260	Fr.	1.1	1.7	Provo, Utah (Timpview HS)	Had 2 rebounds and 1 block at Southern Miss

## **BYU BASKETBALL**

## **BYU VS. BAYLOR**

Overall Series Record: BYU leads 5-4 BYU Record in Provo: 4-2 BYU Record in Waco: 1-1

BYU Record at Neutral Sites: 0-1
BYU Record under Dave Rose: 0-2

## Series vs. Baylor

3-24-50	vs. Baylor#	55-56	L	
12-18-54	Baylor	66-67	L	
12-17-54	Baylor	78-66	W	
12-21-62	Baylor	79-65	W	
12-22-62	Baylor	75-57	W	
12-1-78	at Baylor	92-86	W	
12-1-79	Baylor	100-58	W	
12-17-11	Baylor	83-86	L	
12-21-12	at Baylor	64-79	L	
#NCAA (Ka	nsas City)			

## Baylor's projected starting lineup

No.	Name	Ht.	Pos.	Ppg	Rpg
55	Pierre Jackson	5-10	G	19.7	3.7
22	A.J. Walton	6-1	G	7.0	3.3
5	Brady Heslip	6-2	G	8.9	1.3
34	Cory Jefferson	6-9	F	12.8	8.1
21	Isaiah Austin	7-1	С	12.9	8.3

## Baylor's last game

2 #BYUhoops

W, 79-68 vs. Providence, 3/27/13

	·	
BYU	CATEGORY	BAYLOR
24-11, 10-6	W-L	21-14, 9-9
6-4	Last 10	5-5
4-1	Last 5	4-1
77.3	PPG	76.0
69.3	Opp PPG	66.6
+8.0	Margin	+9.4
.458	FG%	.459
.420	FG% Def	.411
.341	3FG%	.355
5.9	3FG/Game	7.1
.331	Opp 3FG%	.318
.728	FT%	.686
38.8	RPG	37.6
35.0	Opp RPG	34.8
+3.8	Margin	+2.8
16.2	Assist/Game	15.8
12.0	TO/Game	12.1
13.9	Opp TO/Game	13.1
+1.9	Margin	+1.1
8.2	Steals/Game	6.6
2.4	Blocks/Game	4.5

## BY THE NUMBERS

The number of players in BYU history to reach 1,000 career points as a sophomore. Danny Ainge was the first to do so and had 1,130 points in 57 games by the end of his sophomore season (1978-79). Sophomore Tyler Haws joined Ainge earlier this season when he reached the 1,000 career point mark at Gonzaga. Haws currently has 1,152 points in 70 games, the most career points for a Cougar sophomore.

With three NIT wins this postseason, BYU has now won a postseason game for four-straight years, a program record. The Cougars defeated Florida 99-92 in double overtime in the first round of the NCAA Tournament in 2010 and in 2011 BYU advanced to the Sweet 16 with wins over Wofford and Gonzaga. Last season, the Cougars overcame a 25-point deficit to defeat Iona in the First Four in Dayton. It marked the largest deficit overcome in the history of the NCAA Tournament.

With a bid to the 2013 NIT, Dave Rose and the Cougars have reached the postseason for a BYU record eighth-straight season. In his first year as head coach, Rose and the Cougars went to the 2006 NIT. That was followed by six-straight trips to the NCAA Tournament and this season's NIT bid.

Brandon Davies has taken 21 charges in 35 games this season, including a season high of three vs. Tennessee State. He has now taken 52 charges the last two seasons, including 31 in 2011-12. Nate Austin has taken nine charges this season after drawing 29 offensive fouls last season.

The number of career double-doubles for senior Brandon Davies. He has 11 double-doubles this season, with 22 points and 10 rebounds vs. UTSA, 21 and 10 vs. Montana, 26 and 17 at Baylor, 27 and 10 vs. Northern Arizona, 20 and 10 at Portland, 20 and 12 at Pepperdine, 16 and 11 vs. Santa Clara, 20 and 10 at San Diego, 12 and 11 vs. Gonzaga, 26 and 10 vs. Mercer and 12 and 13 at Southern Miss.

The number of points scored by Tyler Haws against Washington in the first round of the NIT, a BYU record for points in an NIT game. Roland Minson held the previous record of 28 set in 1951. The number 37 is also how many points Matt Carlino was a part of in the second half against Washington. He scored 18 himself and his nine assists led to 19 BYU points.

Dave Rose (2005 to present) is second all-time in BYU basketball history with 209 career victories, behind only the great Stan Watts, who coached the Cougars to 371 wins from 1949 to 1972 and was inducted into the Naismith Memorial Basketball Hall of Fame in 1986.

The number of points Tyler Haws and Brandon Davies have combined for this season, the third most by two players in one season in BYU history. Jimmer Fredette and Jackson Emery combined for 1,530 in 2010-11 and Danny Ainge and Fred Roberts totaled 1,385 in 1980-81.

BYU WCC PLAYER OF THE WEEK HONORS							
Name	Date Notes						
Brandon Davies	Dec. 17, 2012	33 points, 8 rebounds, 1 block vs. Weber State					
Tyler Haws	Dec. 31, 2012	28.5 points, 3.5 rebounds, 2.0 steals vs. Nothern Arizona, Virginia Tech, career-high 42 vs. VT					
Tyler Haws	Jan. 14, 2013	24.0 points and .643 shooting from the field, .400 from three, .909 FTs vs. Pepperdine, Santa Clara					
Matt Carlino	Feb. 2, 2013	20.0 points, 5.0 assists and 2.5 steals in wins over Pepperdine and Santa Clara					

## BYU BASKETBALL ON KSL NEWSRADIO, 102.7 FM AND 1160 AM; SIRIUSXM 143

The "Voice of the Cougars" is KSL's Greg Wrubell, in his 17th season as the play-by-play broadcaster for BYU Basketball. Joining Wrubell on the broadcasts is former Cougar letterman Mark Durrant, in his 16th year as game analyst. All game broadcasts start one hour prior to tipoff with "Cougar Pregame Live."


## Other Ways to Listen

Fans can listen to the radio broadcast of BYU vs. Washington via ksl.com and via the KSL and KSLGameCenter apps for iPhone and Android. Those in the Marriott Center can listen to home game broadcasts by tuning their portable radios to KSL's delay-free and static-free in-arena translator at 1100 AM.

## **Network Affiliates**

KMGR 95.9 FM - Manti, Utah KSUB 590 AM - Cedar City, UT KDXU 890 AM - St. George, Utah KTHK 105.5 FM - Idaho Falls, Idaho

BYL	IN THE NIT						
1951				2000			
3/12	vs. St. Louis	New York	W, 75-58	3/15	Bowling Green	Provo, Utah	W, 81-54
3/15	vs. Seton Hall	New York	W, 69-59	3/20	Southern Illinois	Provo, Utah	W, 82-57
3/17	vs. Dayton (NIT Final)	New York	W, 62-43	3/22	at Notre Dame	South Bend, Ind.	
1953				2002			
3/9	vs. Niagara	New York	L, 76-82	3/14	UC Irvine	Provo. Utah	W, 78-55
3/9	vs. Magara	New TOIK	L, 70-02	3/20	at Memphis	Memphis, Tenn.	L, 69-80
1954				0/20	at McHiphia	Wichiphilo, Tohin.	L, 00 00
3/8	vs. St. Francis PA	New York	L, 68-81	2006			
			,	3/15	at Houston	Houston, Texas	L, 67-77
1966							
3/14	vs. Temple	New York	W, 90-78	2013			
3/17	vs. Army	New York	W, 97-60	3/19	Washington	Provo, Utah	W, 90-79
3/19	vs. NYU (NIT Final)	New York	W, 97-84	3/25	Mercer	Provo, Utah	W, 90-71
				3/27	at Southern Miss	Hattiesburg, Miss	. W, 79-62
1982				4/2	vs. Baylor	New York	
3/10	Washington	Provo, Utah	L, 63-66		D 1.150/11	,	
4000					Record: 15-8 (11 appe	earances)	
<b>1986</b> 3/13	SMU	Provo, Utah	W. 67-63		Record: 8-1		
3/18	UC Irvine	Provo, Utah	W, 93-80		Record: 1-5 Record: 6-2		
3/21	at Ohio State	Columbus, Ohio	L, 68-79		necora. 0-2 pionships: 2 (1951, 196	6)	
0/21	at Offic State	Colui IIDus, OHIO	∟, 00-73	Orianip	nononipo. 2 (1801, 180	0)	
1994							
3/17	Arizona State	Provo, Utah	W, 74-67				
3/22	at Fresno State	Fresno, Calif.	L, 66-68				



## **BYU BASKETBALL NIT RECORDS**

## Points in a Single Game

- 37, Tyler Haws vs. Washington (3/19/13)
- 28, Roland Minson vs. St. Louis (3/12/51)
- 27, Dick Nemelka vs. Temple (3/14/66)
- 26, Roland Minson vs. Seton Hall (3/15/51)
- 26, Roland Minson vs. Dayton (3/17/51)
- 26, Brandon Davies vs. Mercer (3/25/13) 25, Tyler Haws at Southern Miss (3/27/13)
- 24, Tyler Haws vs. Mercer (3/25/13)
- 23, Steve Kramer vs. Army (3/17/66)
- 23, Travis Hansen vs. UC Irvine (3/14/02)
- 23, at Southern Miss (3/27/13)
- 22, Fred Roberts vs. Washington (3/10/82)
- 22, Jeff Congdon vs. Temple (3/14/66)
- 22, Russell Larson vs. Arizona State (3/17/94)
- 22, Brandon Davies vs. Washington (3/19/13)
- 21, Gary Hill vs. NYU (3/19/66)
- 21, Craig Raymond vs. NYU (3/19/66)
- 20, Tom Gneiting vs. SMU (3/13/86)
- 20, Jeff Chatman vs. UC Irvine (3/18/86)
- 20, Steve Kramer vs. NYU (3/19/66)
- 20, Matt Carlino vs. Washington (3/19/13)
- 19, Joe Richey vs. Niagara (3/9/53)
- 19, Terrell Lyday vs. Southern Illinois (3/20/00)
- 19, Tom Gneiting vs. UC Irvine (3/18/86)
- 18, Steve Kramer vs. Temple (3/14/66) 18, Richie Webb vs. SMU (3/13/86)
- 18, Trent Plaisted at Houston (3/15/06)
- 18, Matt Carlino vs. Mercer (3/25/13)
- 17, Richie Webb vs. Ohio State (3/21/86)
- 17, Travis Hansen at Memphis (3/20/02)
- 17, Mark Bigelow at Memphis (3/20/02)

## Field Goals in a Single Game

- 15, Tyler Haws vs. Washington (3/19/13)
- 13, Roland Minson vs. St. Louis (3/12/51)
- 11, Roland Minson vs. Seton Hall (3/15/51)
- 11, Roland Minson vs. Dayton (3/17/51)
- 11, Tyler Haws at Southern Miss (3/27/13)
- 10, Dick Nemelka vs. Temple (3/14/66) 10, Craig Raymond vs. NYU (3/19/66)
- 9, Jeff Chatman vs. UC Irvine (3/18/86)
- 9, Joe Richey vs. Niagara (3/9/53)
- 9, Jeff Congdon vs. Temple (3/14/66)
- 9, Steve Kramer vs. NYU (3/19/66)
- 9, Gary Hill vs. NYU (3/19/66)
- 9, Russell Larson vs. Arizona State (3/17/94)
- 8, Travis Hansen vs. UC Irvine (3/14/02)
- 8, Terrell Lyday vs. Southern Illinois (3/20/00)
- 8, Brandon Davies vs. Washington (3/19/13)
- 8, Brandon Davies vs. Mercer (3/25/13)
- 8, Tyler Haws vs. Mercer (3/25/13)
- 7, Travis Hansen at Memphis (3/20/02)
- 7, Richie Webb vs. SMU (3/13/86)
- 7, Jeff Chatman vs. Ohio State (3/21/86)
- 7, Richie Webb vs. Ohio State (3/21/86)
- 7, Brock Zylstra at Southern Miss (3/27/13)
- 6, Steve Trumbo vs. Washington (3/10/82)
- 6, Scott Sinek vs. Washington (3/10/82)
- 6, Russell Larson vs. Fresno State (3/22/94)
- 6, Mekeli Wesley vs. Bowling Green (3/15/00)
- 6, Eric Nielsen vs. Bowling Green (3/15/00) 6, Trent Plaisted at Houston (3/15/06)
- 6, Matt Carlino vs. Mercer (3/25/13)

## Field Goals Attempted in a Single Game

- 24, Tyler Haws vs. Washington (3/19/13)
- 22, Tyler Haws at Southern Miss (3/27/13)
- 20, Steve Kramer vs. NYU (3/19/66) 19, Terrell Lyday vs. Southern Illinois (3/20/00)
- 18, Dick Nemelka vs. Temple (3/14/66)
- 18, Jeff Congdon vs. Temple (3/14/66)
- 18, Jeff Chatman vs. UC Irvine (3/18/86)
- 18, Jeff Chatman vs. Ohio State (3/21/86)
- 17, Tyler Haws vs. Mercer (3/25/13)
- 16, Brandon Davies vs. Mercer (3/25/13)
- 16, Travis Hansen vs. Memphis (3/20/02) 14, Robbie Reid vs. Fresno St. (3/22/94)
- 14, Terrell Lyday vs. Notre Dame (3/22/00)
- 14, Matt Carlino at Southern Miss (3/27/13)

## 3-Point Field Goals in a Single Game

- 5, Terrell Lyday vs. Bowling Green (3/15/00)
- 5, Matt Carlino vs. Mercer (3/25/13)

- 5, Brock Zylstra at Southern Miss (3/27/13)
- 4, Daniel Bobik at Memphis (3/20/02)
- 4, Matt Carlino vs. Washington (3/19/13)
- 4, Brock Zylstra vs. Mercer (3/25/13)
- 4, Matt Carlino at Southern Miss (3/27/13)
- 3, Mark Bigelow vs. UC Irvine (3/14/02)
- 3, Mark Bigelow at Memphis (3/20/02) 3, Robbie Reid vs. Arizona State (3/17/94)
- 3, Michael Vranes vs. Southern Illinois (3/20/00)
- 2, Robbie Reid vs. Fresno State (3/22/94)
- 2, Randy Reid vs. Fresno State (3/22/94) 2, Mekeli Wesley vs. Notre Dame (3/22/00)
- 2, Michael Vranes vs. Notre Dame (3/22/00)
- 2, Terrell Lyday vs. Notre Dame (3/22/00)
- 2, John Allen vs. Notre Dame (3/22/00)
- 2, Brock Reichner at Houston (3/15/06)
- 2, Tyler Haws at Southern Miss (3/27/13)

## 3-Point Field Goals Attempted in a Single Game

- 11, Terrell Lyday vs. Notre Dame (3/22/00)
- 11, Matt Carlino at Southern Miss (3/27/13)
- 10, Matt Carlino vs. Mercer (3/25/13)
- 9, Brock Zylstra at Southern Miss (3/27/13)
- 8, Matt Carlino vs. Washington (3/19/13)
- 8, Brock Zylstra vs. Mercer (3/25/13)
- 7, Robbie Reid vs. Arizona State (3/17/94)
- 6, Robbie Reid vs. Fresno State (3/22/94)
- 6, Terrell Lyday vs. Bowling Green (3/15/00) 6, Terrell Lyday vs. Southern Illinois (3/20/00)
- 6, Mark Bigelow vs. UC Irvine (3/14/02)

## Free Throws Made in a Single Game

- 12, Fred Roberts vs. Washington (3/10/82)
- 10, Brandon Davies vs. Mercer (3/25/13)
- 8, Steve Kramer vs. Temple (3/14/66)
- 8, Tom Gneiting vs. SMU (3/13/86)
- 7, Richie Webb vs. UC Irvine (3/18/86)
- 7, Steve Kramer vs. Army (3/17/66)
- 7, Dick Nemelka vs. Temple (3/14/66)
- 7, Craig Raymond vs. Army (3/17/66)
- 7, Bob Capener vs. Ohio State (3/21/86) 7, Tyler Haws vs. Mercer (3/25/13)
- 6, Jim Eakins vs. Temple (3/14/66)
- 6, Bob Capener vs. UC Irvine (3/18/86)
- 6, Kenneth Roberts vs. Arizona State (3/17/94) 6, Travis Hansen vs. UC Irvine (3/14/02)
- 6, Trent Plaisted at Houston (3/15/06)
- 6, Matt Carlino vs. Washington (3/19/13) 6, Tyler Haws vs. Washington (3/19/13)

- Free Throws Attempted in a Single Game 12, Fred Roberts vs. Washington (3/10/82)
- 11, Dick Nemelka vs. Temple (3/14/66)
- 11, Brandon Davies vs. Mercer (3/25/13)
- 10, Jeff Chatman vs. SMU (3/13/86)
- 10, Tom Gneiting vs. SMU (3/13/86)
- 10, Trent Plaisted at Houston (3/15/06)
- 9, Sherman Crump vs. St. Francis (3/8/54) 8, Steve Kramer vs. Temple (3/14/66)
- 8, Steve Kramer vs. Army (3/17/66)
- 8, Craig Raymond vs. Army (3/17/66)
- 8, Richie Webb vs. UC Irvine (3/18/86) 8, Bob Capener vs. UC Irvine (3/18/86)
- 8, Bob Capener vs. Ohio State (3/21/86)
- 8, Kenneth Roberts vs. Arizona State (3/17/94) 7, Travis Hansen vs. UC Irvine (3/14/02)
- 7, Craig Raymond vs. NYU (3/19/66)
- 7, Brandon Davies vs. Washington (3/19/13)
- 7, Tyler Haws vs. Mercer (3/25/13)

## Rebounds in a Single Game

- 18, Craig Raymond vs. NYU (3/19/66) 16, Steve Kramer vs. NYU (3/19/66)
- 14, Steve Kramer vs. Army (3/17/66)
- 13, Tom Gneiting vs. UC Irvine (3/18/86)
- 13, Trent Plaisted at Houston (3/15/06) 13, Brandon Davies at Southern Miss (3/27/13)
- 12, Steve Kramer vs. Temple (3/14/66)
- 12, Tom Gneiting vs. SMU (3/13/86)
- 11, Tom Gneiting vs. Ohio State (3/21/86) 11, Gary Hill vs. NYU (3/19/66)
- 10, Steve Trumbo vs. Washington (3/10/82)
- 10, Greg Kite vs. Washington (3/10/82)
- 10, Brandon Davies vs. Mercer (3/25/13)

- 10, Brock Zylstra at Southern Miss (3/27/13)
- 9, Russell Larson vs. Arizona State (3/17/94)
- 9, Robbie Reid vs. Fresno State (3/22/94)
- 9, Mekeli Wesley vs. Southern Illinois (3/20/00)
- 9, Brandon Davies vs. Washington (3/19/13)
- 8, Nate Austin at Southern Miss (3/27/13)

## Assists in a Single Game

- 12, Matt Montague vs. UC Irvine (3/14/02)
- 10, Matt Montague vs. Southern Illinois (3/20/00)
- 9, Matt Carlino vs. Washington (3/19/13)
- 9, Matt Carlino vs. Mercer (3/25/13)
- 9, Matt Carlino at Southern Miss (3/27/13)
- 8, Richie Webb vs. UC Irvine (3/18/86)
- 8, Bob Capener vs. UC Irvine (3/18/86)
- 8, Matt Montague vs. Notre Dame (3/22/00)
- 6, Bob Capener vs. SMU (3/13/86) 6, Robbie Reid vs. Fresno State (3/22/94)
- 6, Nathan Cooper vs. Bowling Green (3/15/00)
- 5, Steve Kramer vs. Temple (3/14/66)
- 5, Gary Hill vs. Temple (3/14/66)
- 5, Gary Hill vs. NYU (3/19/66)
- 5, Matt Montague at Memphis (3/20/02) 5, Travis Hansen at Memphis (3/20/02)
- 5, Rashaun Broadus at Houston (3/15/06)
- 5, Lee Cummard at Houston (3/15/06)
- 5, Michael Vranes vs. Bowling Green (3/15/00) 5, Michael Vranes vs. So. Illinois (3/20/00)

- **Blocked Shots in a Single Game**
- 4, Greg Kite vs. Washington (3/10/82)
- 4, Trent Plaisted at Houston (3/15/06) 3, Kenneth Roberts vs. Arizona State (3/17/94)
- 3. Nate Austin vs. Washington (3/19/13)
- 2, Alan Pollard vs. SMU (3/13/86)
- 2, Jeff Chatman vs. Ohio State (3/21/86)

## 2, Brandon Davies vs. Washington (3/19/13)

- Steals in a Single Game
- 5, Richie Webb vs. SMU (3/13/86) 4, Mark Bigelow at Memphis (3/20/02)
- 3, Travis Hansen vs. UC Irvine (3/14/02)
- 3, Alan Pollard vs. UC Irvine (3/18/86) 3, David Nielsen vs. Bowling Green (3/15/00)

## 3, Michael Vranes vs. Southern Illinois (3/20/00)

- Minutes Play in a Single Game
- 40, Steve Trumbo vs. Washington (3/10/82)
- 40, Richie Webb vs. SMU (3/13/86) 40, Tom Gneiting vs. SMU (3/13/86)
- 39. Robbie Reid vs. Fresno State (3/22/94)
- 39, Matt Carlino at Southern Miss (3/27/13) 38, Tom Gneiting vs. Ohio State (3/21/86)
- 38, Richie Webb vs. Ohio State (3/21/86) 38, Robbie Reid vs. Arizona State (3/17/94)
- 38, Terrell Lyday vs. Notre Dame (3/22/00)
- 38, Tyler Haws vs. Washington (3/19/13) 38, Tyler Haws at Southern Miss (3/27/13)
- 37, Bob Capener vs. UC Irvine (3/18/86) 37, Tyler Haws vs. Mercer (3/25/13)

## 36, Trent Plaisted at Houston (3/15/06)

**Career NIT Points** Tyler Haws 86 Roland Minson 80 Steve Kramer 61 Brandon Davies 60 Dick Nemelka 57 Joe Richey 53 Matt Carlino 53 Richie Webb 52 Tom Gneiting 48 Jeff Chatman 45 Terrell Lyday 42 Jeff Congdon 42 Brock Zylstra 41 Travis Hansen 40 Mekeli Wesley 39 Bob Capener 38 Michael Vranes 37

37

36

35

32

Eric Nielsen

Craig Raymond

Russell Larson

Mark Bigelow

**BYU BASKETBALL** 

## **OUICK FACTS**

## **University Information**

Location: Provo, Utah 84602 Elevation: 4,553 feet Enrollment: 32,955 (Daytime) Founded: October 15, 1875

Owned: The Church of Jesus Christ of Latter-day Saints

Nickname: Cougars Mascot: Cosmo Colors: Blue and White

Arena (capacity): Marriott Center (20,900) Conference: West Coast Conference President: Cecil O. Samuelson (Utah, 1966) Athletic Director: Tom Holmoe (BYU, 1983) Athletic Website: BYUcougars.com Tickets: (801) 422-BYU1 or (800) 322-BYU1

## 2012-13 Preview

Lettermen Returning/Lost: 8/6

Newcomers: 4

Returning Redshirt Freshmen: 1 Starters Returning/Lost: 4/2\*

Returning Points: 56.9% (1,552 of 2,727 points) Returning Rebounds: 66.1% (890 of 1,347 rebounds) Returning Assists: 69.1% (414 of 599 assists) Returning Blocks: 53.2% (82 of 154 blocks) Returning Minutes: 63.4% (4,439 of 7,000 minutes) \*Includes Tyler Haws, who started as a freshman

## 2011-12 Review

Overall Record: 26-9

Conference Record/Finish: 12-4 (3rd) 2012 Postseason: (1-1) Lost, NCAA Second Round (Louisville) vs. Marquette, 68-88 2012 Final National Ranking: NR/NR

## **BYU Coaching Staff**

Head Coach: Dave Rose

Alma Mater (year): Houston (1983) Record at School (years): 209-65 (8th year) Career Division I Record (years): same Basketball Office Fax: (801) 422-5965 Assistant Coaches (Alma Mater, year)

Terry Nashif (BYU, 2005) Tim LaComb (Utah, 2006) Mark Pope (Kentucky, 1996)

Dir. of Basketball Operations: Mike Hall (BYU, 2005) Coord. of Player Development: Garrett Faucette (BYU, 2008)

## **BYU History**

First Year of Basketball: 1903

Overall All-Time Record: 1690-1025 (.622)

Winning Seasons: 85 (last 2012)

Regular Season Conf. Championships: 29 (last 2011)

Postseason Appearances (record): 37 (26-37) Total NCAA Appearances (record): 27 (15-29)

Last NCAA Appearance: 2012

First Round: W vs. No. 14 seed Iona, 78-72 Second Round: L vs. No. 3 seed Marquette, 68-88

Total NIT Appearances (Record): 11 (13-8)

Last NIT Appearance: 2006 Result: (0-1) lost at Houston, 77-67

MOST POINTS IN A G	IAME – 20°	12-13 NCA	<b>I</b> A
Name	Opponent	Date	Pts
Nate Wolters, SDSU	IPFW	2/7/13	53
Travis Bader, Oakland	IUPUI	1/24/13	47
Kendall Williams, New Mexico	Colorado St.	2/23/13	46
Michael Lyons, Air Force	Colorado St.	2/16/13	45
Sam Prescott, Mt. St. Mary's	Bryant	2/14/13	44
Christian Williams, Jackson St.	MVSU	2/23/13	44
Tyler Haws, BYU	Virginia Tech	12/29/12	42
Kyle Vinales, Central Conn. St.	Wagner	2/14/13	42

## 2012-13 STORYLINES AND NOTES

## Player and team notes

- BYU won its 20th game with a 70-68 victory against Utah State, giving the Cougars eight-straight 20-win seasons, the longest such streak in program history. All eight seasons have come under Dave Rose, a program record for 20-win seasons by one coach. Stan Watts had seven 20-win seasons.
- Dave Rose earned his 200th career victory with a 74-57 win over San Diego on Jan. 19, 2013. Stan Watts is the only other coach in BYU history with 200-plus wins. Watts won his 200th game during his 12th season at the helm on Feb. 2, 1961, at New Mexico. It was his 329th career game (Watts' career record was 371-254 in 23 seasons). Rose is in his eighth season and earned win number 200 in his 259th game.
- · BYU has completed five comebacks after trailing at the half this season. The Cougars trailed Utah and San Francisco by nine at the half and won 61-58 and 80-76. BYU trailed Pepperdine by five at the half at home and came back to win 76-51. The Cougars trailed at Pepperdine 31-20 but bounced back in the second half to win 63-61. BYU was behind 35-33 at the half against Washington before rallying to a 90-79 victory.
- The Cougars are on pace to have one of their best seasons in the steals category. BYU has 288 steals in 35 games, good for 8.2 per game. The current records of 307 steals (36 games) and 8.5 steals per game were set during the 2009-10 season.
- Tyler Haws hit 14 of 14 from the free throw line at LMU on March 2, his fourth game this season shooting 100 percent from the line while attempting at least 10 free throws, a BYU single-season record. He had been tied with Russell Larson (1993-94) and Ken Roberts (1994-95) for most perfect days from the line (minimum of 10 attempts) in a single season at three. Haws has five such games in his career, also a BYU record, and one ahead of Jimmer Fredette. Danny Ainge, Lee Cummard, Larson and Roberts are tied for third on the career list with three.

## Haws's big day

On Dec. 29, 2012, Tyler Haws scored a career-high 42 points against Virginia Tech as he hit 14 of 25 from the field, 6 of 8 from three and 8 of 9 from the free throw line. See below for the records Haws set in his breakout game:

- · Most points scored by a BYU sophomore
- Tied for eighth-most points scored by an individual in BYU history
- Most points scored by a BYU player not named Jimmer Fredette since 1961 (Bob Skousen, 47 vs. UCLA)
- Gives BYU a father-son duo in the 40-point club (Haws's father Marty scored 40 vs. Siena in 1989)
- In the final five minutes of games this season, Tyler Haws is 32 of 49 from the field, 7 of 9 from three and 22 of 24 from the free throw line in the last five minutes of games.

## Fast start for Tyler Haws

Tyler Haws opened 2012-13 with six-straight 20-point games, the second best such streak in program history. Only Devin Durrant started a season with more consecutive 20-point games, seven in 1983-84. Danny Ainge, Kresimir Cosic and Michael Smith started seasons with five-straight 20-point games.

## Davies does it all

Brandon Davies has stuffed the stat sheet this season, averaging 17.8 points, 8.1 rebounds, 2.5 assists, 0.97 blocks and 1.3 steals in 35 games. Last season he became the second Cougar in program history to average at least one of everything (points, rebounds, assists, steals and blocks). Russell Larson is the only other BYU player to produce a 'one of everything' season and did so twice, in 1993-94 and 1994-95 (blocks and steals were not tracked until the 1977-78 season). Davies is one block shy of averaging one of everything this season.

## Dave Rose

BYU head coach Dave Rose has led BYU to its most successful eight-year run since taking over in 2005. His career record of 209-65 ranks him second in BYU history in total victories and first in winning percentage (.763). Rose has been named conference coach of the year three times, district coach of the year twice and has guided the Cougars to four conference titles, six NCAA Tournament appearances and six 25-win seasons. In 2010 he led BYU to its first NCAA Tournament win in 17 years and the Cougars have also won at least one tournament game in the two seasons since, including a trip to the Sweet 16 in 2011.

## Rose among the nation's best

Da	Dave Rose is sixth in career winning percentage among active NCAA Division I head coaches (as of 3/27/13)										
	Coach	Yrs.	W	L	Pct.	Co	ach	Yrs.	W	L	Pct.
1	Mark Few, Gonzaga	14	374	93	.8009	6	Dave Rose, BYU	8	209	65	.7628
2	Roy Williams, UNC	25	700	180	.7955	7	John Calipari, Kentucky	21	526	164	.7623
3	Thad Matta, Ohio State	13	351	103	.7731	8	Bo Ryan, Wisconsin	29	674	216	.7573
4	Brad Stevens, Butler	6	166	49	.7721	9	Bill Self, Kansas	20	507	163	.7567
5	Mike Krzyzewski, Duke	38	956	296	.7636	10	Jamie Dixon, Pittsburgh	10	262	86	.7529

20-POINT GAMES IN A SEASON

2010-11

Senior

Games

33

CAREER 20-POINT GAMES						
	Years	Fr.	So.	Jr.	Sr.	Total
Michael Smith	1983-84, 86-89	0	17	22	27	66
Danny Ainge	1977-81	18	11	12	24	65
Jimmer Fredette	2007-11	0	8	22	33	63
Devin Durrant	1978-80, 82-84	5	5	20	27	57
Kresimir Cosic	1970-73	_*	7	19	12	38
Jeff Chatman	1984-88	0	12	10	14	36
Russell Larson	1992-95	2	1	15	16	34
Fred Roberts	1978-82	8	4	14	7	31
John Fairchild	1963-65	_**	-**	13	17	30
Mekeli Wesley	1997-01	5	1	10	12	28
Tyler Haws	2009-10, 12-13	4	24	_	_	28
Brandon Davies	2009-13	1	2	8	14	25

nny Ainge	1977-81	18	11	12	24	65	Devin Durrant	1983-84	Senior	27
nmer Fredette	2007-11	0	8	22	33	63	Michael Smith	1988-89	Senior	27
vin Durrant	1978-80, 82-84	5	5	20	27	57	Danny Ainge	1980-81	Senior	24
esimir Cosic	1970-73	_*	7	19	12	38	Tyler Haws	2012-13	Sophomore	24
ff Chatman	1984-88	0	12	10	14	36	Jimmer Fredette	2009-10	Junior	22
ssell Larson	1992-95	2	1	15	16	34	Michael Smith	1987-88	Junior	22
ed Roberts	1978-82	8	4	14	7	31	Devin Durrant	1982-83	Junior	20
nn Fairchild	1963-65	_**	_**	13	17	30				
keli Weslev	1997-01	5	1	10	12	28				

Jimmer Fredette

<sup>\*</sup>Freshmen were not eligible when Cosic was a Cougar

<sup>\*\*</sup>Fairchild played at Pepperdine and Palomar JC before transferring to BYU

## **ALL-WCC HONOREES**

## **Brandon Davies**

- In league games was fifth in scoring, second rebounding, sixth in field goal percentage, 14th in assists, 10th in steals and 14th in blocks
- Has scored in double figures 34 times and shot .500 or better in 21 of 35 games
- WCC Player of the Week Dec. 17
- Totaled 22 points, 9 rebounds and 2 blocks vs. Washington
- Had 26 points, 10 rebound, 3 assists and 2 steals vs. Mercer
- Had four-consecutive double-doubles with 20 and 11 at Portland, 20 and 12 at Pepperdine, 16 and 11 vs. Santa Clara and 20 and 10 at San Diego
- Had a near triple-double with 20 points, 9 rebounds and 8 assists vs. San Diego
- Posted 27 points and 10 rebounds vs. Northern Arizona for his fourth double-double of the season
- Had 33 points on 14 of 17 shooting at Weber State and added 8 boards
- At Baylor had 26 points and a season-high 17 rebounds
- Totaled 21 points, 10 boards, 6 assists, 2 blocks and 4 steals vs. Montana
- Registered a double-double with 22 points and 10 rebounds vs. UTSA and added 3 assists and a block
- Posted 28 points, 9 boards, 3 assists, 3 blocks and 2 steals vs. Georgia State
- Earned a spot on the Wooden Award Preseason Top 50 and the Lute Olson Award Preseason All-America team
- Named preseason All-WCC by the league's coaches

## **Tyler Haws**

- WCC scoring champ in league games at 20.6 points per game
- In league games was 10th in field goal percentage, fourth in free throw percentage, 12th in steals, 18th in rebounding and second in minutes played
- Has scored 20-plus points in 24 of 35 games and double figures in 33 of 35 games
- WCC Player of the Week Dec. 31 and Jan. 14
- Scored a career-high 42 points vs. Virginia Tech, the sixth-most scored in NCAA Division I this season
- Had 37 points on 15 of 24 shooting and added 6 boards and 3 assists vs. Washington
- Scored 24 against Mercer and 25 at Southern Miss
- Had 28 points, 8 boards, 3 assists and 2 steals against Portland
- Scored 27 points at San Diego on 10 of 17 shooting from the field and 2 of 2 from three
- Had 24 points on 8 of 14 shooting from the field and 7 of 7 from the FT line against Pepperdine
- Had 24 points on 10 of 14 shooting and added 5 rebounds and 3 steals at Santa Clara
- Totaled 23 points and 7 boards vs. Saint Mary's
- Had 23 points, 6 rebounds and 3 assists at Weber State
- Scored 32 points vs. CSUN
- Had 21 points, 8 rebounds, 4 assists and 2 steals vs. Notre Dame and earned a spot on the Acura CVC Classic All-Tournament Team
- Totaled 22 points and 4 boards and hit 8 of 9 free throws in season opener vs. Tennessee State

2012-13 BYU STARTING LINEUPS							
Opponent	(1)	(2)	(3)	(4)	(5)		
Tennessee State	Carlino	Zylstra	Haws	Sharp	Davies		
Georgia State	Carlino	Zylstra	Haws	Sharp	Davies		
vs. Florida State	Carlino	Zylstra	Haws	Sharp	Davies		
vs. Notre Dame	Carlino	Zylstra	Haws	Sharp	Davies		
UTSA	Carlino	Zylstra	Haws	Sharp	Davies		
Cal State Northridge	Cusick	Zylstra	Haws	Ambrosino	Davies		
vs. Montana	Cusick	Zylstra	Haws	Sharp	Davies		
at Iowa State	Cusick	Zylstra	Haws	Sharp	Davies		
Utah	Cusick	Zylstra	Haws	Sharp	Davies		
at Weber State	Carlino	Cusick	Haws	Sharp	Davies		
Eastern New Mexico	Carlino	Cusick	Haws	Austin	Davies		
at Baylor	Carlino	Cusick	Haws	Austin	Davies		
Northern Arizona	Carlino	Zylstra	Haws	Sharp	Davies		
vs. Virginia Tech	Carlino	Zylstra	Haws	Sharp	Davies		
Loyola Marymount	Carlino	Zylstra	Haws	Sharp	Davies		
at San Francisco	Carlino	Zylstra	Haws	Sharp	Davies		
Pepperdine	Carlino	Zylstra	Haws	Sharp	Davies		
at Santa Clara	Carlino	Zylstra	Haws	Sharp	Davies		
Saint Mary's	Carlino	Zylstra	Haws	Sharp	Davies		
San Diego	Carlino	Zylstra	Haws	Sharp	Davies		
at Gonzaga	Carlino	Zylstra	Haws	Sharp	Davies		
at Portland	Carlino	Zylstra	Haws	Sharp	Davies		
at Pepperdine	Carlino	Zylstra	Haws	Sharp	Davies		
Santa Clara	Carlino	Winder	Haws	Zylstra	Davies		
at San Diego	Carlino	Zylstra	Haws	Sharp	Davies		
San Francisco	Carlino	Zylstra	Haws	Sharp	Davies		
Portland	Carlino	Cusick	Haws	Zylstra	Davies		
Utah State	Carlino	Cusick	Haws	Zylstra	Davies		
at Saint Mary's	Carlino	Cusick	Haws	Zylstra	Davies		
Gonzaga	Carlino	Cusick	Haws	Zylstra	Davies		
at Loyola Marymount	Carlino	Cusick	Haws	Zylstra	Davies		
vs. San Diego	Carlino	Zylstra	Haws	Austin	Davies		
Washington	Carlino	Zylstra	Haws	Austin	Davies		
Mercer	Carlino	Zylstra	Haws	Austin	Davies		
at Southern Miss	Carlino	Zylstra	Haws	Austin	Davies		
vs. Baylor							
Won-Loss Records	(1)	(2)	(3)	(4)	(5)		
12-6	Carlino	Zylstra	Haws	Sharp	Davies		
2-1	Cusick	Zylstra	Haws	Sharp	Davies		
1-1	Carlino	Cusick	Haws	Austin	Davies		
1-0	Carlino	Cusick	Haws	Sharp	Davies		
1-0	Cusick	Zylstra	Haws	Ambrosino	Davies		
3-2	Carlino	Cusick	Haws	Zylstra	Davies		
1-0	Carlino	Winder	Haws	Zylstra	Davies		
3-1	Carlino	Zylstra	Haws	Austin	Davies		

GAMES PLAYED		
	2012-13	Career
Brandon Davies	35 (24-11)	134 (107-27)
Brock Zylstra	35 (24-11)	118 (91-27)
Tyler Haws	35 (24-11)	70 (54-16)
Craig Cusick	35 (24-11)	70 (50-20)
Nate Austin	35 (24-11)	70 (50-20)
Anson Winder	31 (21-10)	65 (47-18)
Josh Sharp	32 (21-11)	60 (41-19)
Matt Carlino	35 (24-11)	60 (42-18)
Agustin Ambrosino	31 (21-10)	same
Raul Delgado	26 (19-7)	same
Cory Calvert	27 (19-8)	same
lan Harward	23 (16-7)	same
Bronson Kaufusi	19 (13-6)	same

STREAKS		
Streak	12-13	Overall
Current won/loss streak	3 wins	same
At home	2 wins	same
On the road	2 wins	same
On a neutral floor	1 loss	same
At home vs. Nonconference	10 wins	13 wins
At home vs. WCC	1 loss	same
On the road vs. Nonconference	1 win	same
On the road vs. WCC	1 win	same
On a neutral floor vs. Nonconference	2 wins	same
On a neutral floor vs. WCC	1 loss	2 losses
At regular season tournament	2 losses	same
At WCC Tournament	1 loss	2 losses
NCAA Tournament	_	1 loss
At NIT	3 wins	same
Games with a 3-point make	35	545

_			
	<b>GAMES STARTE</b>	D	
		2012-13	Career
	Brandon Davies	35 (24-11)	97 (74-23)
	Tyler Haws	35 (24-11)	68 (52-16)
	Brock Zylstra	32 (22-10)	60 (42-18)
	Matt Carlino	31 (21-10)	55 (39-16)
	Anson Winder	1 (1-0)	16 (13-3)
	Craig Cusick	12 (8-4)	15 (10-5)
	Josh Sharp	22 (15-7)	same
	Nate Austin	6 (4-2)	7 (5-2)
Ī	Agustin Ambrosino	1 (1-0)	same

	LEADS AND DEFICITS, BYU'S BIGGEST							
	halftime lead	25 (twice, last vs. VT, 12/29/12)						
	halftime lead lost in defeat	9 (48-39 vs. USF, 2/9/13)						
	halftime deficit	19 (21-40 at Gonzaga, 1/24/13)						
	halftime deficit erased in victory	11 (20-31 at Pepperdine, 1/31/13)						
	overall lead	44 (92-48 vs. LMU, 1/3/13)						
	margin of victory	41 (92-51 vs. LMU, 1/3/13)						
	margin of defeat	21 (62-83 at Iowa State, 12/1/12)						
	lead lost in defeat	16 (20-4 vs. SMC, 1/16/13)						
	overall deficit	27 (50-77 vs. Florida St., 11/16/12)						
		12 (19-31 vs. Utah, 12/8/12)						
	deficit overcome in victory	12 (32-44 at USF, 1/5/13)						
1		12 (22-34 at Pepperdine, 1/31/13)						

	·		ON RAN	04.48	00.0= ::	70	067	E.M. 1.11	1000.55	505	10.0	10 1	0.4
CAREER				24. Michael Vranes		78-201	.388	5. Marty Haws	1986-90 123	502 4.1	12. Bruce Burton	1960-63	21
Points Name	Years	GP	Points	25. Danny Bower 26. Travis Hansen		77-211 76-206	.365 .370	Blocks			12. Paul Ruffner 15. Fred Roberts	1968-70 1978-82	21 20
I. Jimmer Fredette	2007-11	139	2599		09-10, 12-13			Name	Years	GP Blocks	16. Greg Kite	1979-83	18
2. Danny Ainge	1977-81	118	2467	Tylor Hallo	30 10, 12 10	00 100	.0,0	1. Greg Kite		112 208	16. Steve Kramer	1963-66	18
B. Michael Smith	83-84, 86-89	122	2319	Rebounds				Shawn Bradley	1990-91	34 177	18. Trent Plaisted	2004-08	17
I. Devin Durrant	78-80, 82-84	117	2285	Name	Years	GP Re	ebounds	2. Noah Hartsock	2008-11	129 177	18. Ken Roberts	90-91, 93-96	17
5. Russell Larson	1991-95	129	1885	<ol> <li>Michael Smith</li> </ol>	83-84, 86-89	122	922	<ol><li>Russell Larson</li></ol>	1991-95	100 166	20. Jim Eakins	1965-68	16
6. Fred Roberts	1978-82	119	1841	<ol><li>Kresimir Cosic</li></ol>	1970-73	79	919	<ol><li>Brandon Davies</li></ol>		134 122	20. Tom Gneiting	1984-87	16
7. Jeff Chatman	1984-88	122	1824	2. Alan Taylor	1976-80	110	919	6. Alan Taylor		110 119			
B. Mekeli Wesley	1997-01	115	1740	4. Greg Kite	1979-83	112	847	7. Jeff Chatman		122 107	SEASON		
9. Mark Bigelow	98-99, 01-04	120	1715	5. Fred Roberts	1978-82	119	838	7. Trent Plaisted		103 107	Points Per Game		
10. Brandon David		134	1667	6. Steve Trumbo	1978-82	116	835	9. Lee Cummard	2005-09	131 106	Name	Season GP	
1. Ken Roberts 2. Lee Cummard	90-91, 93-96 2005-09	126 131	1652 1569	<ol> <li>Brandon Davies</li> <li>Russell Larson</li> </ol>	2009-13 1991-95	<b>134</b> 129	<b>835</b> 821	Steals			Jimmer Fredette     Devin Durrant	2010-11 37 1983-84 31	
Jonathan Tavernari		132	1519	9. John Benson	1954-57	78	803	Name	Years	GP Steals	Michael Smith	1988-89 29	
Kresimir Cosic	1970-73	79	1513	10. Mark Handy	1973-77	96	801	1. Jackson Emery		133 249	Danny Ainge	1980-81 32	
5. Jay Cheesman	1973-77	103	1408	11. Bruce Burton	1960-63	78	776	2. Danny Ainge	,	118 195	5. Dick Nemelka	1965-66 25	
6. Roland Minson	1948-51	106	1407	12. Ken Roberts	90-91, 93-96	126	753	3. Marty Haws		123 182	6. Devin Durrant	1982-83 29	
7. Andy Toolson	84-85, 87-90	117	1388	13. Herschel Pedersen	1953-56	73	721	4. Jimmer Fredette		139 167	7. Kresimir Cosic	1971-72 26	
8. Trent Plaisted	2004-08	103	1372	14. Jay Cheesman	1973-77	103	712	<ol><li>Jonathan Tavernari</li></ol>	2006-10	132 165	8. Jimmer Fredette	2009-10 34	751 22.
9. Joe Nelson	1947-50	89	1360	15. Jeff Chatman	1984-88	122	696	<ol><li>Scott Sinek</li></ol>		115 140	9. Timo Saarelainen	1984-85 29	
0. Marty Haws	1986-90	123	1337	16. Lee Cummard	2005-09	131	686	7. Nathan Call		129 138	10. Tyler Haws	2012-13 35	
1. Dick Nemelka	1963-66	78	1299	16. Trent Plaisted	2004-08	103	686	8. Russell Larson		129 131	11. John Fairchild	1964-65 28	
2. Alan Taylor	1976-80	110	1284	18. John Fairchild	1963-65	53	678	8. Brandon Davies		134 131	12. Michael Smith	1987-88 32	
3. Jackson Emery	05-06, 08-11	133	1235	19. Nick Mateljan	1951-54	77	673	10. Lee Cummard		131 129	13. Danny Ainge	1977-78 30	
1. Doug Richards	1971-74	78	1218	20. Jonathan Tavernari	2006-10	132	660	11. Matt Montague		122 124	14. John Fairchild	1963-64 25	
5. Gary Trost	87-88, 90-93	114	1205	21. Kari Liimo	1966-69	76	655 643	12. Randy Reid		125 118	15. Doug Richards	1973-74 26	527 20
6. Eldon Brinley	1927-31	134	1195	22. Devin Durrant	78-80, 82-84	117	617	13. Mark Bigelow		120 116 126 104	Dointo		
7. Noah Hartsock 8. Joe Richey	2008-12 1950-53	134 89	1191 1177	23. Mekeli Wesley	1997-01	115	017	<ol> <li>Ken Roberts</li> <li>Justin Weidauer</li> </ol>	90-91, 93-96 91-92, 95-98	126 104 85 102	Points Name	Season GP	Points Av
9. Randy Reid	1992-96	125	1170	Offensive Rebour	nds			16. Matt Carlino	2011-13	60 100	1. Jimmer Fredette	2010-11 37	
0. Kari Liimo	1966-69	76	1156	Name	Years	GP (	Off Reb	17. Terrell Lyday	1999-01	66 99	2. Devin Durrant	1983-84 31	
	09-10, 12-13		1152	1. Ken Roberts	90-91, 93-96	126	268	18. Mekeli Wesley		115 97	3. Danny Ainge	1980-81 32	
2. Elwood Romney	1929-33	_	1150	2. Russell Larson	1991-95	129	245	19. Robbie Reid	1993-95	64 94	4. Michael Smith	1988-89 29	
3. Doug Howard	1967-70	79	1143	3. Brandon Davies		134	244	20. Scott Runia		110 92	5. Tyler Haws	2012-13 35	
4. Travis Hansen	2000-03	86	1137	4. Trent Plaisted	2004-08	103	231	21. Mike Hall	2003-05	60 89	6. Jimmer Fredette	2009-10 34	751 22.
5. Steve Schreiner	1988-91	93	1128	<ol><li>Gary Trost</li></ol>	87-88, 90-93	114	210	22. Rafael Araujo	2002-04	62 88	<ol><li>Michael Smith</li></ol>	1987-88 32	679 21.
6. Mel Hutchins	47-48, 49-51	95	1123	<ol><li>Lee Cummard</li></ol>	2005-09	131	202	23. Mark Durrant	89-90, 92-95	128 87	8. Devin Durrant	1982-83 29	
7. John Fairchild	1963-65	53	1109	<ol><li>Keena Young</li></ol>	2004-07	188	201	24. Jimmy Balderson		115 85	<ol><li>Michael Smith</li></ol>	1986-87 32	
8. Gary Earnest	1958-61	77	1108					25. Brian Taylor		118 84	10. Timo Saarelainen	1984-85 29	639 22.
9. Terrell Lyday	1999-01	66	1105	Assists				25. Andy Toolson		117 84			
Mark Handy	1973-77	96	1098	Name	Years		Assists	27. Marty Perry	1982-85	85 83	Steals Per Game		
1. Bruce Burton	1960-63	78	1089	Matt Montague     Deany Aires	96-97, 99-02	122	570	28. Bob Capener	81-83, 85-87	97 82	Name	Season GP	
2. Keena Young	2004-07 1976-80	88 110	1068 1051	Danny Ainge     Athan Call	1977-81 86-88, 90-92	118 129	539 528	28. Jeff Chatman		122 82 <b>118 82</b>	Jackson Emery     Jackson Emery	2010-11 37 2009-10 35	
3. Scott Runia 4. Bernie Fryer	1970-00	55	1030	4. Jimmer Fredette	2007-11	139	515	28. Brock Zylstra 31. Fred Roberts		119 81	3. Marty Haws	1989-90 30	
5. Dave Eastis	1958-61	69	1015	5. Marty Haws	1986-90	123	502	32. Devin Durrant		117 77	4. Danny Ainge	1977-78 30	
J. Dave Lastis	1550 01	00	1010	6. Randy Reid	1992-96	125	458	33. Steve Craig		112 76	5. Robbie Reid	1994-95 32	
ree Throw Perc	entage (Min	. 100 at	tempts)	7. Scott Runia	1976-80	110	405	33. Nathan Cooper		122 76	6. Terrell Lyday	1999-00 33	
lame	Years	FTM-FT/		8. Lee Cummard	2005-09	131	372	33. Jared Miller	1990-93	88 76	7. Matt Carlino	2012-13 35	
. Tyler Haws	09-10, 12-13			9. Austin Ainge	2003-07	101	355	36. Austin Ainge		101 75	8. Danny Ainge	1978-79 27	
. Jimmer Fredette	2007-11	627-711	.882	<ol><li>Fred Roberts</li></ol>	1978-82	119	341	37. Brett Applegate	1982-84	60 74	9. Marty Haws	1988-89 29	48 1.6
8. Michael Smith	83-84, 86-89	431-491	.878	<ol><li>Brian Taylor</li></ol>	82-84, 86-88	118	330				<ol><li>Brett Applegate</li></ol>	1983-84 31	51 1.6
. Lee Cummard	2005-09	294-349		<ol><li>Steve Craig</li></ol>	75-76, 78-81	112	329	Steals Per Game					
. Reid, Randy	1992-96	338-407			83-84, 86-89	122	317	Name	Years GP	Steals Avg	Steals		
Mark Heslop	1988-92	101-122			05-06, 08-11	133	312		-06, 08-11 133		Name	Season GP	
Brian Taylor	82-84, 86-88	229-277		15. Scott Sinek	1981-85	115	311	2. Matt Carlino 2			1. Jackson Emery	2010-11 37	
. Nick Sanderson	1991-93	181-219		16. Marty Perry	1982-85	85	299		1977-81 118		Jackson Emery	2009-10 35	
. Gary Batchelor	1960-63	251-304		17. Matt Carlino	<b>2011-13</b>	<b>60</b>	<b>281</b>		1999-01 66	99 1.50	3. Marty Haws	1989-90 30	
O. Scott Runia	1976-80	161-195	.020		90-91, 93-96 78-80, 82-84	126 117	272 268		2003-05 60 1986-90 123	89 1.48 182 1.48	4. Matt Carlino 5. Terrell Lyday	<b>2012-13 35</b> 1999-00 33	
-Point Field Go	als Made			20. Mark Bigelow	98-99, 01-04	120	260	o. Ivially i lavvo	1550-50 123	102 1.40	6. Robbie Reid	1999-00 33	
ame		BFGM-3F0	GAPct		89-90, 92-95	128	258	Wins Played In			7. Danny Ainge	1977-78 30	
. Jimmer Fredette	2007-11	296-752		22. Chris Nikchevich	1982-85	88	250	Name	Years	GP Wins	8. Brett Applegate	1983-84 31	
Jonathan Tavernari	2006-11	265-698			81-83, 85-87	97	235	1. Charles Abouo		141 113	8. Brandon Davies	2011-12 35	
Jackson Emery	05-06, 08-11			24. Robbie Reid	1993-95	64	226	2. Jimmer Fredette		139 112	10. Jimmer Fredette	2008-09 33	
Mark Bigelow		213-559		25. Brandon Davie		134	212	3. Noah Hartsock		134 107	10. Jonathan Tavernar		
Mike Rose	2003-07	163-381			95-96, 98-01	122	208	3. Brandon Davies		134 107			
Lee Cummard	2005-09	153-355	.431	27. Andy Toolson	84-85, 87-90	117	198	<ol><li>Jackson Emery</li></ol>	05-06, 08-11	133 106	SINGLE GAME		
Andy Toolson		141-323		28. Steve Trumbo	1978-82	116	195	6. Jonathan Tavernari	2006-10	132 103	Points		
Nick Sanderson	1991-93	129-350		29. Kevin Santiago	1988-90	59	193				Name	Date, Opponent	
Terrell Lyday	1999-01	127-321		30. Gary Trost	87-88, 90-93	114	186	Double-Doubles			1. Jimmer Fredette	3/11/11, vs. New	
). Mark Heslop	1988-92	126-283		31. Jonathan Tavernari	2006-10	132	182	Name		DDs	2. Jimmer Fredette	12/28/09, at Arizo	
1. Michael Smith	83-84, 86-89				96-97, 98-00	63	171	Kresimir Cosic     John Fairabild	1970-73	47	3. Jimmer Fredette	1/11/11, at Utah	47
2. Randy Reid	1992-96	114-355			77-78, 79-82	106	168	John Fairchild     Alon Toylor	1964-65	38	3. Bob Skousen	12/2/61, UCLA	4
3. Austin Ainge	2003-07	113-281		34. Brian Dignan	1997-99	55 66	157	Alan Taylor     Stove Trumbo	1976-80	34	5. Jimmer Fredette	3/11/10, vs. TCU	4: ioo 4:
4. Nathan Call	86-88, 90-92			34. Ben Murdock	2006-08	66 115	157 154	Steve Trumbo     Michael Smith	1978-82	30	Dave Eastis     Immer Fredette	2/5/60, New Mexi	
5. Jimmy Balderson 6. Todd Christensen	01-02, 04-07 95-96, 98-00			36. Mekeli Wesley 37. Travis Hansen	1997-01 2000-03	115 86	154 150	<ol> <li>Michael Smith</li> <li>Brett Applegate</li> </ol>	83-84, 86-89 1982-84	29 28	7. Jimmer Fredette 8. Jimmer Fredette	1/26/11, San Dieg 1/22/11, at Colora	
5. lodd Gillstellsell 7 <b>. Brock Zylstra</b>				or. Havis Hallsell	2000-03	00	150	7. Russell Larson	1902-04	27	8. Tyler Haws	1/22/11, at 001018	
3. Robbie Reid	1993-95	96-265		Assists Per Game	•			8. Jay Cheesman	1973-77	26	oyioi Havva	,, v3.	
9. Matt Carlino	<b>2011-13</b>	90-200 <b>92-277</b>		Name	; Years Gi	P Δet	t Avg	9. Rafael Araujo	2002-04	24			
D. Mekeli Wesley	1997-01	91-257		1. Matt Carlino 2			1 4.68	9. Kari Liimo	1966-69	24			
							4.67			24			
1. Sam Burgess	04-05, 06-08	81-196	.413	<ol><li>Matt Montague 96</li></ol>	-91,99-02 12		4.07	9. Brandon Davies	2009-13	24			
	04-05, 06-08 1991-95	81-196 80-245			-97, 99-02 12 1977-81 11			12. Mark Handy	1973-77	22			

## BYU BASKETBALL

BYU'S RECORD WHEN Venue	2012-13	Under Rose
Overall	24-11	209-65
Home	15-3	117-11
Away	7-5	63-35
Neutral	2-3	29-19
Lead at the half/end of game	2012-13	Under Rose
BYU leads at the half	19-4	176-19
Opponent leads at the half	5-7	28-42
Score tied at the half	0-0	5-4
BYU leads w/5 min left	23-2	198-7
Opponent leads w/5 min left	1-9	9-57
Score tied w/5 min left	0-0	2-1
BYU leads w/1 min left	24-0	204-0
Opponent leads w/1 min left	0-10	3-61
Score tied w/1 min left	0-1	2-4
Game goes into overtime	0-0	6-3
BYU scores	2012-13	Under Rose
100-plus points	0-0	9-0
		36-0
90-99 points	6-0	
80-89 points	10-1 6-1	67-7
70-79 points		75-20
60-69 points	2-8	19-32
60 or less points	0-1	3-6
Opponent scores	2012-13	Under Rose
100-plus points	0-0	1-0
90-99 points	0-1	3-6
80-89 points	0-3	9-22
70-79 points	8-6	39-31
60-69 points	11-1	93-6
50-59 points	5-0	47-0
50 or less points	0-0	18-0
BYU double figure scorers	2012-13	Under Rose
One player in double figures	0-0	1-4
Two players in double figures	2-4	24-18
Three players in double figures	15-4	83-29
Four players in double figures	6-2	69-12
Five players in double figures	1-1	26-2
Six players in double figures	0-0	6-0
Shooting and rebounding	2012-13	Under Rose
BYU shoots 50% or better	11-2	92-9
Opponent shoots 50% or better	1-4	13-25
BYU outshoots opponent	20-3	171-13
Opponent outshoots BYU	4-8	37-50
Teams shoot equal FG%	0-0	1-2
BYU outrebounds opponent	20-3	160-16
Opponent outrebounds BYU	3-8	40-46
BYU, opponent tie in rebounds	1-0	9-3
Wins, losses and rest	2012-13	Under Rose
Coming off a win	15-8	155-53
Coming off a loss	9-3	54-12
Two-plus days between games	17-8	179-51
One day between games	7-2	21-4
Playing the next day	0-1	9-10
Days	2012-13	Under Rose
Monday	1-0	3-0
Tuesday	4-0	32-3
Wednesday	3-1	48-11
Thursday	4-4	21-15
Friday	1-3	21-7
	11-3	84-29

BYU'S RECORD WHEN						
On television	2012-13	Under Rose				
All games on TV	24-10	173-58				
On BYUtv	16-2	52-6				
On ESPN	1-0	1-1				
On ESPN2	0-4	2-10				
On ESPNU	4-2	9-3				
On ESPNEWS	1-0	1-0				
On TWC/Root Sports	2-0	2-0				
On truTV	0-2	1-2				
On CBS	0-0	4-5				
Top 25	2012-13	Under Rose				
vs. a top 25 opponent	0-3	8-19				
as a top 25 team	0-0	57-16				
Months	2012-13	Under Rose				
November	5-2	38-8				
December	5-2	49-13				
January	7-2	49-17				
February	3-4	45-11				
March	4-1	28-16				
Margin of victory/defeat	2012-13	Under Rose				
1-4 points	5-2	21-14				
5-9 points	0-3	35-16				
10-15 points	4-3	51-20				
16-19 points	8-1	27-11				
20-29 points	4-2	46-4				
30-39 points	2-0	18-0				
40-49 points	1-0	7-0				
50+ points	0-0	4-0				

DUNKS		
	2012-13	Career
Brandon Davies	29	86
Nate Austin	7	11
Brock Zylstra	2	4
Tyler Haws	5	7
Josh Sharp	10	11
Anson Winder	1	2
Raul Delgado	1	1
Matt Carlino	1	1
BYU	56	
Opponents	43	

FREE TH	ROW	STREAKS
Haws	50	2/13/10 - 11/9/12
Haws	26	12/8/12 - 12/29/12
Haws	21	2/28/13 - 3/8/13
Haws	19	11/21/12 - 11/28/12
Haws	15	11/9/12 - 11/17/12
Haws	15	1/16/13 - 1/24/13
Haws	14	12/29/12 - 1/5/13
Haws	14	3/8/13 - 3/27/13
Davies	12	11/21/12 - 11/28/12
Davies	12	2/16/13 - 2/21/13
Haws	12	2/7/13 - 2/16/13
Haws	12	2/19/13 - 2/21/13
Carlino	12	1/26/13 - 2/9/13
Sharp	11	1/24/13 - 3/2/13
Zylstra	11	3/13/12 - 11/24/12

LATE GAME FREE THROWS							
Player	5:00-2:00	2:00-0:00					
Brandon Davies	19-27 (.704)	5-6 (.833)					
Matt Carlino	7-9 (.778)	11-15 (.733)					
Tyler Haws	16-17 (.941)	16-17 (.941)					
Craig Cusick	0-0 (.000)	6-10 (.600)					
Anson Winder	2-3 (.667)	5-10 (.500)					
Josh Sharp	1-2 (.500)	0-0 (.000)					
Ian Harward	0-0 (.000)	1-2 (.500)					
Agustin Ambrosino	0-0 (.000)	3-7 (.429)					
Cory Calvert	1-2 (.500)	2-4 (.500)					
Raul Delgado	0-0 (.000)	2-2 (1.000)					
Nate Austin	0-1 (.000)	1-2 (.500)					
Brock Zylstra	3-4 (.750)	1-2 (.500)					
Totals	49-65 (.754)	53-77 (.688)					
Under Rose	482-667 (.723)	618-819 (.755)					





2012-13 SCOR	ING BY I	HALF (	BYU-OP	PONENT	Γ)							
Opponent	1st half	Margin	FG %	2nd half	Margin	FG %	OT	Margin	FG %	Final	Margin	FG %
TENNESSEE STATE	34-28	+6	48.3-38.5	47-38	+9	<b>61.5</b> -31.0			_	81-66	+15	54.5-33.8
GEORGIA STATE	44-26	+18	58.1-26.5	36-36	0	44.8-45.2	_	_	_	80-62	+18	51.7-35.4
vs. Florida State	35-44	-9	36.1-60.0	35-44	-9	30.8-56.0	_	I —	_	70-88	-18	33.3-58.0
vs. Notre Dame	32-31	+1	42.3-35.5	36-47	-11	40.6-63.6	_	_	_	68-78	-10	38.1-52.1
UTSA	48-28	+20	55.9-39.3	33-34	-1	46.2-39.4	_	_	_	81-62	+19	51.7-39.3
CS NORTHRIDGE	46-40	+6	42.4-46.4	41-35	+6	51.6-38.9	_	_	_	87-75	+12	46.9-42.2
vs. Montana	42-31	+11	<b>62.5</b> -48.0	43-29	+14	44.1-29.2	_	_	_	85-60	+25	51.7-38.8
at Iowa State	37-48	-11	42.4-51.7	25-35	-10	31.3-44.8	_	_	_	62-83	-21	36.9-48.3
UTAH	26-35	-9	29.0-46.4	35-23	+12	33.3- <b>25.0</b>	_	_	_	61-58	+3	31.1-36.5
at Weber State	36-26	+10	48.0-40.7	42-42	0	58.6-48.3	_	_	_	78-68	+10	53.7-44.6
EASTERN NM	44-29	+15	48.6-37.5	51-33	+18	58.3-35.3	_	_	_	95-62	+33	53.5-36.4
at Baylor	31-40	-9	41.9-41.4	33-39	-6	35.5-48.4	_	_	_	64-79	-15	38.7-45.0
NORTHERN ARIZONA	48-23	+25	52.8-30.0	36-31	+5	39.4-43.3	_	_	_	84-54	+30	46.4-36.7
vs. Virginia Tech	<b>56</b> -31	+25	60.0-30.3	41-40	+1	36.6-46.7	_	_	_	<b>97</b> -71	+26	46.5-38.1
LMU	35- <b>20</b>	+15	43.3- <b>23.5</b>	<b>57</b> -31	+26	55.9-38.7	_	_	_	92- <b>51</b>	+41	50.0- <b>30.8</b>
at San Francisco	37-46	-9	43.8-61.5	43-30	+13	54.8-40.0	_	_	1	80-76	+4	49.2-50.0
PEPPERDINE	30-35	-5	28.1-50.0	46- <b>16</b>	+30	58.1-27.3	_	_	_	76-51	+25	42.9-39.6
at Santa Clara	41-32	+9	53.1-41.4	42-31	+9	54.2-36.1	_	_	_	82-64	+18	53.6-38.5
SAINT MARY'S	34-27	+7	53.6-35.5	35-43	-8	52.2-48.3	_	_	1	69-70	-1	52.9-41.7
SAN DIEGO	43-31	+12	48.5-36.0	31-26	+5	41.4-37.5	_		_	74-57	+17	45.2-36.7
at Gonzaga	21-40	-19	25.8-51.7	42-43	-1	46.4-63.6	_	_	1	63-83	-20	35.6-56.9
at Portland	39-29	+10	51.7-48.0	46-38	+8	51.6-45.8	_	_	_	85-67	+18	51.7-46.9
at Pepperdine	20-31	-11	31.3-39.3	43-30	+13	53.6-45.8				63-61	+2	41.7-42.3
SANTA CLARA	47-46	+1	55.6-44.1	49-33	+16	60.6-31.0	_	_	_	96-79	+17	58.3-38.1
at San Diego	36-40	-4	51.7-48.5	32-34	-2	33.3-52.2				68-74	-6	41.9-50.0
SAN FRANCISCO	48-39	+9	48.6-45.2	39-60	-21	35.5-72.0	_	_	-	87-99	-12	42.4-57.1
PORTLAND	46-25	+21	60.7-33.3	40-47	-7	58.6-60.0		_	_	86-72	+14	<b>59.6</b> -46.7
UTAH STATE	41-32	+9	45.8-44.0	29-36	-7	26.7-44.4			_	70-68	+2	35.2-44.2
at Saint Mary's	32-28	+4	59.1-34.6	25-36	-11	42.1-37.5	_	_	_	57-64	-7	51.2-36.0
GONZAGA	31-35	-4	35.3-37.0	34-35	-1	37.9-46.2	_	_	-	65-70	-5	36.5-41.5
at LMU	34-28	+6	45.2-35.5	39-42	-3	43.8-41.9	_	_	_	73-70	+3	44.7-38.7
vs. San Diego	28-35	-7	35.5-38.2	41-37	+4	55.6-52.6	_	_	_	69-72	-3	44.8-43.4
WASHINGTON	33-35	-2	33.3-37.5	<b>57</b> -44	+13	58.3-45.7	_	_		90-79	+11	47.0-41.8
MERCER	44-35	+9	48.3-51.9	46-36	+10	44.1-37.1	_	_		90-71	+19	46.0-43.5
at Southern Miss	40-29	+11	42.4-33.3	39-33	+6	46.9-33.3	_	_	1	79-62	+17	44.6-33.3
vs. Baylor												
Season Totals	37.7-33.1	+4.6	45.4-41.0	39.7-36.2	+3.4	46.2-43.1	_	_	_	77.3-69.3	+8.0	45.8-42.0

<sup>\*</sup> Superlatives in bold

2012-13 OFFE	<b>NSIVE T</b>	RENDS	(BYU-0	<b>PPONE</b>	NT)							
Opponent	Pts/F	Paint	Pts 0	ff TO	2nd Cha	ance Pts	Fastbre	eak Pts	Benc	h Pts	Big Run	Big Lead
TENNESSEE STATE	40-18	+22	17-17	0	2-11	-9	18-2	+16	16-13	+3	9-0/7-0	19/5
GEORGIA STATE	42-24	+18	20-15	+5	7-8	-1	14-4	+10	7-6	+1	16-0/9-0	29/-
vs. Florida State	25-34	-9	15-20	-5	15-6	+9	15-4	+11	18-37	-19	12-0/13-0	-/27
vs. Notre Dame	28-30	-2	13-8	+5	<b>19</b> -4	+15	4-4	0	16-10	+6	7-0/12-0	7/10
UTSA	34-22	+12	15-9	+6	11-5	+6	12-2	+10	24-6	+18	8-0/7-0	23/2
CS NORTHRIDGE	42-32	+10	14-13	+1	13-17	-4	16-0	+16	22-16	+6	12-0/8-0	12/4
vs. Montana	32-16	+16	<b>26</b> -7	+19	9-7	+2	4-0	+4	19-18	+1	12-0/6-0	25/-
at Iowa State	30-32	-2	13-21	-8	8-12	-4	4-4	0	25-19	+6	5-0/12-0	2/22
UTAH	18-22	-4	13-6	+7	9-8	+1	4-0	+4	26-23	+3	6-0/7-0	3/12
at Weber State	36-30	+6	14-18	-4	6-6	0	0-0	0	14-22	-8	8-0/9-0	15/2
EASTERN NM	45-22	+23	15-11	+4	11-12	-1	17-2	+15	<b>43</b> -28	+15	10-0/9-0	37/2
at Baylor	42-34	+8	16-14	+2	12-15	-3	0-4	-4	9-15	-6	9-0/12-0	11/23
NORTHERN ARIZONA	40-18	+22	18-6	+12	11-8	+3	15-6	+9	28-19	+9	<b>18-0</b> /12-0	38/2
vs. Virginia Tech	40-30	+10	14-10	+4	18-10	+8	7-6	+1	17-27	-10	9-0/12-0	32/-
LMU	36-18	+18	19-8	+11	9-2	+7	12-4	+8	28-19	+9	16-0/8-0	<b>44</b> /6
at San Francisco	34-28	+6	19-13	+6	12-3	+9	2-0	+2	8-12	-4	9-0/9-0	6/12
PEPPERDINE	26-22	+4	23-2	+21	14-10	+4	16-0	+16	15-15	0	12-0/8-0	25/9
at Santa Clara	36-26	+10	18-10	+8	14-9	+5	4-0	+4	12-8	+4	<b>18-0</b> /6-0	21/2
SAINT MARY'S	20-22	-2	7-13	-6	10-4	+6	8-4	+4	9-16	-7	9-0/7-0	16/6
SAN DIEGO	32-18	+14	17-0	+17	11-3	+8	16-2	+14	8-9	-1	8-0/6-0	19/5
at Gonzaga	28-42	-14	19-17	+2	13-12	+1	6-5	+1	17-10	+7	7-0/12-0	-/23
at Portland	36-24	+12	24-4	+20	11-10	+1	8-4	+4	11-20	-9	7-0/5-0	21/-
at Pepperdine	26-20	+6	21-9	+12	11-4	+7	4-10	-6	10-17	-7	9-0/6-0	4/12
SANTA CLARA	<b>50</b> -20	+30	17-11	+6	15-15	0	<b>20</b> -4	+16	20-17	+3	9-0/5-0	23/3
at San Diego	38-32	+6	23-15	+8	2-7	-5	8-4	+4	12-15	-3	8-0/7-0	8/11
SAN FRANCISCO	32-28	+4	12-13	-1	6-5	+1	0-2	-2	24-49	-25	9-0/12-0	15/16
PORTLAND	34-24	+10	14-8	+6	6-9	-3	6-6	0	6-34	-28	10-0/8-0	24/-
UTAH STATE	14-28	-14	18-14	+4	12-15	-3	5-6	-1	10-14	-4	10-0/8-0	11/2
at Saint Mary's	33-16	+17	9-12	-3	4-9	-5	3-0	+3	9-24	-15	6-0/7-0	7/7
GONZAGA	22-30	-8	7-12	-5	19-16	+3	2-4	-2	7-18	-11	5-0/4-0	-/11
at LMU	18-20	-2	3-22	-19	10-13	-3	0-2	-2	16-15	+1	8-0/7-0	15/6
vs. San Diego	32-28	+4	8-15	-7	8-7	+1	0-6	-6	6-13	-7	6-0/7-0	2/11
WASHINGTON	32-30	+2	13-11	+2	7-9	-2	12-2	+10	5-20	-15	9-0/7-0	11/3
MERCER	26-30	-4	20-10	+10	23-13	+10	4-4	0	4-9	-5	11-0/10-0	21/3
at Southern Miss	18-30	-12	4-9	-5	19-15	+4	4-2	+2	0-8	-8	12-0/7-0	21/5
vs. Baylor												
Season Totals	1113-904	+209	538-403	+135	387-319	+68	270-109	+161	521-621	-100		
Times Led, Record (W/L/T)	19-5/5	-6/0-0	20-4/3	-7/1-0	14-7/8	3-4/2-0	18-5/3	3-4/3-2	12-3/1	1-8/1-0		
Under Rose (W/L/T)	137-23/6	1-40/10-2	163-23/3	9-40/7-2	130-24/66	6-38/13-3	148-31/40	-22/21-12	117-29/8	6-35/6-1		
* Cuparlativas in hald												

<sup>\*</sup> Superlatives in bold



## 2012-13 WCC Standings (as of 3/27/13)

	Overall	Pct	WCC	Pct
Gonzaga	31-3	.914	16-0	1.000
Saint Mary's	28-6	.824	14-2	.875
BYU	24-11	.686	10-6	.625
Santa Clara	24-11	.686	9-7	.562
San Francisco	15-16	.484	7-9	.438
San Diego	16-18	.471	7-9	.438
Pepperdine	12-18	.400	4-12	.250
Portland	11-21	.344	4-12	.250
Loyola Marymount	11-23	.324	1-15	.062

## 2012-13 All-WCC Team

Player	School	Yr.	Pos.
Brandon Davies	BYU	Sr.	F
Matthew Dellavedova	Saint Mary's	Sr.	G
Cole Dickerson	San Francisco	Jr.	F
Kevin Foster	Santa Clara	Sr.	G
Elias Harris	Gonzaga	Sr.	F
Tyler Haws	BYU	So.	G
Anthony Ireland	Loyola Marymount	Jr.	G
Kelly Olynyk	Gonzaga	Jr.	F
Kevin Pangos	Gonzaga	So.	G
Marc Trasolini	Santa Clara	Sr.	F

## WCC Players of the Week

Nov. 12	Kevin Foster, Santa Clara
Nov. 19	Johnny Dee, San Diego
Nov. 26	Elias Harris, Gonzaga
Dec. 3	Cole Dickerson, San Francisco
Dec. 10	Johnny Dee, San Diego
Dec. 17	Brandon Davies, BYU
Dec. 24	Marc Trasolini, Santa Clara
Dec. 31	Tyler Haws, BYU
Jan. 7	Kelly Olynyk, Gonzaga
Jan. 14	Tyler Haws, BYU
Jan. 21	Kevin Foster, Santa Clara
Jan. 28	Beau Levesque, Saint Mary's
Feb. 4	Matt Carlino, BYU
Feb. 11	De'End Parker, San Francisco
Feb. 18	Kelly Olynyk, Gonzaga
Feb. 25	Matthew Dellavedova, Saint Mary's
March 4	Cole Dickerson, San Francisco

## 2012-13 WCC Preseason Poll

Te	am (First Place Votes)	Points
1.	Gonzaga (7)	63
2.	BYU (1)	55
3.	Saint Mary's (1)	52
4.	Loyola Marymount	37
5.	San Diego	36
6.	Santa Clara	35
7.	San Francisco	19
8.	Portland	15
9.	Pepperdine	12

## 2012-13 Preseason All-WCC Team

Player	School	Yr.	Pos.
Gary Bell, Jr.	Gonzaga	So.	G
Brandon Davies	BYU	Sr.	F
Johnny Dee	San Diego	So.	G
Matthew Dellavedova	Saint Mary's	Sr.	G
Sam Dower	Gonzaga	Jr.	С
Kevin Foster	Santa Clara	Sr.	G
Elias Harris	Gonzaga	Sr.	F
Stephen Holt	Saint Mary's	Jr.	G
Anthony Ireland	Loyola Marymount	Jr.	G
Kevin Pangos	Gonzaga	So.	G

TEAM		
WCC Stats (3/28/13)	All	Conf
Scoring Offense	1	2
Scoring Defense	9	4
Scoring Margin	3	3
FT Percentage	1	6
FG Percentage	3	2
FG Percentage Defense	4	3
3FG Percentage	7	3
3FG Percentage Defense	3	4
3-Point FG Made/Game	6	6
Rebounding Offense	1	3
Rebounding Defense	9	4
Rebounding Margin	3	3
Blocked Shots	6	9
Assists	1	2
Steals	1	1
Turnover Margin	3	3
Assist/Turnover Ratio	2	2
Offensive Rebounds	1	6
Defensive Rebounds	1	2
Defensive Reb Pct	2	2
Offensive Reb Pct	6	6
NCAA Stats (3/28/13)	Rank	Actual

Offensive Reb Pct	6	6
NCAA Stats (3/28/13)	Rank	Actual
Won-Lost Percentage	57	68.6
Scoring Offense	11	77.3
Scoring Defense	244	69.3
Scoring Margin	51	8.0
Field-Goal Percentage	54	45.8
Field-Goal Pct Defense	137	42.0
3-Point Field Goals/Game	185	5.9
3-Point Field-Goal Pct	158	34.1
3-Point FG Defense	145	33.1
Free-Throw Percentage	63	72.8
Rebound Margin	65	3.8
Assists Per Game	9	16.2
Assist Turnover Ratio	20	1.34
Blocked Shots Per Game	284	2.4
Steals Per Game	40	8.2
Turnovers Per Game	67	12.0
Turnover Margin	64	1.9
Personal Fouls Per Game	249	18.7

INDIVIDUAL				
WCC (3/28/13)	Top BYU player - All	Rank	Top BYU player - Conf	Rank
Scoring	Tyler Haws	1	Tyler Haws	1
Rebounding	Brandon Davies	3	Brandon Davies	2
FG Percentage	Brandon Davies	5	Brandon Davies	6
Assists	Matt Carlino	5	Matt Carlino	4
FT Percentage	Tyler Haws	2	Tyler Haws	4
Steals	Matt Carlino	3	Matt Carlino	1
3FG Percentage	Tyler Haws	13	Craig Cusick	1
3FG Made/Game	Matt Carlino	10	Matt Carlino	11
Blocked Shots	Brandon Davies	7	Austin, Davies	T14
Assist/TO Ratio	Matt Carlino	7	Matt Carlino	6
Offensive Rebounds	Austin, Davies	10	Josh Sharp	9
Defensive Rebounds	Brandon Davies	3	Brandon Davies	2
Minutes Played	Tyler Haws	3	Tyler Haws	2

NCAA Stats (3/28/13)	BYU Player	Rank	Actual
Points Per Game	Tyler Haws	9	21.6
	Brandon Davies	55	17.8
Field Goal Percentage	Brandon Davies	61	52.6
	Tyler Haws	103	48.0
Free Throw Percentage	Tyler Haws	22	87.3
Rebounds Per Game	Brandon Davies	98	8.1
Assists Per Game	Matt Carlino	85	4.7
Steals Per Game	Matt Carlino	86	1.83
Assist/Turnover Ratio	Matt Carlino	144	1.71
Double-Doubles	Brandon Davies	42	11

Е	BYU BASKETBALL ROSTER AND CAREER HIGHS								
No	o. Name	Pos.	Ht.	Wt.	Yr.	Hometown (Previous School)	Pronunciations		
0	Brandon Davies	F	6-9	235	Sr.	Provo, Utah (Provo HS)	A CLICTINI ANADDOCINO	ANSON WINDER	
1	Raul Delgado	G	6-2	195	Jr.	Chihuahua, Mexico (Western Neb. CC)	AGUSTIN AMBROSINO AH-go-steen ahm-bro-	ANSON WINDER  AN-sun WINE-der	
2	Craig Cusick	G	6-2	185	Sr.	Orem, Utah (Utah)	SEE-no	7 (14 Sail Will aci	
3	Tyler Haws	G	6-5	200	So.	Alpine, Utah (Lone Peak HS)		BROCK ZYLSTRA	
5	Agustin Ambrosino	F	6-8	225	Jr.	Cordoba, Argentina (Salt Lake CC)	MATT CARLINO	ZIL-stra	
10	Matt Carlino	G	6-2	175	So.	Scottsdale, Ariz. (Bloomington South HS)	car-LEE-no		
12	Josh Sharp	F	6-7	185	So.	Highland, Utah (Utah)	. RAUL DELGADO	TERRY NASHIF	
13	Brock Zylstra	G	6-6	210	Sr.	La Verne, Calif. (Bonita HS)	rah-OOL del-GAH-doh	NASH-if	
20	Anson Winder	G	6-3	195	So.	Las Vegas, Nev. (Bishop Gorman HS)			
23	Cory Calvert	G	6-3	185	Fr.	Parker, Colo. (Chaparral HS)	IAN HARWARD	ROBERT RAMOS	
30	Cooper Ainge	G	6-0	175	Fr.	Wellesley, Mass. (Wellesley HS)	HAR-word	RAY-mus	
33	Nate Austin	F	6-10	230	So.	Alpine, Utah (Lone Peak HS			
42	lan Harward	С	6-11	215	Fr.	Orem, Utah (Orem HS)			
44	Bronson Kaufusi	F	6-7	260	Fr.	Provo, Utah (Timpview HS)			
		0.11		1000					

Head Coach: Dave Rose, 8th year (Houston, 1983)

Assistant Coaches: Terry Nashif (BYU, 2005); Tim LaComb (Utah, 2006); Mark Pope (Kentucky, 1996)

Director of Basketball Operations: Mike Hall (BYU, 2005)

Coordinator of Player Development: Garrett Faucette (BYU, 2008)

Team Trainer: Robert Ramos (BYU, 1995)

201	2-13 SEASON ANI	D CAREE	R HIGHS		
#	Player		Points	Rebounds	Assists
0	Brandon Davies	Season: Career:	33 at Weber State same	17 at Baylor 22 vs. San Diego (11-12)	8 vs. San Diego-WCC same
1	Raul Delgado	Season: Career:	11 vs. NAU same	6 vs. ENMU same	3 vs. ENMU same
2	Craig Cusick	Season: Career:	12 vs. San Francisco 12, 3 times, last vs. USF (12-13)	8 vs. UTSA same	7 vs. Portland 8 vs. Weber State (11-12), vs. Iona (11-12)
3	Tyler Haws	Season: Career:	42 vs. Virginia Tech same	9 vs. FSU, vs. LMU 11, twice, last at UTEP (09-10)	5 vs. GSU, vs. FSU, vs. SCU 6 vs. Idaho State (09-10)
5	Agustin Ambrosino	Season: Career:	14 vs. ENMU same	8 vs. ENMU same	2 vs. UTSA, vs. ENMU, vs. NAU same
10	Matt Carlino	Season: Career:	28 vs. Santa Clara 30 at San Francisco (11-12)	7 at USF, vs. USD-WCC, vs. Wash. 7, 5 times, last vs. Washington (12-13)	10 vs. TSU 11 vs. Buffalo (11-12)
12	Josh Sharp	Season: Career:	14 at Gonzaga, vs. Santa Clara same	12 vs. LMU same	2, 5 times, last at San Diego 3 vs. Longwood (11-12)
13	Brock Zylstra	Season: Career:	23 at Southern Miss 26 vs. Buffalo (11-12)	10 at Southern Miss same	6 vs. Pepperdine same
20	Anson Winder	Season: Career:	10 at Santa Clara 20 vs. Buffalo (11-12)	4 at USC, vs. SMC, vs. USU 6 at San Francisco (11-12)	3 vs. ENMU, vs. Portland 9 vs. Northern Arizona (11-12)
23	Cory Calvert	Season: Career:	10 vs. ENMU same	3 vs. Virginia Tech same	3 vs. Washington same
33	Nate Austin	Season: Career:	9 at Gonzaga 15 vs. Weber State (11-12)	9 vs. San Diego 10 at Gonzaga (11-12)	4 vs. ENMU same
42	lan Harward	Season: Career:	7 vs. Notre Dame same	5 vs. Virginia Tech same	1 vs. Montana same
44	Bronson Kaufusi	Season: Career:	5 vs. San Francisco same	6 at LMU same	1 at Pepperdine same

GEOGRAPHIC BREAKDOWN	
Argentina	Agustin Ambrosino
Mexico	Raul Delgado
Arizona	Matt Carlino
California	Brock Zylstra
Colorado	Cory Calvert
Massachusetts	Cooper Ainge
Nevada	Anson Winder
Utah	Nate Austin, Brandon Davies, Craig Cusick, Ian Harward, Tyler Haws, Josh Sharp

CLASS BREAKDOWN								
Seniors	Juniors	Sophomores	Freshmen					
Craig Cusick Brandon Davies Brock Zylstra	Agustin Ambrosino Raul Delgado	Nate Austin Matt Carlino Tyler Haws Josh Sharp Anson Winder	Cooper Ainge* Cory Calvert Ian Harward					
*Redshirting in 2012-13								

BYU BASKETBALL DAVE ROSE

## **CAREER HIGHLIGHTS**

- 209-65 overall record (second all-time at BYU in wins) for a BYU record .763 winning percentage
- With 185 victories through first seven seasons is fourth all-time for best career starts by wins in NCAA history
- · With 159 victories through first six seasons is tied for third all-time for best career starts by wins in NCAA history
- Fourth among active coaches in career winning percentage, behind Roy Williams, Mark Few and John Calipari and ahead of Thad Matta and Mike Krzyzewski
- · Four Mountain West Conference regular season titles, a BYU and MWC record
- Three-time MWC Coach of the Year (2006, 2007, 2011)
- Two-time USBWA District VIII Coach of the Year (2006, 2011)
- · Naismith Coach of the Year Finalist in 2011
- · Finalist for the Clair Bee Award in 2010
- · Honorable Mention for National Coach of the Year by Scout.com (2006)
- Six-consecutive trips to the NCAA Tournament, a BYU record
- · Six-consecutive 25-win seasons, a BYU record
- BYU basketball has 11 25-win seasons in its 110-year history and Rose has been the head coach of six
  of those teams
- Holds top two spots for wins in a season in BYU history with 32 in 2010-11 and 30 in 2009-10
- · Only BYU coach to win at least 20 games in each of his first seven seasons
- Took BYU to the Sweet 16 in 2011 for the first time since 1981
- Coached Jimmer Fredette, the 2011 Consensus National Player of the Year (received the Wooden Award, Naismith Trophy, Oscar Robertson Trophy and other national awards)

## **COACHING EXPERIENCE**

- BYU Head Coach (2005-present)
- BYU Associate Head Coach (2000-2005)
- BYU Assistant Coach (1997-2000)
- Dixie State Head Coach (1990-1997)
- Dixie State Assistant Coach (1987-1990)
- · Assistant coach at Pine View High School (1986-87)
- · Head coach at Millard High School (1983-86)

## **SERVICE**

- A member of the National Coaches vs. Cancer Council that includes Mike Krzyzewski (Duke), Roy Williams (North Carolina), Jim Boeheim (Syracuse) and Mike Brey (Notre Dame)
- · Assisting with the Hope Lodge, a facility to be constructed in Salt Lake City to house families of cancer patients
- NABC Game Pillar Award for Service in 2008
- 63rd recipient of the Dale Rex Memorial Award
- Honorary Chair of the Children with Cancer Christmas Foundation
- Was the first coach in the state of Utah to participate in the American Cancer Society's nationwide Coaches vs. Cancer campaign
- Lobbied before Congress for more funding for cancer research in September 2010

## **EDUCATION**

• Houston (1983, B.A.)

## PLAYING CAREER

- · Played baseball and basketball at Dixie State College
- Played for Houston from 1980-83 (played in 1980-81 and 82-83, redshirted in 1981-82)
- Co-Captain on the famous "Phi-Slamma Jamma" team that featured Hakeem (then Akeem) Olajuwon and Clyde Drexler
- · Helped Houston achieve a No. 1 ranking and reach the national championship game in 1983

## мізвіли

· Manchester England (1977-79)

## PERSONAL/FAMILY

- · Wife: Cheryl
- · Children: Daughter Chanell and husband Brock Reichner, son Garrett and wife Brooke, daughter Taylor
- · Dave and Cheryl Rose have seven grandchildren

ROSE <sup>2</sup>	S BYU	COACH	HING LE	EDGER								
Season	Overall	Pct.	Home	Pct.	Away	Pct.	Neutral	Pct.	Conf.	Pct.	Tourney	NCAA/NIT
05-06	20-9	.690	14-1	.933	5-7	.417	1-2	.500	12-4	.750	0-1	0-1 NIT
06-07	25-9	.735	17-0	1.000	6-7	.462	2-2	.500	13-3	.813	2-1	0-1 NCAA
07-08	27-8	.771	16-0	1.000	9-3	.615	3-3	.500	14-2	.875	2-1	0-1 NCAA
08-09	25-8	.758	14-2	.875	8-5	.750	2-3	.400	12-4	.750	1-1	0-1 NCAA
09-10	30-6	.833	15-1	.938	10-4	.714	5-1	.833	13-3	.813	1-1	1-1 NCAA
10-11	32-5	.865	13-1	.929	10-1	.909	9-3	.750	14-2	.875	2-1	2-1 NCAA
11-12	26-9	.743	13-3	.813	8-3	.727	5-3	.625	12-4	.750	1-1	1-1 NCAA
12-13	24-11	.686	15-3	.833	7-5	.583	2-3	.400	10-6	.625	0-1	3-0 NIT
Totals	209-65	.763	117-11	.914	63-35	.643	29-19	.604	100-28	.781	9-8	7-7



Scan to view Rose's profile on BYUcougars.com



TOP CAREER START BASED ON CURRENT NUMBER OF YEARS (THROUGH 2011-12)						
Coach, School	Yrs.	W	L	Pct.		
Steve Prohm, Murray State	1	31	2	.939		
Andy Toole, Robert Morris	2	44	25	.638		
Shaka Smart, VCU	3	84	28	.750		
John Groce, Illinois	4	85	56	.603		
Brad Stevens, Butler	5	139	40	.777		
Anthony Grant, Alabama	6	139	64	.685		
Dave Rose, BYU	7	185	54	.774		
Sean Miller, Arizona	8	189	82	.697		
Jamie Dixon, Pittsburgh	9	238	77	.756		
Mike Anderson, Arkansas	10	218	112	.661		
Randy Bennett, Saint Mary's	11	235	118	.666		
Thad Matta, Ohio State	12	323	96	.771		
Mark Few, Gonzaga	13	342	90	.792		
Bruce Weber, Kansas State	14	313	155	.669		
Mark Gottfried, NC State	15	303	167	.645		

BEST CAREER STARTS BY WINS, 7 SEASONS							
Coach, School	Date	W	L	Pct.			
Mark Few, Gonzaga	2000-06	188	41	.821			
Jamie Dixon, Pittsburgh	2004-10	188	54	.777			
Everett Case, NC State	1947-53	187	45	.806			
Dave Rose, BYU	2006-12	185	54	.774			
Roy Williams, Kansas	1989-95	184	51	.783			
Thad Matta, Butler, Xavier, OSU	2001-07	183	53	.775			
Larry Brown, UCLA & Kansas	1980-81, 84-88	172	60	.741			

RO	SE'S MIL	ESTONE VICTO	DRIES	
Win	Date	Opponent	Score	Record
25	12/06/06	San Jose State	81-69	25-11 (.694)
50	11/23/07	vs. No. 6 Louisville	78-76	50-18 (.735)
75	11/20/08	North Florida	74-41	75-26 (.743)
100	11/20/09	at Hawaii	83-65	100-34 (.746)
125	03/06/10	at TCU	107-77	125-38 (.767)
150	02/09/11	at Air Force	90-52	150-42 (.781)
175	01/16/12	at San Diego	82-63	175-49 (.781)
200	01/19/12	San Diego	74-57	200-59 (.772)

**BYU BASKETBALL BRANDON DAVIES** 

2012-13 SEASON HIGHS

1st H

2nd F

REB

AST

STL

BI K

FGM

**FGA** 

3PM

3PA

FTM

FTA

PTS

RFB

AST

STI

BLK

**FGM** 

FGA

3PM

3PA

FTM

FTA

33, Weber State - 12/15/12

17, at Baylor - 12/21/12

17, at Baylor - 12/21/12

4, vs. Montana - 11/28/12

4. Tennessee State - 11/9/12

14. Weber State - 12/15/12

1, 5 times, last vs. UW - 3/27/13

2, twice, last at Baylor - 12/21/12

19, at Baylor - 12/21/12

11, at Baylor -12/21/12

**CAREER HIGHS** 

17, vs. Montana - 11/28/12

33, Weber State - 12/15/12

4, Tennessee State - 11/9/12

14, Weber State - 12/15/12

15, at Pepperdine - 1/21/12

18, at Pepperdine - 1/21/12

**MISCELLANEOUS** 

Double-Figure PTS

Double-Figure REB

3-plus 3-point FG

Scoring Leader

Rebound Leader

Assist Leader

Double-Doubles

20-plus Pts

3-plus STL

3-plus BLK

1. 6 times, last vs. UW - 3/27/13

2, twice, last at Baylor - 12/21/12

34 (23-11)

15 (11-4)

11 (8-3)

11 (8-3)

7 (4-3)

4 (4-0)

0 (0-0)

11 (6-5)

24 (16-8)

7 (2-5)

Career

27 (20-6)

24 (18-6)

24 (18-6)

14 (8-6)

8 (8-0)

0(0-0)

12 (7-5)

19. at Baylor - 12/21/12

22, San Diego - 12/31/11

8, vs. USD - 3/8/13

8. at Portland - 2/4/12

8, vs. USD - 3/8/13

18, WSU - 12/15/12, NAU - 12/27/12

## 0 — BRANDON DAVIES

6-9 • 235 • SENIOR • FORWARD • PROVO, UTAH (PROVO HS)

## 2012-13 SEASON - PPG: 17.8 RPG: 8.1 APG: 2.5 SPG: 1.3 BPG: 1.0 FG%: .526 3FG%: .357 FT%: .687

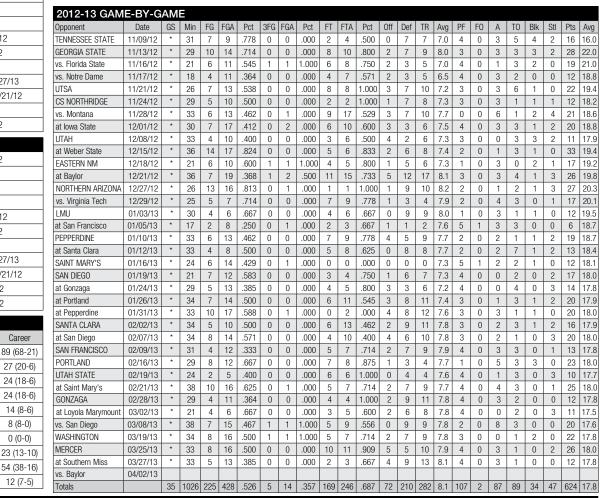
## Last Time Out

Totaled 12 points, 13 rebounds and 3 assists at Southern Miss in the NIT quarterfinals

- Named All-WCC, All-District VIII by the USBWA (first team) and All-District 9 NABC (second team)
- Has scored in double figures in 34 of 35 games and shot .500 or better in 21 of 35 games
- Has 11 double-doubles this season, including 4-straight against Portland, Pepperdine, Santa Clara and USD
- Has dished out 3 or more assists 19 different times this season
- Had 27 points, 10 rebounds and 3 steals vs. Northern Arizona
- Totaled 26 points, 17 rebounds, 3 assists, 1 blocks and 3 steals at Baylor ... hit 11 of 15 from the free throw line
- Posted a career-high 33 points, including 18 in the first half, against Weber State
- Scored 22 points and added 9 boards, 3 assists, 3 blocks and 2 steals vs. Georgia State Named to the Wooden Award Preseason Top 50 list, the Lute Olson Preseason All-America team and the preseason All-WCC Team

## Other

- Mother is Linda Kathleen Davies and has one brother and one sister
- Played for Craig Drury at Provo High School where he helped lead the Bulldogs to state titles as a sophomore and junior and a second-place finish as a senior



2009-10 35 1 474 13.5 69 128 .539 0 1 .000 50 88 .568 30 74 104 3.0 91 1 9 47 14 13 18																									
Year	GP	GS	Min	Avg	FG	FGA	Pct	3FG	FGA	Pct	FT	FTA	Pct	Off	Def	TR	Avg	PF	FO	Α	TO	Blk	Stl	Pts	Avg
2009-10	35	1	474	13.5	69	128	.539	0	1	.000	50	88	.568	30	74	104	3.0	91	1	9	47	14	13	188	5.4
2010-11	29	26	721	24.9	115	219	.525	0	0	.000	93	138	.674	63	117	180	6.2	90	4	43	44	27	20	323	11.1
2011-12	35	35	1002	28.6	196	380	.516	1	3	.333	139	210	.662	79	190	269	7.7	114	4	73	100	47	51	532	15.2
2012-13	35	35	1026	29.3	225	428	.526	5	14	.357	169	246	.687	72	210	282	8.1	107	2	87	89	34	47	624	17.8
TOTAL	134	97	3223	24.1	605	1155	.524	6	18	.333	451	682	.661	244	591	835	6.2	402	11	212	280	122	131	1667	12.4

CAREE	R STA	TIST	ics (c	CONF	EREN	ICE G	AME	S)																	
Year	GP	GS	Min	Avg	FG	FGA	Pct	3FG	FGA	Pct	FT	FTA	Pct	Off	Def	TR	Avg	PF	FO	Α	TO	Blk	Stl	Pts	Avg
2009-10	15	0	187	12.5	29	63	.460	0	1	.000	22	41	.537	13	35	48	3.2	35	0	3	21	5	6	80	5.3
2010-11	14	14	395	28.2	54	111	.486	0	0	.000	51	74	.689	30	72	102	7.3	46	2	29	25	16	13	159	11.4
2011-12	16	16	491	30.7	103	191	.539	0	0	.000	82	121	.678	37	92	129	8.1	54	2	35	55	25	29	288	18.0
2012-13	16	16	470	29.4	94	186	.505	0	4	.000	65	102	.637	31	95	126	7.9	52	2	35	41	10	21	253	15.8
TOTAL	61	46	1543	25.3	280	551	.508	0	5	.000	220	338	.651	111	294	405	6.6	187	6	102	142	56	69	780	12.8



**BYU BASKETBALL** RAUL DELGADO



1 - RAUL DELGADO

6-2 • 195 • JUNIOR • GUARD • CHIHUAHUA, MEXICO (WESTERN NEBRASKA CC)

## 2012-13 SEASON - PPG: 1.8 RPG: 0.9 APG: 0.5 SPG: 0.3 BPG: 0.2 FG%: .346 3FG%: .258 FT%: .800

## Last Time Out

· Did not play at Southern Miss in the NIT quarterfinals

## In 2012-13

- · Scored a career-best points in back-to-back games against Baylor and Northern Arizona with 7 and 11 points, respectively
- Scored a career-high 11 points against NAU while hitting 3 3-pointers, also a career high, and adding 2 blocks
- Scored 4 points and added 6 rebounds, 3 assists and 2 steals in 16 minutes against Eastern New Mexico
- Played 12 minutes and contributed 2 points, 2 rebounds, 2 assists and 2 steals against Weber State

BYUcougars.con

- Played two seasons at Western Nebraska Community College for Russell Beck and was a team captain
- As a sophomore in 2011-12 led WNCC to a 26-7 record, averaged 18.3 points, 3.2 rebounds and 1.8 steals per game while shooting .485 from the field, .433 from three and .768 from the free throw line

- · Parents are Luis Raul Delgado Torres and Maria de Los Angeles Cruz Muños and has one sister
- · Lived with his adoptive family, David and Cheri Erekson and their five children, when he came to the United States

2012-13 GAM	E DV C	A B 41																						
					FOA	D-4	050	F04	D-4	ГТ	ET.	D-4	011	D-4	TD	A	חר	F0	٨	TO	DIL	Oil	Di-	A
Opponent	Date	GS	Min	FG	FGA	Pct	3FG	FGA	Pct	FT	FTA	Pct	Off	Def	TR	Avg	PF	F0	A	TO	Blk	Stl	Pts	Avg
TENNESSEE STATE	11/09/12		5	0	0	.000	0	0	.000	0	0	.000	0	0	0	0.0	0	0	0	0	0	1	0	0.0
GEORGIA STATE	11/13/12		10	0	1	.000	0	1	.000	0	0	.000	1	3	4	2.0	2	0	1	0	0	0	0	0.0
vs. Florida State	11/16/12		7	0	2	.000	0	1	.000	0	0	.000	0	0	0	1.3	1	0	1	0	0	0	0	0.0
vs. Notre Dame	11/17/12	DNP																						
UTSA	11/21/12		6	1	3	.333	0	0	.000	0	0	.000	0	0	0	1.0	1	0	1	0	0	0	2	0.5
CS NORTHRIDGE	11/24/12	DNP																						
vs. Montana	11/28/12		10	2	3	.667	1	2	.500	0	0	.000	0	0	0	0.8	2	0	1	0	0	1	5	1.4
at Iowa State	12/01/12		10	1	4	.250	0	1	.000	0	0	.000	1	1	2	1.0	1	0	0	1	0	0	2	1.5
UTAH	12/08/12		1	0	1	.000	0	1	.000	0	0	.000	1	0	1	1.0	0	0	0	0	0	0	0	1.3
at Weber State	12/15/12		12	1	2	.500	0	1	.000	0	0	.000	0	2	2	1.1	2	0	2	0	0	2	2	1.4
EASTERN NM	12/18/12		16	2	6	.333	0	2	.000	0	1	.000	1	5	6	1.7	3	0	3	3	0	2	4	1.7
at Baylor	12/21/12		17	2	5	.400	1	2	.500	2	2	1.000	0	2	2	1.7	2	0	0	0	0	0	7	2.2
NORTHERN ARIZONA	12/27/12		17	4	7	.571	3	5	.600	0	0	.000	0	0	0	1.5	0	0	2	0	2	1	11	3.0
vs. Virginia Tech	12/29/12		17	2	4	.500	1	3	.333	0	0	.000	1	2	3	1.7	3	0	0	1	0	1	5	3.2
LMU	01/03/13		9	2	6	.333	1	4	.250	2	2	1.000	1	0	1	1.6	4	0	0	2	0	1	7	3.5
at San Francisco	01/05/13		6	0	1	.000	0	1	.000	0	0	.000	0	0	0	1.5	0	0	1	0	0	0	0	3.2
PEPPERDINE	01/10/13		5	0	2	.000	0	2	.000	0	0	.000	0	0	0	1.4	1	0	0	1	0	0	0	3.0
at Santa Clara	01/12/13		0	0	0	.000	0	0	.000	0	0	.000	0	0	0	1.3	0	0	0	0	0	0	0	2.8
SAINT MARY'S	01/16/13	DNP																						
SAN DIEGO	01/19/13		2	0	0	.000	0	0	.000	0	0	.000	0	0	0	1.2	0	0	0	0	0	0	0	2.6
at Gonzaga	01/24/13		1	0	0	.000	0	0	.000	0	0	.000	0	0	0	1.2	0	0	0	0	0	0	0	2.5
at Portland	01/26/13	DNP																						
at Pepperdine	01/31/13	DNP																						
SANTA CLARA	02/02/13		2	0	1	.000	0	1	.000	0	0	.000	0	0	0	1.1	0	0	0	0	1	0	0	2.4
at San Diego	02/07/13	DNP																						
SAN FRANCISCO	02/09/13	DNP																						
PORTLAND	02/16/13		2	0	1	.000	0	1	.000	0	0	.000	0	0	0	1.1	0	0	0	0	0	0	0	2.3
UTAH STATE	02/19/13		2	0	0	.000	0	0	.000	0	0	.000	0	0	0	1.0	2	0	0	0	0	0	0	2.1
at Saint Mary's	02/21/13		7	1	1	1.000	1	1	1.000	0	0	.000	0	1	1	1.0	0	0	0	0	0	0	3	2.2
GONZAGA	02/28/13		3	0	1	.000	0	1	.000	0	0	.000	0	2	2	1.0	2	0	0	0	0	0	0	2.1
at Loyola Marymount	03/02/13		2	0	1	.000	0	1	.000	0	0	.000	0	0	0	1.0	2	0	0	0	0	0	0	2.0
vs. San Diego	03/08/13		1	0	0	.000	0	0	.000	0	0	.000	0	0	0	1.0	0	0	0	0	0	0	0	1.9
WASHINGTON	03/19/13	DNP																						
MERCER	03/25/13		1	0	0	.000	0	0	.000	0	0	.000	0	0	0	0.9	0	0	0	0	0	0	0	1.8
at Southern Miss	03/27/13	DNP																						
vs. Baylor	04/02/13																							
Totals		0	171	18	52	.346	8	31	.258	4	5	.800	6	18	24	0.9	28	0	12	8	3	9	48	1.8

CAREE	R STA	TET	ICS (A	ALL G	AMES	S)																			
Year	GP	GS	Min	Avg	FG	FGA	Pct	3FG	FGA	Pct	FT	FTA	Pct	Off	Def	TR	Avg	PF	FO	Α	TO	Blk	Stl	Pts	Avg
2012-13	26	0	171	6.6	18	52	.346	8	31	.258	4	5	.800	6	18	24	0.9	28	0	12	8	3	9	48	1.8
2012-13	26	0	171	6.6	18	52	.346	8	31	.258	4	5	.800	6	18	24	0.9	28	0	12	8	3	9	48	1.8

CAREE	R STA	TIST	CS (C	CONF	EREN	ICE G	AME	S)																	
Year	GP	GS	Min	Avg	FG	FGA	Pct	3FG	FGA	Pct	FT	FTA	Pct	Off	Def	TR	Avg	PF	FO	Α	TO	Blk	Stl	Pts	Avg
2012-13	11	0	39	3.5	3	14	.214	2	12	.167	2	2	1.000	1	3	4	0.4	9	0	1	3	1	1	10	0.9
2012-13	11	0	39	3.5	3	14	.214	2	12	.167	2	2	1.000	1	3	4	0.4	9	0	1	3	1	1	10	0.9

## 11, NAU – 12/27/12 1st H 5, VT - 12/29/12 2nd H 8, NAU - 12/27/12 REB 6, ENMU - 12/18/12

2012-13 SEASON HIGHS

AST	3, ENMU – 12/18/12
STL	2, twice, last vs. ENMU - 12/18/12
BLK	2, NAU - 12/27/12
FGM	4, NAU – 12/27/12
FGA	7, NAU – 12/27/12
3PM	3, NAU - 12/27/12
3PA	5, NAU – 12/27/12
FTM	2, Baylor - 12/21/12, LMU - 1/3/13

	12-13	Career
Double-Figure PTS	1 (1-0)	1 (1-0)
20-plus Pts	0 (0-0)	0 (0-0)
Double-Figure REB	0 (0-0)	0 (0-0)
Double-Doubles	0 (0-0)	0 (0-0)

**MISCELLANEOUS** 

Assist Leader

2, Baylor - 12/21/12, LMU - 1/3/13

3	( -/	( -/
20-plus Pts	0 (0-0)	0 (0-0)
Double-Figure REB	0 (0-0)	0 (0-0)
Double-Doubles	0 (0-0)	0 (0-0)
3-plus STL	0 (0-0)	0 (0-0)
3-plus BLK	0 (0-0)	0 (0-0)
3-plus 3-point FG	1 (1-0)	1 (1-0)
Scoring Leader	0 (0-0)	0 (0-0)
Rebound Leader	0 (0-0)	0 (0-0)

0 (0-0)

0 (0-0)

BYU BASKETBALL CRAIG CUSICK

## 2 - CRAIG CUSICK

6-2 • 185 • SENIOR • GUARD • OREM, UTAH (UTAH)

## 2012-13 SEASON - PPG: 3.9 RPG: 2.3 APG: 2.1 SPG: 0.8 BPG: 0.0 FG%: .381 3FG%: .403 FT%: .667

## Last Time Out

· Had 1 rebound, 1 assist and 1 steal at Southern Miss in the NIT quarterfinals

## In 2012-13

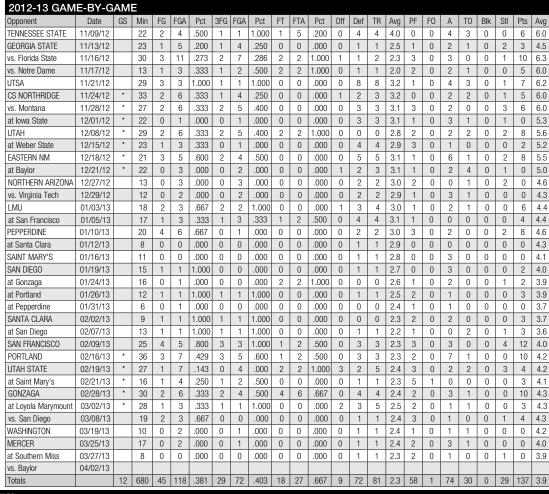
- Has hit a three in 19 games, and posted 2-plus assists in 23 of 35 games this season
- Tied his career highs with 12 points, 4 steals and 3 threes against San Francisco
- · Had 10 points, 4 rebounds and 3 assists vs. Gonzaga
- Had 12 points and 4 steals and hit 3 of 3 from three vs. San Francisco
- · Had 10 points and 7 assists and hit 3 of 5 from three vs. Portland
- · Contributed a season-high 6 assists, 8 points, 5 rebounds and 2 steals against Eastern New Mexico
- Scored 10 points and added 2 rebounds and 3 assists vs. Florida State

## In 2011-12

- · Named Academic All-WCC and to the NABC Honors Court and received Silver Honors on the WCC Commissioner's Honor Roll
- · Posted season highs of 12 points, 4 rebounds, 8 assists and 4 steals

## Other

- · Parents are Randy and Debbie Cusick
- · Wife's name is Sadie





CAR	EER HIGHS
PTS	12, 3 times, last vs. USF - 2/9/13
REB	8, vs. UTSA - 11/21/12
AST	8, 2 times, last vs. lona – 3/13/12
STL	4, at Portland - 2/4/12, USF - 2/9/13
BLK	_
FGM	4, 3 times, last vs. USF - 2/9/13
FGA	11, vs. Florida State – 11/16/12
3PM	3, 4 times, last at Portland – 2/16/13
3PA	7, vs. Florida State – 11/16/12
FTM	4, 3 times, last vs. Gonzaga – 2/28/13
FTA	6, twice, last vs. Gonzaga – 2/28/13

MISCELLANE	OUS	
	12-13	Career
Double-Figure PTS	4 (1-3)	7 (3-4)
20-plus Pts	0 (0-0)	0 (0-0)
Double-Figure REB	0 (0-0)	0 (0-0)
Double-Doubles	0 (0-0)	0 (0-0)
3-plus STL	3 (2-1)	4 (3-1)
3-plus BLK	0 (0-0)	0 (0-0)
3-plus 3-point FG	2 (1-1)	4 (2-2)
Scoring Leader	0 (0-0)	0 (0-0)
Rebound Leader	1 (1-0)	1 (1-0)
Assist Leader	5 (3-2)	11 (6-5)

CAREE	R STA	TIST	ICS (A	LLL G	AMES	S)																			
Year	GP	GS	Min	Avg	FG	FGA	Pct	3FG	FGA	Pct	FT	FTA	Pct	Off	Def	TR	Avg	PF	FO	Α	TO	Blk	Stl	Pts	Avg
2011-12	35	3	588	16.8	33	89	.371	22	58	.379	22	34	.647	5	47	52	1.5	39	0	74	25	0	29	110	3.1
2012-13	35	12	680	19.4	45	118	.381	29	72	.403	18	27	.667	9	72	81	2.3	58	1	74	30	0	29	137	3.9
TOTAL	70	15	1268	18.1	78	207	.377	51	130	.392	40	61	.656	14	119	133	1.9	97	1	148	55	0	58	247	3.5

CAREE	R STA	TIST	CS (C	ONF	EREN	ICE G	AME	S)																	
Year	GP	GS	Min	Avg	FG	FGA	Pct	3FG	FGA	Pct	FT	FTA	Pct	Off	Def	TR	Avg	PF	FO	Α	TO	Blk	Stl	Pts	Avg
2011-12	16	0	286	17.9	18	49	.367	14	30	.467	10	16	.625	4	21	25	1.6	17	0	29	12	0	17	60	3.8
2012-13	16	4	280	17.5	22	43	.512	16	24	.667	9	14	.643	3	28	31	1.9	26	1	30	6	0	8	69	4.3
TOTAL	32	4	566	17.7	40	92	.435	30	54	.556	19	30	.633	7	49	56	1.8	43	1	59	18	0	25	129	4.0



BYU BASKETBALL TYLER HAWS

2012-13 SEASON HIGHS

42, vs. VT – 12/29/12 29, vs. VT – 12/29/12

20, vs. Washington - 3/19/13

9, FSU - 11/16/12, LMU - 1/3/13

3, 5 times, last vs. USU - 2/19/13

15, vs. Washington - 3/19/13

25, vs. VT - 12/29/12

6, vs. VT - 12/29/12

8, vs. VT - 12/29/12

14, at LMU - 3/2/13

42, vs. VT - 12/29/12

6. Idaho State - 11/17/09

2, Idaho State - 11/17/09

15, vs. Washington - 3/19/13

8, twice, last at VT - 12/29/12

14, USU - 2/19/13, at LMU - 3/2/13

33 (24-9)

24 (19-5)

0 (0-0)

0(0-0)

5 (3-2)

0(0-0)

4 (4-0)

20 (14-6)

3 (1-2)

4. Air Force - 2/13/10

25, at VT - 12/29/12

6, at VT - 12/29/12

14. at LMU - 3/2/13

**MISCELLANEOUS** 

Double-Figure PTS

Double-Figure REB

3-plus 3-point FG

Scoring Leader

Rebound Leader

Double-Doubles

20-plus Pts

3-plus STL

3-plus BLK

**CAREER HIGHS** 

1, 4 times, last vs. Mercer - 3/25/13

14, USU - 2/19/13, at LMU - 3/2/13

11, twice, last at UTEP - 1/9/10

5, 3 times, last vs. Santa Clara - 2/2/13

1st H 2nd F

RFB

AST

STL

BI K

FGM

**FGA** 

3PM

3PA

FTM

FTA

PTS

RFB

AST

STI

**BLK** 

FGM

FGA

3PM

3PA

FTM

FTA

## 3 - TYLER HAWS

6-5 • 200 • SOPHOMORE • GUARD • ALPINE, UTAH (LONE PEAK HS)

## 2012-13 SEASON - PPG: 21.6 RPG: 4.6 APG: 2.0 SPG: 1.3 BPG: 0.1 FG%: .480 3FG%: .384 FT%: .873

## Last Time Out

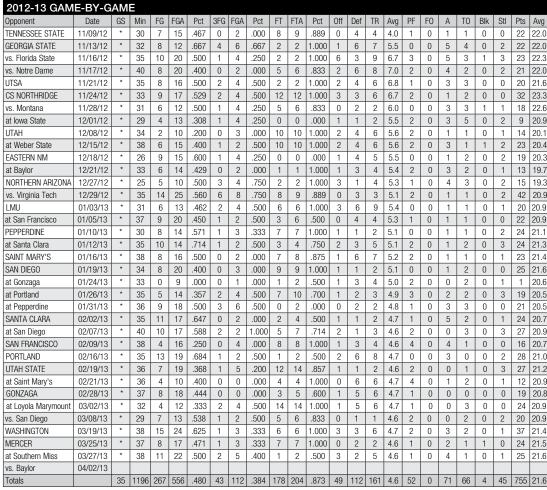
Posted 25 points, 5 rebounds, 4 assists and 1 steal at Southern Miss in the NIT quarterfinals

## In 2012-13

- Named All-WCC and All-District VIII by the USBWA (first team) and NABC (first team)
- Has scored 30-plus points in 3 games, 20-plus in 24 games this season and in double figures in 33 games
- Finished the regular season as the West Coast Conference scoring leader
- · Hit 15 of 24 from the field for 37 points against Washington
- · Had 28 points on 13 of 19 shoot and 8 rebounds against Portland
- Scored 24 points in consecutive games against Pepperdine and at Santa Clara
- Scored a career-high 42 points vs. Virginia Tech including 29 in the first half and added 3 boards and 2 steals
- Has shot a perfect 100 percent from the free throw line 15 times this season
- Scored 32 points and hit a career-best 12 of 12 from the free throw line vs. CSUN
- Named to the Acura Coaches vs. Cancer Classic All-Tournament Team

## Other

- Named 5A state MVP as a junior and senior by the Salt Lake Tribune and as a sophomore by the Deseret News
- · Led Lone Peak to state titles as a sophomore and junior and a second-place finish as a senior





Career

54 (43-11)

28 (23-5)

2 (2-0)

2 (2-0)

7 (5-2)

0(0-0)

8 (7-1)

25 (19-6)


11 (8-3)

78.8						-,																			
Year	GP	GS	Min	Avg	FG	FGA	Pct	3FG	FGA	Pct	FT	FTA	Pct	Off	Def	TR	Avg	PF	FO	Α	OT	Blk	Stl	Pts	Avg
2009-10	35	33	924	26.4	131	263	.498	25	68	.368	110	120	.917	49	97	146	4.2	53	0	54	41	5	26	397	11.3
2012-13	35	35	1196	34.2	267	556	.480	43	112	.384	178	204	.873	49	112	161	4.6	52	0	71	66	4	45	755	21.6
TOTAL	70	68	2120	30.3	398	819	.486	68	180	.378	288	324	.889	98	209	307	4.4	105	0	125	107	9	71	1152	16.5

CAREE	r sta	TIST	CS (C	ONF	EREN	ICE G	AME	S)																	
Year	GP	GS	Min	Avg	FG	FGA	Pct	3FG	FGA	Pct	FT	FTA	Pct	Off	Def	TR	Avg	PF	FO	Α	ТО	Blk	Stl	Pts	Avg
2009-10	16	16	424	26.5	57	129	.442	14	37	.378	51	55	.927	24	40	64	4.0	18	0	28	18	2	13	179	11.2
2012-13	16	16	562	35.1	117	247	.474	15	41	.366	80	98	.816	18	55	73	4.6	24	0	24	26	0	18	329	20.6
TOTAL	32	32	986	30.8	174	376	.463	29	78	.372	131	153	.856	42	95	137	4.3	42	0	52	44	2	31	508	15.9



BYU BASKETBALL AGUSTIN AMBROSINO



14, ENMU - 12/18/12

6, UTSA - 11/21/12

11, ENMU - 12/18/12

8, ENMU - 12/18/12

6. ENMU - 12/18/12

13, ENMU - 12/18/12

2, Santa Clara - 2/2/13

6. NAU - 12/27/12

**MISCELLANEOUS** 

Double-Figure PTS

Double-Figure REB

Double-Doubles

3-plus 3-point FG

Scoring Leader

Rebound Leader

Assist Leader

20-plus Pts

3-plus STL

3-plus BLK

2, 3 times, last vs. NAU - 12/27/12

1. GSU - 11/13/12. FSU - 11/16/12

2, 3 times, last vs. NAU - 12/27/12

2, 5 times, last vs. Mercer - 3/25/13

12-13

1 (1-0)

0(0-0)

0(0-0)

0(0-0)

0(0-0)

0(0-0)

0(0-0)

0(0-0)

1 (1-0)

0(0-0)

Career

1 (1-0)

0(0-0)

0(0-0)

0(0-0)

0 (0-0)

0 (0-0)

0 (0-0)

0 (0-0)

1 (1-0)

0(0-0)

1. 3 times, last vs. LMU - 1/3/13

1st H

2nd F

REB

AST

STL

BI K

FGM

**FGA** 

3PM

3PA

FTM

FTA

5 — AGUSTIN AMBROSINO 6-8 • 225 • JUNIOR • FORWARD • CORDOBA, ARGENTINA (SALT LAKE CC)

## 2012-13 SEASON - PPG: 1.8 RPG: 1.4 APG: 0.3 SPG: 0.1 BPG: 0.1 FG%: .385 3FG%: .324 FT%: .500

## Last Time Out

· Did not play at Southern Miss in the NIT quarterfinals

## In 2012-13

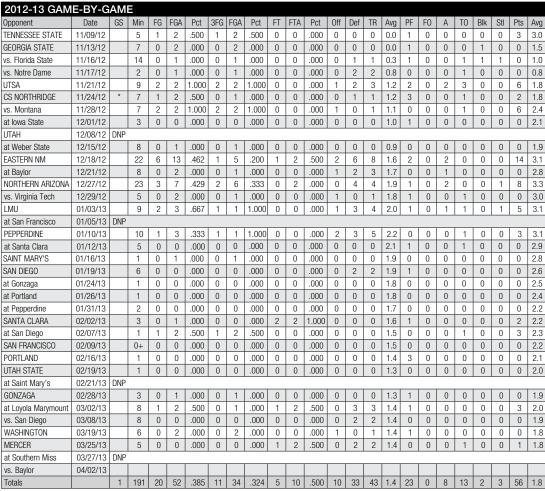
- Contributed career highs against Eastern New Mexico with 14 points and 8 rebounds
- Hit 2 of 2 from three for 6 points against Montana
- Posted career highs of 6 points, 2 made threes, 3 rebounds and 2 assists vs. UTSA
- Post 3 points in his BYU debut vs. Tennessee State

## Before BYU

- Played at Salt Lake Community College for Todd Phillips in 2011-12
- Averaged 9.6 points and 5.3 rebounds while shooting .498 from the field, .438 from three and .778 from the free throw line as SLCC went 22-9
- · Earned All-SWAC honors

## Other

- Parents are Nestor Ambrosino and Maria Alejandra Noriega and has two sisters
- His father Nestor played minor league basketball in Argentina




43

1.4 | 23

0

8

13 2



5

.324

34

CAREE	R STA	TIST	ics (c	CONF	EREN	ICE G	AME:	S)																	
Year	GP	GS	Min	Avg	FG	FGA	Pct	3FG	FGA	Pct	FT	FTA	Pct	Off	Def	TR	Avg	PF	FO	Α	TO	Blk	Stl	Pts	Avg
2012-13	14	0	51	3.6	5	13	.385	3	7	.429	3	4	.750	3	11	14	1.0	9	0	1	4	0	1	16	1.1
2012-13	14	0	51	3.6	5	13	.385	3	7	.429	3	4	.750	3	11	14	1.0	9	0	1	4	0	1	16	1.1

10

.500 10 33



Stl

3

3

Pts Avg

56

56

1.8

1.8

2012-13

31


191

6.2

20 | 52

.385 11

**BYU BASKETBALL** 



28, Santa Clara - 2/2/13

13, vs. Mercer - 3/25/13

5, at USF - 1/5/13

1st H 2nd H

REB

AST

STL

BI K FGM

**FGA** 3PM

3PA

FTM

FTA

## 10 — MATT CARLINO 6-2 • 175 • SOPHOMORE • GUARD • SCOTTSDALE, ARIZ, (BLOOMINGTON SOUTH HS) 2012-13 SEASON - PPG: 11.3 RPG: 3.5 APG: 4.7 SPG: 1.8 BPG: 0.1 FG%: .412 3FG%: .333 FT%: .718

## Last Time Out

• Had 15 points, 9 assists, 6 rebounds, 4 threes and 1 steal at Southern Miss in the NIT quarterfinals

- Has posted 3-plus assists 25 times and has 9 assists in each of the last three games
- Scored in double figures in the first 10 WCC games
- Averaged 13.8 ppg and 4.8 apg through WCC action
- Had 20 points, 9 assists, 7 rebounds and 2 steals vs. Washington
- Put up a season-high 28 points against Santa Clara
- Scored a season-high 24 points, shooting 10 for 17 from the field, at Portland
- Had back-to-back 20-point games against LMU and USF with 21 and 22 points, respectively

- Named All-WCC Honorable Mention and to the WCC All-Freshman Team
- · Averaged 12.2 points, 4.6 assists, 3.0 rebounds and 1.4 steals and started in 24 of 25 games played

## Other

- Redshirted at BYU in 2010-11 after transferring from UCLA
- · Led Bloomington South to a 23-1 record while averaging 13.4 points, 5.9 rebounds and 4.3 assists per game





6, vs. Washington – 3/19/13

MISCELLANE	OUS	
	12-13	Career
Double-Figure PTS	20 (15-5)	35 (25-10)
20-plus Pts	5 (5-0)	8 (8-0)
Double-Figure REB	0 (0-0)	0 (0-0)
Double-Doubles	0 (0-0)	1 (1-0)
3-plus STL	11 (9-2)	17 (15-2)
3-plus BLK	0 (0-0)	0 (0-0)
3-plus 3-point FG	7 (7-0)	14 (11-3)
Scoring Leader	5 (5-0)	8 (6-2)
Rebound Leader	0 (0-0)	0 (0-0)
Assist Leader	22 (18-4)	38 (29-9)

2012-13 GAM	E-BY-G	AIVI	_																					
Opponent	Date	GS	Min	FG	FGA	Pct	3FG	FGA	Pct	FT	FTA	Pct	Off	Def	TR	Avg	PF	F0	Α	TO	Blk	Stl	Pts	Avg
TENNESSEE STATE	11/09/12	*	30	3	6	.500	0	3	.000	3	4	.750	0	5	5	5.0	2	0	10	4	0	1	9	9.0
GEORGIA STATE	11/13/12	*	32	5	8	.625	1	2	.500	0	0	.000	0	4	4	4.5	1	0	7	4	0	4	11	10.0
vs. Florida State	11/16/12	*	16	0	9	.000	0	4	.000	0	1	.000	2	1	3	4.0	0	0	2	2	0	0	0	6.7
vs. Notre Dame	11/17/12	*	30	1	5	.200	0	4	.000	0	0	.000	0	2	2	3.5	0	0	3	0	0	2	2	5.5
UTSA	11/21/12	*	10	1	8	.125	0	2	.000	0	0	.000	2	0	2	3.2	1	0	3	1	0	0	2	4.8
CS NORTHRIDGE	11/24/12		20	4	9	.444	0	2	.000	0	0	.000	2	0	2	3.0	1	0	6	1	0	1	8	5.3
vs. Montana	11/28/12		24	2	4	.500	1	1	1.000	1	2	.500	1	1	2	2.9	2	0	2	0	0	1	6	5.4
at Iowa State	12/01/12		24	5	11	.455	1	4	.250	1	1	1.000	0	3	3	2.9	1	0	3	1	0	0	12	6.3
UTAH	12/08/12		30	7	13	.538	5	10	.500	0	0	.000	0	3	3	2.9	2	0	5	2	0	3	19	7.7
at Weber State	12/15/12	*	30	3	7	.429	0	3	.000	0	0	.000	0	4	4	3.0	3	0	2	6	0	1	6	7.5
EASTERN NM	12/18/12	*	16	1	3	.333	1	2	.500	0	0	.000	1	1	2	2.9	1	0	3	2	0	3	3	7.1
at Baylor	12/21/12	*	27	4	9	.444	0	2	.000	0	0	.000	1	2	3	2.9	3	0	1	3	0	1	8	7.2
NORTHERN ARIZONA	12/27/12	*	18	3	9	.333	0	1	.000	0	0	.000	0	2	2	2.8	1	0	6	3	0	2	6	7.1
vs. Virginia Tech	12/29/12	*	20	3	7	.429	0	1	.000	3	4	.750	2	2	4	2.9	3	0	2	2	0	1	9	7.2
LMU	01/03/13	*	33	7	15	.467	4	8	.500	3	5	.600	1	4	5	3.1	0	0	5	4	0	4	21	8.1
at San Francisco	01/05/13	*	38	8	15	.533	2	6	.333	4	6	.667	1	6	7	3.3	2	0	4	1	0	5	22	9.0
PEPPERDINE	01/10/13	*	25	4	8	.500	3	4	.750	2	3	.667	0	4	4	3.4	2	0	4	0	0	2	13	9.2
at Santa Clara	01/12/13	*	35	5	14	.357	1	4	.250	2	2	1.000	2	3	5	3.4	2	0	8	0	0	3	13	9.4
SAINT MARY'S	01/16/13	*	34	6	12	.500	2	4	.500	2	3	.667	0	4	4	3.5	2	0	5	6	0	0	16	9.8
SAN DIEGO	01/19/13	*	29	5	14	.357	1	6	.167	0	1	.000	0	3	3	3.5	1	0	6	0	0	3	11	9.9
at Gonzaga	01/24/13	*	32	4	11	.364	1	7	.143	2	2	1.000	0	1	1	3.3	2	0	4	4	0	4	11	9.9
at Portland	01/26/13	*	37	10	17	.588	2	2	1.000	2	3	.667	1	1	2	3.3	1	0	6	2	0	4	24	10.5
at Pepperdine	01/31/13	*	31	3	11	.273	1	3	.333	5	5	1.000	2	3	5	3.3	1	0	4	3	0	3	12	10.6
SANTA CLARA	02/02/13	*	33	10	17	.588	3	6	.500	5	5	1.000	0	3	3	3.3	1	0	6	4	1	2	28	11.3
at San Diego	02/07/13	*	37	4	14	.286	1	7	.143	0	0	.000	0	3	3	3.3	4	0	4	5	0	4	9	11.2
SAN FRANCISCO	02/09/13	*	23	4	12	.333	1	4	.250	1	2	.500	0	0	0	3.2	2	0	3	1	0	0	10	11.2
PORTLAND	02/16/13	*	32	4	6	.667	1	1	1.000	1	1	1.000	0	2	2	3.1	1	0	7	2	1	2	10	11.1
UTAH STATE	02/19/13	*	32	3	12	.250	1	7	.143	2	2	1.000	0	3	3	3.1	3	0	5	2	0	1	9	11.1
at Saint Mary's	02/21/13	*	35	1	5	.200	0	3	.000	0	2	.000	0	1	1	3.1	2	0	2	5	0	0	2	10.8
GONZAGA	02/28/13	*	23	3	11	.273	1	3	.333	0	0	.000	1	3	4	3.1	1	0	2	2	0	1	7	10.6
at Loyola Marymount	03/02/13	*	28	4	6	.667	2	3	.667	1	3	.333	0	3	3	3.1	3	0	7	9	0	0	11	10.6
vs. San Diego	03/08/13	*	34	5	11	.455	2	5	.400	1	2	.500	1	6	7	3.2	0	0	2	4	0	1	13	10.7
WASHINGTON	03/19/13	*	28	5	11	.455	4	8	.500	6	6	1.000	1	6	7	3.3	2	0	9	5	0	2	20	11.0
MERCER	03/25/13	*	34	6	13	.462	5	10	.500	1	2	.500	1	5	6	3.4	0	0	9	3	0	2	18	11.2
at Southern Miss	3/27/13	*	39	4	14	.286	4	11	.364	3	4	.750	0	6	6	3.5	1	0	9	4	0	1	15	11.3
vs. Baylor	04/02/13																							
Totals		31	999	147	357	.412	51	153	.333	51	71	.718	22	100	122	3.5	54	0	166	97	2	64	396	11.3

CAREE	r sta	TISTI	CS (A	LL G	AMES	S)																			
Year	GP	GS	Min	Avg	FG	FGA	Pct	3FG	FGA	Pct	FT	FTA	Pct	Off	Def	TR	Avg	PF	FO	Α	TO	Blk	Stl	Pts	Avg
2011-12	25	24	692	27.7	110	274	.401	41	124	.331	44	58	.759	9	66	75	3.0	58	2	115	75	7	36	305	12.2
2012-13	35	31	999	28.5	147	357	.412	51	153	.333	51	71	.718	22	100	122	3.5	54	0	166	97	2	64	396	11.3
TOTAL	60	55	1691	28.2	257	631	.407	92	277	.332	95	129	.736	31	166	197	3.3	112	2	281	172	9	100	701	11.7

CAREE	R STA	TIST	ics (c	CONF	EREN	ICE G	AME	5)																	
Year	GP	GS	Min	Avg	FG	FGA	Pct	3FG	FGA	Pct	FT	FTA	Pct	Off	Def	TR	Avg	PF	FO	Α	TO	Blk	StI	Pts	Avg
2011-12	16	16	437	27.3	72	177	.407	23	77	.299	29	41	.707	7	43	50	3.1	37	2	74	36	4	22	196	12.3
2012-13	16	16	505	31.6	82	188	.436	26	71	.366	30	43	.698	8	44	52	3.3	27	0	77	48	2	37	220	13.8
TOTAL	32	32	942	29.4	154	365	.422	49	148	.331	59	84	.702	15	87	102	3.2	64	2	151	84	6	59	416	13.0



BYU BASKETBALL JOSH SHARP

14, at Gonzaga - 1/24/13, SCU - 2/2/13

2012-13 SEASON HIGHS

8, vs. VT - 12/29/12

12, LMU - 1/3/13

10, at Gonzaga - 1/24/13

2, 5 times, last at USD - 2/7/13

2, 3 times, last at SCU - 1/12/13

1, SCU - 1/12/13, SMC - 1/16/13

1, 6 times, last at Gonzaga - 1/24/13

4, 3 times, last vs. Santa Clara - 2/2/13

14, at Gonzaga - 1/24/13, SCU - 2/2/13

2. twice, last CSUN - 11/24/12

6, vs. Montana - 11/28/12

8, vs. Montana - 11/28/12

6, at Gonzaga - 1/24/13

3. Longwood - 11/18/11

2, 3 times, last at SCU - 1/12/13

1. 3 times, last vs. SMC - 1/16/13

1, 11 times, last at Gonzaga - 1/24/13

4, 3 times, last vs. Santa Clara - 2/2/13

4 (3-1)

0(0-0)

3 (2-1)

0(0-0)

0(0-0)

0(0-0)

0 (0-0)

1 (0-1)

4 (3-1)

0(0-0)

Career

4(3-1)

0(0-0)

3 (2-1)

0(0-0)

0(0-0)

0(0-0)

0 (0-0)

1 (0-1)

4 (3-1)

0 (0-0)

2, twice, last CSUN - 11/24/12

6, vs. Montana - 11/28/12

8, vs. Montana - 11/28/12

6, at Gonzaga - 1/24/13

**MISCELLANEOUS** 

Double-Figure PTS

Double-Figure REB

3-plus 3-point FG

Scoring Leader

Rebound Leader

Assist Leader

Double-Doubles

20-plus Pts

3-plus STL

3-plus BLK

12, LMU - 1/3/13

**CAREER HIGHS** 

1st H

2nd F

REB

AST

STL

BI K

FGM

**FGA** 

3PM

3PA

FTM

FTA

PTS

RFB

AST

STI

**BLK** 

FGM

FGA

3PM

3PA

FTM

FTA

## 12 - JOSH SHARP

6-7 • 185 • SOPHOMORE • FORWARD • HIGHLAND, UTAH (UTAH)

## 2012-13 SEASON - PPG: 4.4 RPG: 3.9 APG: 0.6 SPG: 0.4 BPG: 0.2 FG%: .567 3FG%: .333 FT%: .718

## Last Time Out

Did not play at Southern Miss in the NIT quarterfinals due to a strained Achilles

## In 2012-13

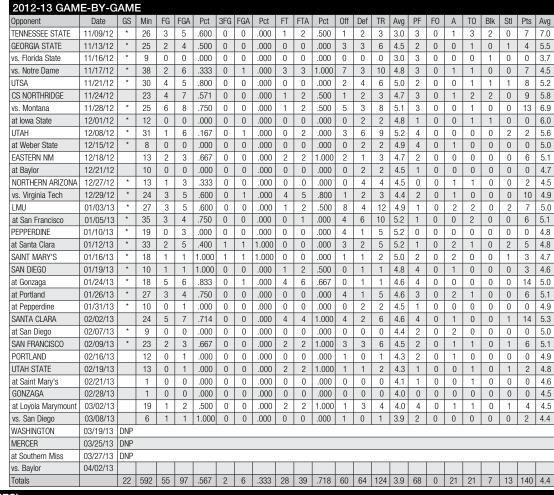
- Scored a career-high 14 points on 5 of 6 shooting from the field and 4 of 6 shooting from the free throw line at Gonzaga
- · Finished with 12 rebounds against LMU, 8 on the offensive end to tie for the 2nd most in BYU history
- · Tied his career-high 14 points against Santa Clara, shooting 4 for 4 from the free throw line
- Scored 13 points on 6 of 8 shooting and added 8 rebounds vs. Montana
- Scored 9 points and added 3 rebounds and 2 blocks vs. CSUN
- Totaled 7 points and 10 rebounds vs. Notre Dame

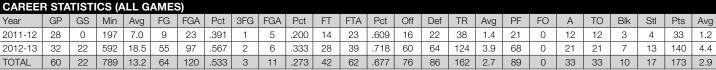
## In 2011-12

• Played in 28 games and averaged 1.2 points and 1.4 rebounds ... received Bronze Honors on the WCC Commissioner's Honor Roll

## Other

- Parents are Joe and Debbie Sharp
- · Wife's name is Jordan
- Served a mission for The Church of Jesus Christ of Latter-day Saints in Houston





CAREE	r sta	TIST	CS (C	ONF	EREN	ICE G	AME	S)																	
Year	GP	GS	Min	Avg	FG	FGA	Pct	3FG	FGA	Pct	FT	FTA	Pct	Off	Def	TR	Avg	PF	FO	Α	ТО	Blk	Stl	Pts	Avg
2011-12	13	0	63	4.8	0	4	.000	0	1	.000	10	14	.714	6	4	10	0.8	7	0	3	2	3	2	10	0.8
2012-13	16	11	286	17.9	26	43	.605	2	3	.667	14	19	.737	33	27	60	3.8	32	0	15	9	0	8	68	4.3
TOTAL	29	11	349	12.0	26	47	.553	2	4	.500	24	33	.727	39	31	70	2.4	39	0	18	11	3	10	78	2.7



**BYU BASKETBALL BROCK ZYLSTRA** 

## 13 – BROCK ZYLSTRA

6-6 • 210 • SENIOR • GUARD • LA VERNE, CALIF, (BONITA HS)

## 2012-13 SEASON - PPG: 7.7 RPG: 4.1 APG: 2.0 SPG: 0.9 BPG: 0.1 FG%: .429 3FG%: .365 FT%: .740

## Last Time Out

Posted a season-high 23 points and a career-high 10 boards at Southern Miss in the NIT quarterfinals for his 1st career double-double

## BYUcougars.con

## In 2012-13

- · Has hit a three in 24 of 33 games including 2+ threes in 14 games
- Has scored in double figures 12 times, including 6 in WCC action
- Scored season-high points in both meetings with San Francisco 16 points on the road and 18 at home
- Totaled 15 points and 3 assists and hit 3 of 4 from three at Santa Clara
- Against Tennessee State posted 11 points, 4 rebounds and 1 assist and hit 2 threes

## In 2011-12

- Received the Most Improved Player Award at the team banquet and Bronze Honors on the WCC Commissioner's Honor Roll
- Posted season highs of 26 points, 9 rebounds, 5 assists and 4 steals

## Other

- Parents are Dave and Maxine Zylstra
- Wife's name is Sarah and they have a daughter, Sophia

2012-13 GAM	E-DT-G	AIVI																						
Opponent	Date	GS	Min	FG	FGA	Pct	3FG	FGA	Pct	FT	FTA	Pct	Off	Def	TR	Avg	PF	F0	Α	TO	Blk	Stl	Pts	Avg
TENNESSEE STATE	11/09/12	*	22	4	7	.571	2	4	.500	1	1	1.000	0	4	4	4.0	2	0	1	1	0	0	11	11.0
GEORGIA STATE	11/13/12	*	16	3	7	.429	2	5	.400	0	0	.000	0	2	2	3.0	3	0	1	1	0	1	8	9.5
vs. Florida State	11/16/12	*	31	3	10	.300	2	5	.400	2	2	1.000	1	2	3	3.0	3	0	4	0	0	4	10	9.7
vs. Notre Dame	11/17/12	*	35	4	9	.444	2	4	.500	0	0	.000	0	4	4	3.3	3	0	3	2	0	0	10	9.8
UTSA	11/21/12	*	32	2	5	.400	1	3	.333	0	0	.000	0	5	5	3.6	0	0	3	0	0	1	5	8.8
CS NORTHRIDGE	11/24/12	*	36	4	9	.444	2	5	.400	4	5	.800	0	7	7	4.2	4	0	5	2	1	2	14	9.7
vs. Montana	11/28/12	*	28	3	6	.500	2	5	.400	0	0	.000	1	4	5	4.3	4	0	2	1	0	1	8	9.4
at Iowa State	12/01/12	*	28	3	8	.375	1	5	.200	1	2	.500	1	2	3	4.1	2	0	2	1	0	2	8	9.3
UTAH	12/08/12	*	21	0	6	.000	0	4	.000	0	0	.000	0	5	5	4.2	1	0	1	3	0	0	0	8.2
at Weber State	12/15/12		11	0	2	.000	0	1	.000	0	0	.000	1	1	2	4.0	0	0	0	1	0	0	0	7.4
EASTERN NM	12/18/12		11	2	3	.667	1	1	1.000	1	2	.500	0	2	2	3.8	0	0	0	0	0	0	6	7.3
at Baylor	12/21/12		11	1	1	1.000	0	0	.000	0	0	.000	0	0	0	3.5	3	0	0	0	0	0	2	6.8
NORTHERN ARIZONA	12/27/12	*	19	2	4	.500	0	1	.000	2	3	.667	2	2	4	3.5	1	0	2	0	1	3	6	6.8
vs. Virginia Tech	12/29/12	*	17	1	5	.200	0	2	.000	0	0	.000	2	2	4	3.6	1	0	4	1	0	0	2	6.4
LMU	01/03/13	*	13	1	5	.200	0	3	.000	2	2	1.000	0	3	3	3.5	2	0	0	2	0	0	4	6.3
at San Francisco	01/05/13	*	34	6	8	.750	3	4	.750	1	2	.500	1	6	7	3.8	2	0	1	1	1	2	16	6.9
PEPPERDINE	01/10/13	*	27	2	7	.286	0	4	.000	1	2	.500	0	4	4	3.8	2	0	6	1	0	3	5	6.8
at Santa Clara	01/12/13	*	23	6	8	.750	3	4	.750	0	0	.000	0	2	2	3.7	4	0	3	0	0	0	15	7.2
SAINT MARY'S	01/16/13	*	33	2	2	1.000	2	2	1.000	0	0	.000	0	4	4	3.7	0	0	3	2	1	0	6	7.2
SAN DIEGO	01/19/13	*	29	4	8	.500	1	4	.250	1	2	.500	2	5	7	3.9	0	0	4	2	0	2	10	7.3
at Gonzaga	01/24/13	*	20	1	6	.167	1	2	.500	3	3	1.000	1	3	4	3.9	2	0	1	1	0	1	6	7.2
at Portland	01/26/13	*	24	2	6	.333	1	4	.250	0	0	.000	0	3	3	3.8	5	1	3	2	0	2	5	7.1
at Pepperdine	01/31/13	*	25	0	3	.000	0	3	.000	0	0	.000	0	2	2	3.7	2	0	1	2	0	0	0	6.8
SANTA CLARA	02/02/13	*	32	3	4	.750	1	1	1.000	1	2	.500	0	8	8	3.9	1	0	3	0	0	2	8	6.9
at San Diego	02/07/13	*	28	0	7	.000	0	4	.000	0	0	.000	2	4	6	4.0	4	0	2	2	0	0	0	6.6
SAN FRANCISCO	02/09/13	*	31	6	12	.500	2	6	.333	4	4	1.000	0	3	3	4.0	2	0	1	0	0	1	18	7.0
PORTLAND	02/16/13	*	25	3	6	.500	1	3	.333	2	2	1.000	0	6	6	4.0	2	0	0	2	0	1	9	7.1
UTAH STATE	02/19/13	*	20	4	6	.667	2	4	.500	0	1	.000	1	2	3	4.0	4	0	1	1	0	1	10	7.2
at Saint Mary's	02/21/13	*	25	2	3	.667	1	2	.500	1	2	.500	0	0	0	3.9	2	0	1	0	0	1	6	7.2
GONZAGA	02/28/13	*	34	3	8	.375	3	5	.600	1	2	.500	2	3	5	3.9	1	0	2	2	0	0	10	7.3
at Loyola Marymount	03/02/13	*	27	3	7	.429	1	5	.200	1	2	.500	1	0	1	3.8	2	0	1	2	0	0	8	7.3
vs. San Diego	03/08/13	*	28	2	5	.400	0	2	.000	0	0	.000	0	4	4	3.8	5	1	1	1	0	0	4	7.2
WASHINGTON	03/19/13	*	32	1	4	.250	0	2	.000	2	2	1.000	0	4	4	3.8	2	0	3	1	0	2	4	7.1
MERCER	03/25/13	*	30	4	10	.400	4	8	.500	2	2	1.000	2	4	6	3.9	4	0	2	0	0	1	14	7.3
at Southern Miss	03/27/13	*	37	7	12	.583	5	9	.556	4	5	.800	2	8	10	4.1	3	0	4	0	0	0	23	7.7
vs. Baylor	04/02013																							
Totals		32	895	94	219	.429	46	126	.365	37	50	.740	22	120	142	4.1	78	2	71	37	4	33	271	7.7

## **CAREER STATISTICS (ALL GAMES)** GP GS Min Avg FG Pct 3FG Pct PF Avg **FGA** FT FTA Pct Off Def TR Avg FO Α TO Blk Stl Pts Year **FGA** 2009-10 20 0 63 3.2 18 .389 0 3 .000 5 8 .625 2 11 13 0.7 4 0 2 4 19 1.0 1 9 2010-11 29 0 150 5.2 10 32 .313 6 22 273 12 .583 5 19 24 8.0 13 0 4 0 8 33 1.1 2011-12 28 959 28.2 97 .455 50 133 376 .644 147 60 64 48 40 8.3 34 213 38 59 32 115 4.3 0 282 2012-13 35 32 895 25.6 94 219 .429 46 126 365 50 740 120 142 4.1 78 2 71 37 4 33 7.7 TOTAL 118 60 2067 17.5 208 482 .432 102 284 .359 87 129 .674 61 265 326 2.8 155 2 146 93 12 82 605 5.1

CAREE	r sta	TISTI	CS (C	ONF	EREN	ICE G	AMES	S)																	
Year	GP	GS	Min	Avg	FG	FGA	Pct	3FG	FGA	Pct	FT	FTA	Pct	Off	Def	TR	Avg	PF	FO	Α	TO	Blk	Stl	Pts	Avg
2009-10	8	0	24	3.0	3	7	.429	0	1	.000	2	4	.500	1	1	2	0.3	2	0	1	2	0	0	8	1.0
2010-11	11	0	40	3.6	2	7	.286	0	3	.000	3	7	.429	2	5	7	0.6	4	0	2	0	0	2	7	0.6
2011-12	15	9	426	28.4	41	88	.466	20	57	.351	20	33	.606	17	57	74	4.9	27	0	23	19	2	17	122	8.1
2012-13	16	16	430	26.9	44	100	.440	20	56	.357	18	25	.720	9	56	65	4.1	33	1	32	21	2	15	126	7.9
TOTAL	50	25	920	18.4	90	202	.446	40	117	.342	43	69	.623	29	119	148	3.0	66	1	58	42	4	34	263	5.3



1st H 2nd H 9, CSUN - 11/24/12 10, at Southern Miss - 3/27/13 REB AST 6, Pepperdine - 1/10/13 STL 4, vs. Florida State - 11/16/12 BI K 1, 4 times, last vs. SMC - 1/16/13 FGM 7. at Southern Miss - 3/27/13 FGA 12, twice, last at USM - 3/27/13 3PM 5, at Southern Miss – 3/27/13 3PA 9, at Southern Miss - 3/27/13 FTM 4, three times, last at USM - 3/27/13

5, twice, last at USM - 3/27/13

FTA

2012-13 SEASON HIGHS

CAR	EER HIGHS
PTS	26, Buffalo – 12/20/11
REB	10, at Southern Miss – 3/27/13
AST	6, Pepperdine – 1/10/13
STL	4, 3 times, last vs. FSU - 11/16/12
BLK	1, 12 times, last vs. SMC - 1/16/13
FGM	9, Buffalo – 12/20/11
FGA	16, Buffalo – 12/20/11
3PM	6, vs. San Francisco – 1/7/12
3PA	10, Buffalo – 12/20/11
FTM	6, at Portland – 2/4/12
FTA	9, at Portland – 2/4/12
	PTS REB AST STL BLK FGM FGA 3PM 3PA FTM

MISCELLANE	OUS	
	12-13	Career
Double-Figure PTS	12 (8-4)	21 (17-4)
20-plus Pts	1 (1-0)	5 (5-0)
Double-Figure REB	1 (1-0)	1 (1-0)
Double-Doubles	1 (1-0)	1 (1-0)
3-plus STL	3 (2-1)	6 (4-2)
3-plus BLK	0 (0-0)	0 (0-0)
3-plus 3-point FG	5 (4-1)	12 (11-1)
Scoring Leader	1 (0-1)	5 (4-1)
Rebound Leader	0 (0-0)	2 (2-0)
Assist Leader	2 (2-0)	3 (2-1)

**BYU BASKETBALL** 

2012-13 SEASON HIGHS

10, at SCU - 1/12/13 4, at SCU - 1/12/13

6, 3 times, last at Pepp - 1/31/13

4, 3 times, last vs. Utah St. - 2/19/13

3, twice, last vs. Portland - 2/16/13

2, 6 times, last at Pepp - 1/31/13

3, at Pepperdine - 1/31/13

8, at Gonzaga - 1/24/13

4, at Gonzaga - 1/24/13

6, at SCU - 1/12/13

8, at SCU - 1/12/13

20, Buffalo - 12/20/11

4. vs. Nevada - 11/25/11

9, vs. Nevada - 11/25/11

7, Buffalo - 12/20/11

6. Buffalo - 12/20/11

6, at SCU - 1/12/13

8, at SCU - 1/12/13

**MISCELLANEOUS** 

Double-Figure PTS

Double-Figure REB

3-plus 3-point FG

Scoring Leader

Rebound Leader

Assist Leader

Double-Doubles

20-plus Pts

3-plus STL

3-plus BLK

6, at San Francisco - 2/16/12

9. vs. Northern Arizona - 11/30/11

2, vs. Northern Arizona - 11/30/11

7, twice, last vs. Pepperdine - 2/11/12

12-13

1 (1-0)

0(0-0)

0 (0-0)

0(0-0)

1 (1-0)

0(0-0)

0 (0-0)

0 (0-0)

0(0-0)

0(0-0)

Career

6 (6-0)

1(1-0)

0 (0-0)

0 (0-0)

8 (6-2)

0(0-0)

2 (2-0)

0 (0-0)

1 (1-0)

7 (7-0)

GONZAGA

vs. San Diego

WASHINGTON

at Southern Miss

MERCER

vs. Baylor

at Loyola Marymount

**CAREER HIGHS** 

2, at Pepperdine - 1/31/13

PTS

1st H

2nd H

REB

AST

STL

BI K

FGM

**FGA** 

3PM

3PA

FTM

FTA

PTS

RFB

AST

STI

**BLK** 

FGM

FGA

3PM

3PA

FTM

FTA

20 — ANSON WINDER

6-3 • 195 • SOPHOMORE • GUARD • LAS VEGAS, NEV. (BISHOP GORMAN HS)

## 2012-13 SEASON - PPG: 2.1 RPG: 1.0 APG: 0.5 SPG: 0.4 BPG: 0.1 FG%: .380 3FG%: .250 FT%: .636

## Last Time Out

Played 2 minutes at Southern Miss in the NIT quarterfinals

## In 2012-13

- Scored a season-high 10 points and grabbed a season-high 4 rebounds at Santa Clara
- Had four-straight games with 6 points against San Diego, Gonzaga, Portland and Pepperdine
- Had 6 points, 1 rebound, 2 assists and 2 steals at Gonzaga
- Had 10 points and 4 rebounds at Santa Clara
- Had 6 points in 10 minutes vs. San Diego

## In 2011-12

Started 15 times and played in 34 games

02/28/13

03/02/13

03/08/13

03/19/13

03/25/13

03/27/13

04/02/13

7

2 0 0 .000 0 0 .000 0 0 000 0 0 0 1.1 1 0 0 1 0 0 0 2.3

4 0

3 0 0 .000 0 0 .000 0 0 .000 0 0 0 1.1 0 0 0 1 0 0 0 2.2

3 0

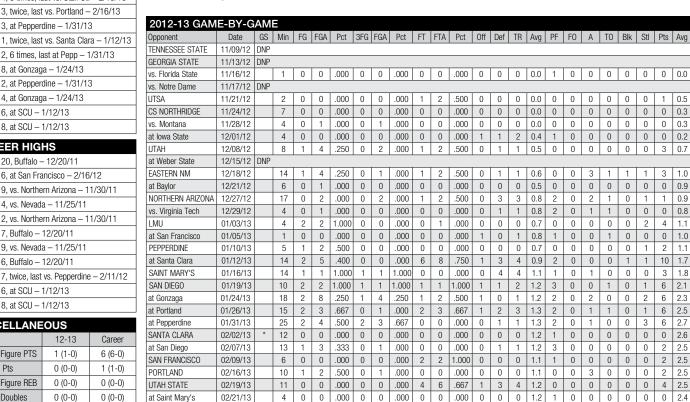
2 0 0 .000 0 0 .000 0 0 .000 0 0

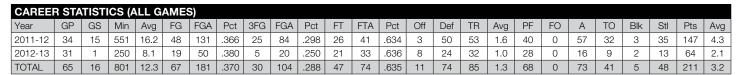
1 250

- Posted season highs of 20 points, 4 rebounds, 9 assists, 4 steals and 2 blocks
- Was BYU's assist leader in 7 games, scored in double figures 5 times and had 3-plus steals 7 times

## Other

- Parents are Chuck Winder and Teresa Williams
- Also recruited by Nevada, SMU, Portland, UC Riverside and Idaho





3

2

0 .000 0 0 .000

.333 0

.000

1

19 50 .380 5 20 .250

2

0 .000

0

.000

0

0 0

1

0 .000 1 0 1 1.2 1 0

2 .500 0

21 | 33 |

.000

.636 8 24

0

1

1

1 1.1

1 1.1

0 | 1.0 | 1 0 0 1 0 0 0 2.1

32 1.0 28

2 0

0

0 0

0

0 0

0 16 9 2

0 0

0 0

0 0

0

2

0 2.3

1 2.1

13 | 64 | 2.1

0

2.4

CAREE	r sta	TIST	ics (c	ONF	EREN	ICE G	AME	S)																	
Year	GP	GS	Min	Avg	FG	FGA	Pct	3FG	FGA	Pct	FT	FTA	Pct	Off	Def	TR	Avg	PF	FO	Α	TO	Blk	StI	Pts	Avg
2011-12	16	7	238	14.9	23	62	.371	10	36	.278	11	14	.786	1	26	27	1.7	26	0	19	11	0	20	67	4.2
2012-13	16	1	160	10.0	17	35	.486	5	14	.357	12	17	.706	6	12	18	1.1	21	0	10	4	1	11	51	3.2
TOTAL	32	8	398	12.4	40	97	.412	15	50	.300	23	31	.742	7	38	45	1.4	47	0	29	15	1	31	118	3.7



**BYU BASKETBALL** CORY CALVERT



10, ENMU - 12/18/12 5, vs. Washington - 3/19/13

10, ENMU - 12/18/12

4 FNMU - 12/18/12

2, ENMU - 12/18/12

**MISCELLANEOUS** 

Double-Figure PTS

Double-Figure REB

Double-Doubles

3-plus 3-point FG

Scoring Leader

Rebound Leader

Assist Leader

20-plus Pts

3-plus STL

3-plus BLK

4, vs. Washington - 3/19/13

3, vs. Washington - 3/19/13

6, vs. Washington - 3/19/13

5, vs. Washington - 3/19/13

2, 4 times, last vs. UW - 3/19/13

3, 2 times, last vs. Mercer - 3/25/13

12-13

1 (1-0)

0(0-0)

0(0-0)

0(0-0)

0(0-0)

0(0-0)

0(0-0)

0(0-0)

0(0-0)

0(0-0)

Career

1 (1-0)

0(0-0)

0(0-0)

0(0-0)

0(0-0)

0(0-0)

0 (0-0)

0 (0-0)

0(0-0)

0(0-0)

vs. San Diego

WASHINGTON

at Southern Miss

MERCER

vs. Baylor

Totals

03/08/13

03/19/13

03/25/13

03/27/13

04/02/13

5 0 1 .000 0 0 .000 0 0 .000 0 1 1 0.7 0 0 0 1 0 0

15 1 6 .167 1 5 .200 2 2 1.000 0 4 4 0.8 1 0 3 1 0 1 5 2.0

7

11 0 2 .000 0 2 .000 0 0 .000 1 0 1 0.9 1 0 2

0 | 200 |

0 2 .000

18 58

1, 5 times, last vs. UW - 3/19/13

1st H 2nd H

REB

AST

STL

BI K

FGM

**FGA** 

3PM

3PA

FTM

FTA

## 23 — CORY CALVERT

6-3 • 185 • FRESHMAN • GUARD • PARKER, COLO, (CHAPARRAL HS)

## 2012-13 SEASON - PPG: 1.9 RPG: 0.9 APG: 0.7 SPG: 0.2 BPG: 0.0 FG%: .310 3FG%: .185 FT%: .667

## Last Time Out

· Had 2 assists and 1 rebounds at Southern Miss in the NIT quarterfinals

## In 2012-13

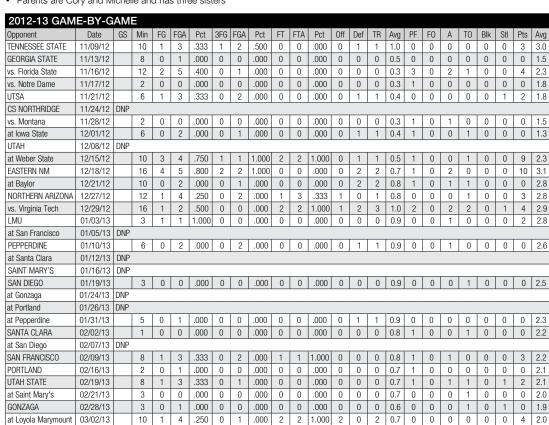
- Played 15 minutes against Washington and had 5 points, 4 rebounds, 3 assists and 1 steal
- · Had 4 points and 2 rebounds at Loyola Marymount
- Against Virginia Tech had 4 points, 3 rebounds, 2 assists and 1 steal
- Had his first double-figure point performance of the season against ENMU, tallying a carer-high 10 points and going 2 for 2 from the 3-point line

Had 9 points on 3 of 4 shooting at Weber State

## Before BYU

- Named the 2012 5A MVP in Colorado by the Denver Post and MaxPreps.com
- Led Chaparral to the 2012 5A state title and a 25-3 record while averaging 22.3 points, 6.0 rebounds and 5.1 assists

Parents are Corv and Michelle and has three sisters



2 .000

0

3 .000

0

1

1

0

0.8 0 0

CAREE	R STA	TIST	ICS (A	ALL G	AMES	S)																			
Year	GP	GS	Min	Avg	FG	FGA	Pct	3FG	FGA	Pct	FT	FTA	Pct	Off	Def	TR	Avg	PF	FO	Α	TO	Blk	Stl	Pts	Avg
2012-13	27	0	200	7.4	18	58	.310	5	27	.185	10	15	.667	5	18	23	0.9	17	0	18	15	0	5	51	1.9
TOTAL	27	0	200	7.4	18	58	.310	5	27	.185	10	15	.667	5	18	23	0.9	17	0	18	15	0	5	51	1.9

.310 5 27 .185 10 15 .667 5 18 23 0.9

CAREE	R STA	TISTI	ICS (C	ONF	EREN	ICE G	AME	S)																	
Year	GP	GS	Min	Avg	FG	FGA	Pct	3FG	FGA	Pct	FT	FTA	Pct	Off	Def	TR	Avg	PF	FO	Α	TO	Blk	Stl	Pts	Avg
2012-13	10	0	44	4.4	3	13	.231	0	5	.000	3	3	1.000	2	2	4	0.4	3	0	3	4	0	1	9	0.9
2012-13	10	0	44	4.4	3	13	.231	0	5	.000	3	3	1.000	2	2	4	0.4	3	0	3	4	0	1	9	0.9



Stl Pts

Λ 3 3.0

0

0

0 0 1.8

0

0

0 0 2.6

0

0 0 3 2.8

0 1 4 2.9

Avg

0 1.5

4 2.3

1.8

2

0 0 1.3

0 2.8

2 2.8

0 0 2.3

0 0 2.2

3 2.2

0 1.9

4

0 2.0

51

2 2.1

0 2.0

0 1.9

2.0

0 0 21

1

0

Λ

0

0

0 0 0 1.9

0 0

1 1

18 15 BYU BASKETBALL NATE AUSTIN

2012-13 SEASON HIGHS

9, at Gonzaga - 1/24/13

6, at Baylor - 12/21/12

7, at Gonzaga - 1/24/13

4, vs. ENMU - 12/18/12

9, vs. USD - 1/19/13

1st H 2nd H

REB

AST

## 33 — NATE AUSTIN

6-11 • 230 • SOPHOMORE • FORWARD • ALPINE, UTAH (LONE PEAK HS)

## 2012-13 SEASON - PPG: 3.5 RPG: 4.4 APG: 0.5 SPG: 0.5 BPG: 0.6 FG%: .476 3FG%: .200 FT%: .568

## Last Time Out

· Had 4 points, 8 rebounds and 1 assists at Southern Miss in the NIT quarterfinals

## In 2012-13

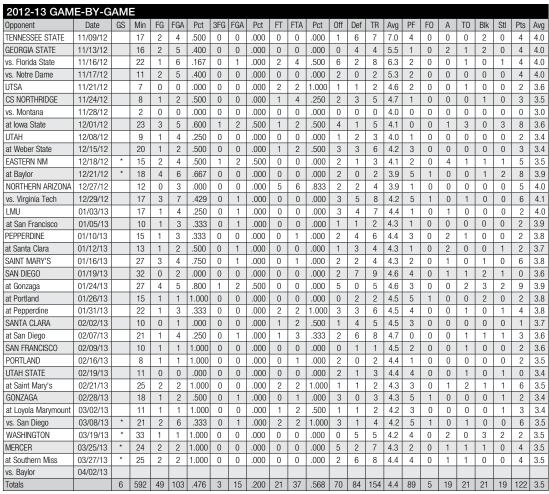
- Has hit 11 of 16 from the field in the last 7 games
- Posted 4 points, 7 rebounds and 1 block vs. Washington
- · Had 9 points, 5 rebounds, 3 blocks and 2 steals at Gonzaga
- Posted 6 points and 8 rebounds vs. Virginia Tech
- · Had 8 points, 2 rebounds, 1 block and 2 steals at Baylor
- Tallied a season-high 8 points and hit his first 3-pointer of the season against lowa State

## In 2011-12

- Played in every game and started 1 game
- Posted season highs of 15 points, 10 rebounds, 3 assists and 2 blocks
- · Career-high 15 points came on 7 of 8 shooting vs. Weber State

## Other

- Served a mission for The Church of Jesus Christ of Latter-day Saints in McAllen, Texas
- · Also recruited by Boise State and Utah State





CAR	EER HIGHS
PTS	15, Weber State - 12/07/11
REB	10, at Gonzaga – 2/23/12
AST	4, ENMU – 12/18/12
STL	3, at lowa State - 12/01/12
BLK	3, at GU - 1/24/13, vs. UW - 3/19/13
FGM	7, Weber State - 12/07/11
FGA	8, Weber State - 12/07/11
3PM	1, 10 times, last at Gonzaga - 1/24/13
3PA	2, 11 times, last at Gonzaga – 1/24/13
FTM	5, NAU – 12/27/12
FTA	6, NAU – 12/27/12

MISCELLANE	OUS	
	12-13	Career
Double-Figure PTS	0 (0-0)	2 (2-0)
20-plus Pts	0 (0-0)	0 (0-0)
Double-Figure REB	0 (0-0)	0 (0-0)
Double-Doubles	0 (0-0)	0 (0-0)
3-plus STL	1 (0-1)	1 (0-1)
3-plus BLK	2 (1-1)	2 (1-1)
3-plus 3-point FG	0 (0-0)	0 (0-0)
Scoring Leader	0 (0-0)	0 (0-0)
Rebound Leader	3 (3-0)	7 (6-1)
Assist Leader	0 (0-0)	0 (0-0)

CAREE	R STA	TIST	CS (A	LL G	AME:	S)																			
Year	GP	GS	Min	Avg	FG	FGA	Pct	3FG	FGA	Pct	FT	FTA	Pct	Off	Def	TR	Avg	PF	FO	Α	TO	Blk	Stl	Pts	Avg
2011-12	35	1	450	12.9	58	107	.542	7	23	.304	20	39	.513	53	79	132	3.8	95	6	19	20	15	9	143	4.1
2012-13	35	6	592	16.9	49	103	.476	3	15	.200	21	37	.568	70	84	154	4.4	89	5	19	21	21	19	122	3.5
TOTAL	70	7	1042	14.9	107	210	.510	10	38	.263	41	76	.539	123	163	286	4.1	184	11	38	41	36	28	265	3.8

CAREE	r sta	TIST	ICS (C	ONF	EREN	ICE G	AME	S)																	
Year	GP	GS	Min	Avg	FG	FGA	Pct	3FG	FGA	Pct	FT	FTA	Pct	Off	Def	TR	Avg	PF	FO	Α	ТО	Blk	Stl	Pts	Avg
2011-12	16	1	230	14.4	28	52	.538	2	10	.200	12	22	.545	33	36	69	4.3	48	4	9	8	5	5	70	4.4
2012-13	16	0	281	17.6	20	39	.513	1	8	.125	7	15	.467	29	39	68	4.3	41	2	8	9	10	9	48	3.0
TOTAL	32	1	511	16.0	48	91	.527	3	18	.167	19	37	.514	62	75	137	4.3	89	6	17	17	15	14	118	3.7



BYU BASKETBALL IAN HARWARD

# 2012-13 SEASON HIGHS

## 42 - IAN HARWARD

6-11 • 215 • FRESHMAN • CENTER • OREM, UTAH (OREM HS)

## 2012-13 SEASON - PPG: 1.0 RPG: 1.0 APG: 0.0 SPG: 0.1 BPG: 0.1 FG%: .333 3FG%: .000 FT%: .667

## Last Time Out

· Did not play at Southern Miss in the NIT quarterfinals

## In 2012-13

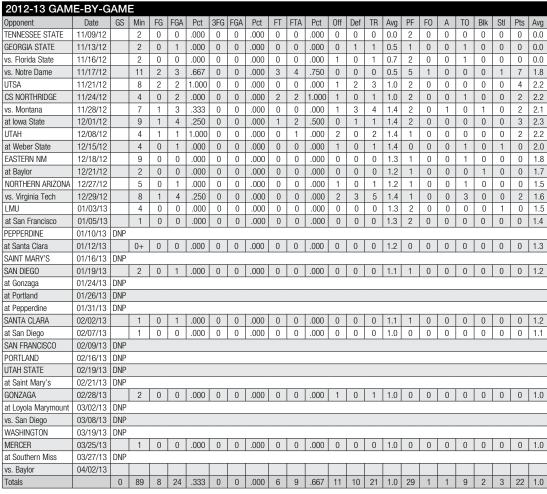
- · Had 2 points and 5 rebounds vs. Virginia Tech
- · Had 2 points, a career-best 4 rebounds and his first career block and first career assist vs. Montana
- · Scored 4 points and added a career-best 3 boards vs. UTSA
- Scored 7 points vs. Notre Dame on 2 of 3 shooting from the field and 3 of 4 shooting from the free throw line and added 1 steal
- Had 1 rebound vs. Florida State and 1 vs. Georgia State

## Before BYU

- Helped Orem to a 15-7 record and averaged 14.0 points per game
- · Played for the Pump 'N Run AAU team run by John Palica and coached by O'Connor and Todd Phillips

## Other

- · Parents are Brad and Alice Harward
- · Wife's name is Sarah



PTS	7, vs. Notre Dame – 11/17/12
1st H	7, vs. Notre Dame – 11/17/12
2nd H	2, vs. VT - 12/29/12
REB	5, vs. VT – 12/29/12
AST	1, vs. Montana – 11/28/12
STL	1, 3 times, last vs. LMU - 1/3/13
BLK	1, twice, last vs. Baylor - 12/21/12
FGM	2, twice, last UTSA - 11/21/12
FGA	4, twice, last vs. VT - 12/29/12
3PM	_
3PA	_
FTM	3, vs. Notre Dame - 11/17/12
FTA	4, vs. Notre Dame - 11/17/12

MISCELLANE	OUS	
	12-13	Career
Double-Figure PTS	0 (0-0)	0 (0-0)
20-plus Pts	0 (0-0)	0 (0-0)
Double-Figure REB	0 (0-0)	0 (0-0)
Double-Doubles	0 (0-0)	0 (0-0)
3-plus STL	0 (0-0)	0 (0-0)
3-plus BLK	0 (0-0)	0 (0-0)
3-plus 3-point FG	0 (0-0)	0 (0-0)
Scoring Leader	0 (0-0)	0 (0-0)
Rebound Leader	0 (0-0)	0 (0-0)
Assist Leader	0 (0-0)	0 (0-0)

CAREE	R STA	TIST	CS (A	LL G	AMES	S)																			
Year	GP	GS	Min	Avg	FG	FGA	Pct	3FG	FGA	Pct	FT	FTA	Pct	Off	Def	TR	Avg	PF	FO	Α	TO	Blk	Stl	Pts	Avg
2012-13	22	0	89	4.0	8	24	.333	0	0	.000	6	9	.667	11	10	21	1.0	29	1	1	9	2	3	22	1.0
2012-13	22	0	89	4.0	8	24	.333	0	0	.000	6	9	.667	11	10	21	1.0	29	1	1	9	2	3	22	1.0

CAREE	r sta	ITSTI	CS (C	ONF	EREN	ICE G	AME:	S)																	
Year	GP	GS	Min	Avg	FG	FGA	Pct	3FG	FGA	Pct	FT	FTA	Pct	Off	Def	TR	Avg	PF	FO	Α	ТО	Blk	Stl	Pts	Avg
2012-13	7	0	11	1.6	0	2	.000	0	0	.000	0	0	.000	1	0	1	0.1	6	0	0	0	0	1	0	0.0
2012-13	7	0	11	1.6	0	2	.000	0	0	.000	0	0	.000	1	0	1	0.1	6	0	0	0	0	1	0	0.0



Scan for Harward's bio on

BYU BASKETBALL BRONSON KAUFUSI



2, LMU - 1/3/13, Portland - 2/16/13

1, twice, last, vs Gonzaga - 2/28/13

1, 3 times, last vs. Gonzaga - 2/28/13

12-13

0 (0-0)

0(0-0)

0(0-0)

0(0-0)

0(0-0)

0(0-0)

0 (0-0)

0(0-0)

0(0-0)

0(0-0)

Career

0 (0-0)

0(0-0)

0(0-0)

0(0-0)

0(0-0)

0(0-0)

0 (0-0)

0 (0-0)

0(0-0)

0(0-0)

1, 5 times, last at LMU - 3/2/13

5, USF - 2/9/13

5, USF - 2/9/13

6, at LMU - 3/2/13

2, USU - 2/19/13

3, at LMU - 3/2/13

4, Gonzaga – 2/28/13

**MISCELLANEOUS** 

Double-Figure PTS

Double-Figure REB

Double-Doubles

3-plus 3-point FG

Scoring Leader

Rebound Leader

Assist Leader

20-plus Pts

3-plus STL

3-plus BLK

2. USF - 2/9/13

1st H

2nd H

REB

AST

STL

BI K

FGM

**FGA** 

3PM

3PA

FTM

FTA

44 - BRONSON KAUFUSI

6-7 • 260 • FRESHMAN • FORWARD • PROVO, UTAH (TIMPVIEW HS)

## 2012-13 SEASON - PPG: 1.1 RPG: 1.7 APG: 0.1 SPG: 0.3 BPG: 0.2 FG%: .643 3FG%: .000 FT%: .273

## Last Time Out

· Played 7 minutes at Southern Miss in the NIT quarterfinals and had 1 block and 2 rebounds

## In 2012-13

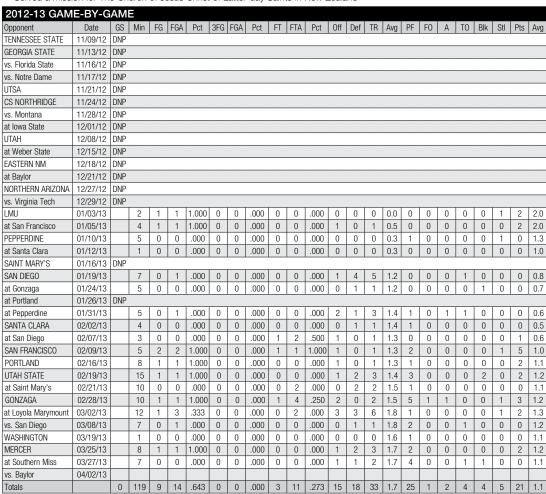
- · Grabbed a season-high 6 rebounds at LMU in the final regular season game of the year
- · Had 2 points and 1 steal in his collegiate basketball debut vs. LMU
- · Scored a season-high 5 points against San Francisco

## Before BYU

- · Played basketball and football at Timpview High School
- Averaged 16.5 points per game as a sophomore and 15.0 points per game as a junior

## ...

- · Parents are Steve (an assistant coach on the BYU football team) and Michelle and has four siblings
- Also plays for the BYU football team
- · Registered 23 tackles, 5.5 tackles for loss, 4.5 sacks, 1 pass breakup and 1 fumble recovery as a freshman in 2012
- Served a mission for The Church of Jesus Christ of Latter-day Saints in New Zealand



CAREE	r sta	TIST	ICS (A	ALL G	AMES	S)																			
Year	GP	GS	Min	Avg	FG	FGA	Pct	3FG	FGA	Pct	FT	FTA	Pct	Off	Def	TR	Avg	PF	FO	Α	TO	Blk	Stl	Pts	Avg
2012-13	19	0	119	6.3	9	14	.643	0	0	.000	3	11	.273	15	18	33	1.7	25	1	2	4	4	5	21	1.1
TOTAL	19	0	119	6.3	9	14	.643	0	0	.000	3	11	.273	15	18	33	1.7	25	1	2	4	4	5	21	1.1

CAREE	R STA	TIST	CS (C	ONF	EREN	ICE G	AME	S)																	
Year	GP	GS	Min	Avg	FG	FGA	Pct	3FG	FGA	Pct	FT	FTA	Pct	Off	Def	TR	Avg	PF	FO	Α	TO	Blk	Stl	Pts	Avg
2012-13	14	0	81	5.8	7	11	.636	0	0	.000	3	11	.273	12	12	24	1.7	13	1	2	2	1	5	17	1.2
2012-13	14	0	81	5.8	7	11	.636	0	0	.000	3	11	.273	12	12	24	1.7	13	1	2	2	1	5	17	1.2



**BYU BASKETBALL** THE LAST TIME

5 players scored in double figures 2/9/13 vs. San Francisco, 99-76 L, Zylstra - 18, Haws - 16, Davies - 13, Cusick - 12, Carlino - 10

6 players scored in double figures
12/7/11 vs. Weber State, 94-66 W, Hartsock - 19, Austin - 15, Abouo - 15, Rogers - 15, Zylstra - 15, Davies - 11

No players scored in double figures at Air Force, 39-70 I

One player recorded a double-double

Brandon Davies, 26 points, 10 rebounds

Two players recorded a double-double
3/27/13 at Southern Miss
Brandon Davies, 12 points, 13 rebounds
Brock Zylstra, 23 points, 10 rebounds

Two double-digit rebounders

Davies and Zylstra - 13 and 10 rebounds

Six players had 5 or more rebounds 1/1/11 vs. Fresno Pacific, C. Collinsworth-8, Rogers-5, Emery-5, Hartsock-5, Abouo-5, Davies-5

Five players had 6 or more rebounds

vs. Chicago State, Abouo-8, K. Collinsworth-7, Rogers-7, Anderson-6, C. Collinsworth-6, Davies-6

Four players had 9 or more rebounds

vs. Seton Hall, Cummard-12, Plaisted-9 Young-9, Ainge-9

Two players fouled out

vs. Gonzaga Nate Austin, Bronson Kaufusi

Three or more players fouled out

vs. Wake Forest Chris Miles, Gavin MacGregor, Charles Abouo

A BYU player received a technical foul 3/2/13 at LMU, Craig Cusick

**An opponent player received a technical foul** 2/21/13 at Saint Mary's, Brad Waldow & Mitchell Young

**BYU Coach received a technical foul** 3/8/12 vs. Gonzaga - Dave Rose

An opponent Coach received a technical foul 1/19/13 vs. San Diego, Bill Grier

A BYU player ejected from a game 11/23/02 vs. Kansas State

Travis Hansen (2 technical fouls)

An opponent player ejected from a game 1/30/10 vs. Utah - Marshall Henderson (flagrant foul)

A coach ejected from the game
11/30/05 vs. Lamar (at Delta Center)
Lamar coach Billy Tubbs (2 technical fouls)

AT LEAST two players scored 20+ points 3/27/13 at Southern Miss, Tyler Haws 25, Brock Zylstra 23

Three players scored 20+ points 3/19/13 vs. Washington, Haws 37, Davies 22, Carlino 20

Four players scored 20+ points
1/13/79 vs. UNM, D. Ainge-27, Scott Runia-25,
Devin Durrant-20, Alan Taylor-20

Two players scored 25+ points
3/18/10 vs. Florida-NCAA 1st Round
Jimmer Fredette 37, Michael Loyd, Jr. 26

A player scored 30+ points 3/19/13 vs. Washington, 7

vs. Washington, Tyler Haws, 37

A player attempted 20 or more field goals 3/27/13 at Southern Miss, Tyler Haws, 22

A player with 5 or more steals 1/5/13 at San Francisco, Matt Carlino, 5

A player had double-digit assists 11/13/12 vs. Tennessee State, Matt Carlino, 10

A player made double-digit free throws 3/25/13 vs. Mercer, Brandon Davies (10-11)

A player shot 100% at the free throw line (min. 8 atts) 3/2/13 at LMU, Tyler Haws (14-14)

A player shot 100% from the floor (min. 5 atts) 1/7/12 vs. San Francisco, Brock Zylstra (8-8)

A player shot 100% on threes (min. 3 atts) 1/7/12 vs. San Francisco, Brock Zylstra (6-6)

Did not make a three 11/22/96 vs. CS Fullerton (0-9)

Last time opponent did not make a three 2/2/08 at Wyoming (0-15)

BYU had six or fewer turnovers

BYU committed 25-plus turnovers vs. Pepperdine, 86-67 W (29)

BYU committed 11 or less team fouls in a game

at Pepperdine, 11

BYU scored 90 points 3/25/13 vs. Mercer, 90-71 W

BYU scored 100 points

vs. Wyoming, 102-78 W

**BYU scored 110 points** 12/22/09 vs. Nevada 110-104 W

BYU scored less than 50 points in a game 1/15/08 at UNLV 41-70 L

Held opponent to less than 50 points in a game 12/10/11 at Utah 61-42 W

**BYU** scored less than 40 points in a game 2/21/05 at Air Force 39-70 L

**Held opponent to less than 40 points in a game** 11/23/10 vs. Mississippi Valley State 83-36 W

**Shot 60% from the field** 3/6/10 at TCU, (.623), 38-61

Opponent shot 60% from the field 12/22/05 at Utah State, (.600), 36-60

Shot 70% from the field in a half

Did not miss a 2-point FG attempt in a half 2/23/04 vs. Air Force, 13-13 inside the arc, (14-17, .824

overall)

Shot less than 30% from the field

at Air Force, (.280), 14-50

Shot 100% from the free throw line

Shot 90% from the free throw line (at least 10 attempts) 3/19/13 vs. Washington, (.913), 21-23

Shot less than 50% from the free throw line 11/20/08 vs. North Florida, (.400), 4-10

**Shot 60% on 3-pointers** 1/7/12 vs. San Francisco, (.632), 12-19

**Shot 70% on 3-pointers** 1/26/08 vs. New Mexico, (.813), 13-16

Opponent scored less than 20 points in the 1st half 12/10/11 at Utah, 17 (25-17, 61-42 W)

Opponent scored less than 20 points in the 2nd half 1/10/13 vs. Pepperdine, 16 (46-16, 76-51 W)

**BYU** scored less than 20 points in the 1st half 2/21/05 at Air Force, 13 (BYU trailed 13-37)

BYU scored less than 20 points in the 2nd half

Opponent scored 50 or more points in a half 2/9/13 vs. San Francisco, 60 (second half)

BYU scored 50 or more points in the first half 12/29/12 vs. Virginia Tech, 56

**BYU** scored 50 or more points in the second half 3/19/13 vs. Washington, 57

**BYU** scored 60 or more points in the first half 11/20/10 vs. Chicago State, 60

BYU scored 60 or more points in the second half

vs. Nevada, 6

Won by 50 or more points (largest margin ever)

12/22/06 vs. W. Oregon (62) 102-40

Won by 50 or more points 11/23/10 vs. Mississippi Valley State (50) 86-36

Won by 40 or more points 1/3/13 vs. LMU (41) 92-51

**Won by 30 or more points** 1/3/13 vs. LMU (41) 92-51

Won by 25 or more points vs. Pepperdine (25) 76-51

**Lost by 35-plus points** 11/22/04 vs. North Carolina (36) 86-50

**Lost by 30-plus points** 2/21/05 at Air Force (31) 39-70

Lost by 25-plus points

at UNLV (29) 70-41

Played an overtime game

vs. Florida, 74-83 (OT)

Won in single overtime 2/26/08 at New Mexico, 70-69

Lost in overtime 3/24/11 vs. Fl

vs. Florida, 74-83 (OT)

Played a double OT game 11/26/10 vs. South Florida, 77-75 (2OT)

Played a triple OT game 2/28/98 at UTEP 76-75 W (3OT)

Won 15-straight games 2009-10 (15)

Won 10-straight games 2010-11 (10)

Lost 3-straight games

Lost 3-straight games 2004-05 (three times) last time - @ New Mexico, @ Air Force, @ Utah

Lost 4-straight games 2004-05 @ New Mexico, @ Air Force, @ Utah, UNLV

Lost 5-straight games 2004-05 @ UNM, @ AFA, @ Utah, UNLV, vs. UNM (at MWC)

Lost 9-straight games

Lost 10-straight games

1996-97 (21) - school record

Played an NCAA tournament game 3/15/12 vs. Marquette-NCAA 2nd Round, 68-88

Won an NCAA Tournament game 3/13/12 vs. lona-NCAA 1st Round, 78-72

 Won two NCAA Tournament games

 1980-81
 Princeton 60-51, UCLA 78-55, Notre Dame

 51-50, then lost to Virginia 60-74

 2010-11
 Wofford 74-66, Gonzaga 89-67

Won three NCAA Tournament games
1980-81 Princeton 60-51, UCLA 78-55, Notre Dame
51-50, then lost to Virginia 60-74

Played in the NIT 3/25/13 vs. Me vs. Mercer, 90-71W

Won an NIT game 3/27/13 at Southern Miss 79-62 W

Won two NIT games 2012-13 Washington, 90-79, Mercer 90-79, Southern Miss 79-62

Won three NIT games 2012-13 Advanced to NIT semifinals 1965-66 NIT CHAMPIONS

1950-51 NIT CHAMPIONS Won a conference tournament 2000-01

Won a regular season conference title

Won a conference regular season outright 2007-08

Defeated a ranked team 2/2/12 vs. Gonzaga (24/RV), 83-73

**Defeated a ranked team at home** 2/2/12 vs. Gonzaga (24/RV), 83-73

Defeated a ranked team on the road 2/26/11 at SDSU (6/4), 80-67 Was ranked in the top 25 AP Poll

Was ranked in the top 25 Coaches Poll 3/29/11 Ranked 13th

Finished season ranked in the top 25 polls 2010-11 10th (AP), 13th (Coaches)

Official Basketball Box Score -- Game Totals -- Final Statistics Tennessee State vs BYU

11/09/12 7:05 pm at Provo, Utah, Marriott Center

## Tennessee State 66 • 0-1, 0-0 OVC

			Total	3-Ptr		Rel	boun	ds							
##	Player		FG-FGA	FG-FGA	FT-FTA	Off	Def	Tot	PF	TP	Α	TO	Blk	Stl	Min
01	THORNTON, Kellen	*	9-18	2-5	0-0	4	4	8	2	20	1	3	0	1	31
02	MILLER, Patrick	*	3-10	2-3	4-4	0	4	4	4	12	9	3	0	3	33
04	RHETT, M.J.	*	1-3	0-0	3-5	3	5	8	3	5	0	2	0	1	17
33	COVINGTON, Robert	*	2-12	0-2	5-6	1	4	5	5	9	1	1	2	2	19
45	CYPHERS, Jordan	*	2-8	1-4	2-3	0	1	1	2	7	0	3	2	1	25
03	BUTCHER, Kharon		1-6	1-4	0-0	1	2	3	4	3	2	0	0	0	21
05	HARRIS, Jay		0-0	0-0	0-2	1	0	1	3	0	1	3	0	0	13
22	FREDRICK, Tashan		0-0	0-0	0-0	0	1	1	0	0	0	0	0	0	6
24	McCLUNG, Devante		1-2	0-0	0-1	0	2	2	1	2	0	2	0	0	10
32	WELLIAN, Chaed		0-2	0-1	0-0	0	0	0	0	0	0	0	0	0	5
44	GREEN, Michael		4-7	0-2	0-2	2	2	4	0	8	1	0	0	0	20
	Team					2	1	3							
	Totals	T	23-68	6-21	14-23	14	26	40	24	66	15	17	4	8	200

FG % 1st Half: 10-26 38.5% 2nd half: 13-42 31.0% Game: 23-68 33.8% 3FG % 1st Half: 4-11 36.4% 2nd half: 21-10 20.0% Game: 6-21 28.6% FT % 1st Half: 4-7 57.1% 2nd half: 10-16 62.5% Game: 14-23 60.9%

Deadball Rebounds 3

## BYU 81 • 1-0, 0-0 WCC

			Total	3-Ptr		Rel	oun	ds							
##	Player		FG-FGA	FG-FGA	FT-FTA	Off	Def	Tot	PF	TP	Α	TO	Blk	Stl	Min
00	DAVIES, Brandon	*	7-9	0-0	2-4	0	7	7	4	16	3	5	4	2	31
03	HAWS, Tyler	*	7-15	0-2	8-9	0	4	4	1	22	1	1	0	0	30
10	CARLINO, Matt	*	3-6	0-3	3-4	0	5	5	2	9	10	4	0	1	30
12	SHARP, Josh	*	3-5	0-0	1-2	1	2	3	3	7	1	3	2	0	26
13	ZYLSTRA, Brock	*	4-7	2-4	1-1	0	4	4	2	11	1	1	0	0	22
01	DELGADO, Raul		0-0	0-0	0-0	0	0	0	0	0	0	0	0	1	5
02	CUSICK, Craig		2-4	1-1	1-5	0	4	4	0	6	4	3	0	0	22
05	AMBROSINO, Agustin		1-2	1-2	0-0	0	0	0	1	3	0	0	0	0	5
23	CALVERT, Cory		1-3	1-2	0-0	0	1	1	0	3	0	0	0	0	10
33	AUSTIN, Nate		2-4	0-0	0-0	1	6	7	4	4	0	0	2	0	17
42	HARWARD, Ian		0-0	0-0	0-0	0	0	0	2	0	0	0	0	0	2
	Team					1	4	5							
	Totals		30-55	5-14	16-25	3	37	40	19	81	20	17	8	4	200

FG % 1st Half: 14-29 48.3% 2nd half: 16-26 61.5% Game: 30-55 54.5% 3FG % 1st Half: 2-9 22.2% 2nd half: 3-5 60.0% Game: 5-14 35.7% FT % 1st Half: 4-5 80.0% 2nd half: 12-20 60.0% Game: 16-25 64.0%

Officials: James Giron, Marc Beasley, Jeffrey Kent Technical fouls: Tennessee State-None. BYU-None Attendance: 16283

Score by periods	1st	2nd	Total
Tennessee State	28	38	66
BYU	34	47	81

Last FG - TSU 2nd-01:13, BYU 2nd-00:49. Largest lead - TSU by 5 1st-12:52, BYU by 19 2nd-02:07.

7/0 Chance Break Bench 17 11 2 13 17 2 18 16

Score tied - 5 times. Lead changed - 8 times.

## Official Basketball Box Score -- Game Totals -- Final Statistics Georgia State vs BYU 11/13/12 7:05 pm at Provo, Utah, Marriott Center

## Georgia State 62 • 0-2

			Total	3-Ptr		Rel	boun	ds							
##	Player		FG-FGA	FG-FGA	FT-FTA	Off	Def	Tot	PF	TP	Α	TO	Blk	Stl	Min
12	White, Devonta	k	5-17	0-6	4-4	1	4	5	0	14	3	5	0	3	36
22	Hunter, R.J.	k	2-9	0-5	8-9	2	5	7	1	12	2	2	1	2	34
23	Atkins, Manny	k	9-18	3-6	0-0	2	6	8	2	21	1	1	0	3	36
33	Crider, Markus *	k	0-0	0-0	0-0	0	1	1	1	0	0	2	0	0	13
45	Burguillos, Denny	k	4-6	0-0	1-2	3	3	6	4	9	0	0	1	1	28
02	Green, Ryann		0-1	0-1	0-0	0	0	0	0	0	0	0	0	0	1
20	Travers, David		0-0	0-0	0-0	0	0	0	0	0	1	0	0	1	3
21	Solomon, Cameron		0-3	0-0	0-0	1	0	1	0	0	0	2	0	0	5
25	Richardson, Rashaad		3-9	0-4	0-0	0	2	2	4	6	2	1	0	3	32
31	Shipes, T.J.		0-2	0-0	0-0	1	0	1	2	0	0	1	0	0	8
50	Vincent, James		0-0	0-0	0-0	1	0	1	0	0	0	0	1	0	4
	Team					0	1	1							
	Totals		23-65	3-22	13-15	11	22	33	14	62	9	14	3	13	200

FG % 1st Half: 9-34 26.5% 2nd half: 14-31 45.2% Game: 23-65 35.4% 3F6 % 1st Half: 2-12 16.7% 2nd half: 1-10 10.0% Game: 3-22 13.6% FT% 1st Half: 6-6 10.00 2nd half: 7-9 77.8% Game: 13-15 86.7%

## BYU 80 • 2-0

ъ.	0 00 4 2 0														
			Total	3-Ptr		Re	ooun	ds							
##	Player		FG-FGA	FG-FGA	FT-FTA	Off	Def	Tot	PF	TP	Α	ТО	Blk	Stl	Min
00	DAVIES, Brandon	*	10-14	0-0	8-10	2	7	9	3	28	3	3	3	2	29
03	HAWS, Tyler	*	8-12	4-6	2-2	1	6	7	0	22	5	4	0	2	32
10	CARLINO, Matt	*	5-8	1-2	0-0	0	4	4	1	11	7	4	0	4	32
12	SHARP, Josh	*	2-4	0-0	0-0	3	3	6	2	4	0	1	0	1	25
13	ZYLSTRA, Brock	*	3-7	2-5	0-0	0	2	2	3	8	1	1	0	1	16
01	DELGADO, Raul		0-1	0-1	0-0	1	3	4	2	0	1	0	0	0	10
02	CUSICK, Craig		1-5	1-4	0-0	0	1	1	1	3	2	1	0	2	23
05	AMBROSINO, Agustin		0-2	0-2	0-0	0	0	0	1	0	0	0	1	0	7
23	CALVERT, Cory		0-1	0-0	0-0	0	0	0	0	0	0	0	0	0	8
33	AUSTIN, Nate		2-5	0-0	0-0	0	4	4	1	4	2	1	2	0	16
42	HARWARD, Ian		0-1	0-0	0-0	0	1	1	1	0	0	1	0	0	2
	Team					1	2	3							
	Totals		31-60	8-20	10-12	8	33	41	15	80	21	16	6	12	200

Officials: Michael Reed, Gregory Nixon, Mark Cook Technical fouls: Georgia State-None. BYU-None. Attendance: 13181

Score by periods	1st	2nd	Total
Georgia State	26	36	62
BYU	44	36	80

Points GSU BYU

Last FG - GSU 2nd-00:23, BYU 2nd-02:00. Largest lead - GSU None, BYU by 29 1st-10:31.

Score tied - 0 times. Lead changed - 0 times.

## Official Basketball Box Score -- Game Totals -- Final Statistics Florida State vs BYU 11/16/12 7:10 p.m. at Brooklyn, N.Y. (Barclays Center)

## Florida State 88 • 2-1

		Total	3-Ptr		Rel	oour	ıds							
##	Player	FG-FGA	FG-FGA	FT-FTA	Off	Def	Tot	PF	TP	Α	TO	Blk	Stl	Min
10	White, Okaro f	5-6	1-2	6-7	0	6	6	2	17	2	2	2	0	23
11	Turpin, Kiel	1-3	0-0	0-0	3	2	5	1	2	1	0	2	1	14
05	Brandon, Montay	0-3	0-2	1-4	0	3	3	3	1	3	2	0	0	19
21	Snaer, Michael	4-9	3-5	5-5	0	10	10	2	16	4	5	0	1	32
30	Miller, Ian	6-8	3-5	0-0	2	1	3	3	15	2	2	0	0	27
01	Bookert, Devon	5-7	3-4	2-3	1	4	5	4	15	5	2	1	1	20
02	Shannon, Terrance	4-6	0-0	0-1	0	3	3	4	8	0	1	0	0	16
14	Gilchrist, Robert	0-1	0-0	0-0	0	0	0	0	0	0	0	1	0	5
15	Bojanovsky, Boris	1-1	0-0	2-2	0	2	2	1	4	2	1	2	1	18
25	Thomas, Aaron	2-4	0-0	2-4	1	1	2	1	6	1	2	0	0	14
31	Whisnant, Terry	1-2	1-2	1-1	0	0	0	1	4	0	1	0	0	10
50	Ojo, Michael	0-0	0-0	0-0	0	0	0	1	0	0	0	0	0	2
	Team				1	1	2				2			
	Totals	29-50	11-20	19-27	8	33	41	23	88	20	20	8	4	200

FG % 1st Half: 15-25 60.0% 2nd half: 14-25 56.0% Game: 29-50 58.0% 3FG % 1st Half: 4-8 50.0% 2nd half: 7-12 58.3% Game: 11-20 55.0% FT % 1st Half: 10-13 76.9% 2nd half: 9-14 64.3% Game: 19-27 70.4%

Official Basketball Box Score -- Game Totals -- Final Statistics BYU vs Notre Dame 11/17/12 7:00 p.m. at Brooklyn, N.Y. (Barclays Center)

## BYU 68 • 2-2

ъ.	0 00 - 2 2															
			Total	3-Ptr		Rel	ooun	ds								
##	Player		FG-FGA	FG-FGA	FT-FTA	Off	Def	Tot	PF	TP	Α	TO	Blk	Stl	Min	
00	DAVIES, Brandon	f	4-11	0-0	4-7	2	3	5	4	12	3	2	0	0	18	
12	SHARP, Josh	f	2-6	0-1	3-3	7	3	10	3	7	1	1	0	0	38	
03	HAWS, Tyler	g	8-20	0-2	5-6	2	6	8	2	21	4	2	0	2	40-	
10	CARLINO, Matt	g	1-5	0-4	0-0	0	2	2	0	2	3	0	0	2	30	
13	ZYLSTRA, Brock	g	4-9	2-4	0-0	0	4	4	3	10	3	2	0	0	35	
02	CUSICK, Craig		1-3	1-2	2-2	0	1	1	2	5	2	1	0	0	13	
05	AMBROSINO, Agustin		0-1	0-1	0-0	0	2	2	0	0	0	1	0	0	2	
23	CALVERT, Cory		0-0	0-0	0-0	0	0	0	1	0	0	0	0	0	2	
33	AUSTIN, Nate		2-5	0-0	0-0	2	0	2	2	4	0	0	0	0	11	
42	HARWARD, Ian		2-3	0-0	3-4	0	0	0	5	7	0	0	0	1	11	
	Team					3	0	3								
	Totals		24-63	3-14	17-22	16	21	37	22	68	16	9	0	5	200	

## Deadball Rebounds 2

## BYU 70 • 2-1

			Total	3-Ptr		Ret	oour	ıds							
##	Player		FG-FGA	FG-FGA	FT-FTA	Off	Def	Tot	PF	TP	Α	то	Blk	Stl	Min
00	DAVIES, Brandon	f	6-11	1-1	6-8	2	3	5	4	19	1	3	2	0	21
12	SHARP, Josh	f	0-0	0-0	0-0	0	0	0	3	0	0	0	1	0	9
03	HAWS, Tyler	g	10-20	1-4	2-2	6	3	9	3	23	5	3	1	3	35
10	CARLINO, Matt	g	0-9	0-4	0-1	2	1	3	0	0	2	2	0	0	16
13	ZYLSTRA, Brock	g	3-10	2-5	2-2	1	2	3	3	10	4	0	0	4	31
01	DELGADO, Raul		0-2	0-1	0-0	0	0	0	1	0	1	0	0	0	7
02	CUSICK, Craig		3-11	2-7	2-2	1	1	2	3	10	3	0	0	1	30
05	AMBROSINO, Agustin		0-1	0-1	0-0	0	1	1	1	0	0	1	1	1	14
20	WINDER, Anson		0-0	0-0	0-0	0	0	0	1	0	0	0	0	0	1
23	CALVERT, Cory		2-5	0-1	0-0	0	0	0	3	4	2	1	0	0	12
33	AUSTIN, Nate		1-6	0-1	2-4	6	2	8	2	4	0	1	0	1	22
42	HARWARD, Ian		0-0	0-0	0-0	1	0	1	2	0	0	1	0	0	2
	Team					3	5	8							
	Totals		25-75	6-25	14-19	22	18	40	26	70	18	12	5	10	200

FG % 1st Half: 13-36 36.1% 2nd half: 12-39 30.8% Game: 25-75 33.3% 3FG % 1st Half: 3-12 25.0% 2nd half: 3-13 23.1% Game: 6-25 24.0% FT % 1st Half: 6-7 85.7% 2nd half: 8-12 66.7% Game: 14-19 73.7%

Deadball Rebounds 1

Officials: Karl Hess, Les Jones, Ray Natili Technical fouls: Florida State-None. BYU-None. Attendance:

Score by periods	1st	2nd	Total
Florida State	44	44	88
BYLL	35	35	70

Last FG - FS 2nd-04:01, BYU 2nd-02:08. Largest lead - FS by 27 2nd-09:47, BYU None.

| In Off 2nd Fast Points | Points | Paint | T/O | Chance Break Bench | FS | 34 | 20 | 6 | 4 | 37 | BYU | 25 | 15 | 15 | 18 |

Score tied - 1 time. Lead changed - 0 times.

## Notre Dame 78 • 3-1

			lotal	3-Ptr		Rei	ooun	ıds							
##	Player		FG-FGA	FG-FGA	FT-FTA	Off	Def	Tot	PF	TP	Α	TO	Blk	Stl	Min
24	CONNAUGHTON, Pat	f	1-5	1-4	2-4	0	6	6	3	5	4	1	3	0	39
45	COOLEY, Jack	f	7-12	0-1	5-8	5	8	13	3	19	1	2	2	0	38
00	ATKINS, Eric	g	5-10	3-4	3-4	0	1	1	2	16	2	3	0	0	38
14	MARTIN, Scott	g	2-4	1-1	4-4	1	5	6	4	9	1	0	2	1	27
22	GRANT, Jerian	g	6-9	1-2	6-6	0	0	0	2	19	5	4	0	3	31
01	BIEDSCHEID, Cameron		2-5	0-1	2-2	0	1	1	0	6	0	0	0	0	12
11	SHERMAN, Garrick		2-3	0-0	0-0	0	2	2	2	4	1	3	0	0	15
	Team					1	4	5							
	Totals		25-48	6-13	22-28	7	27	34	16	78	14	13	7	4	200

FG % 1st Half: 11-26 42.3% 2nd half: 14-22 63.6% Game: 25-48 52.1% 3FG % 1st Half: 1-7 14.3% 2nd half: 5-6 83.3% Game: 6-13 46.2% FT % 1st Half: 8-10 80.0% 2nd half: 14-18 77.8% Game: 22-28 78.6%

Officials: Brian Dorsey, Tim Kelly, Jerry Heater Technical fouls: BYU-None. Notre Dame-None. Attendance:

Score by periods	1st	2nd	Total
BYU	32	36	68
Notre Dame	31	47	78

Last FG - BYU 2nd-00:36, ND 2nd-03:36. Largest lead - BYU by 7 2nd-14:45, ND by 10 2nd-00:02.

Off 2nd Fast T/O Chance Break Bench 13 19 4 16 8 4 4 10 Points Paint BYU 28 ND 30

> Score tied - 12 times Lead changed - 10 times.

## Official Basketball Box Score -- Game Totals -- Final Statistics UTSA vs BYU

11/21/12 7:05 pm at Provo, Utah, Marriott Center

## UTSA 62 • 3-2, 0-0 WAC

03         Wilkins, Larry         *         2-6         0-0         0-0         0 1 1 1 3 4 3 2 0 0 26         20 2 1 13 4 4 0 2 24         0 2 40-         0 1 2 1 1 1 1 2 1 1 1 1 2 1 1 1 2 1 1 1 2 1 1 1 2 1 1 1 1 2 1 1 1 1 2 1 1 1 1 1 2 1 1 1 1 1 2 1 1 1 1 1 1 2 1	UT	SA 62 • 3-2, 0-0 WAC														
03         Wilkins, Larry         *         2-6         0-0         0-0         0         1         1         3         4         3         2         0         0         26           11         Halle III, Michael         *         4-8         2-4         3-4         0         2         2         1         3         4         4         0         2         40-         1         0         1         1         3         4         4         0         2         2         1         3         4         4         0         2         4         1         0				Total	3-Ptr		Rel	ooun	ds							
11 Hale III, Michael	##	Player		FG-FGA	FG-FGA	FT-FTA	Off	Def	Tot	PF	TP	Α	TO	Blk	Stl	Min
11 Hill, Jeromie	03	Wilkins, Larry	*	2-6	0-0	0-0	0	1	1	3	4	3	2	0	0	26
12 Him, Jerolina   1-4   1-2   1	11	Hale III, Michael	*	4-8	2-4	3-4	0	2	2	1	13	4	4	0	2	40-
32 Sims, Jordan * 2-3 1-2 0-0 0 2 2 1 5 1 0 0 4 23 00 Price, A.J. 0-0 0-0 0-0 0 1 1 0 0 0 0 0 0 0 8 02 2 1 0 5 1 0 0 1 0 0 1 0 1 0 0 1 0 0 1 0 0 0 0	12	Hill, Jeromie	*	5-17	1-4	1-2	0	6	6	4	12	0	1	0	1	37
00     Price, A.J.     0-0     0-0     0-0     0 1     1     0     0     0 0     0 <t< td=""><td>22</td><td>Burrage, Kannon</td><td>*</td><td>9-21</td><td>0-4</td><td>4-4</td><td>0</td><td>3</td><td>3</td><td>1</td><td>22</td><td>2</td><td>1</td><td>0</td><td>1</td><td>37</td></t<>	22	Burrage, Kannon	*	9-21	0-4	4-4	0	3	3	1	22	2	1	0	1	37
02         Thomas, Hyjii         1-2         0-0         0-1         0         2         2         1         2         0         1         0         0         1         0	32	Sims, Jordan	*	2-3	1-2	0-0	0	2	2	1	5	1	0	0	4	23
10 Hines, Jeremy     0-0     0-0     0-0     0 0	00	Price, A.J.		0-0	0-0	0-0	0	1	1	0	0	0	0	0	0	8
20 McGregor, Edrico 1-3 0-0 2-2 1 0 1 5 4 0 1 0 0 11 42 Wood, Tyler 0-1 0-1 0-0 0 0 0 0 0 0 1 0 1 7 Team	02	Thomas, Hyjii		1-2	0-0	0-1	0	2	2	1	2	0	1	0	0	11
42 Wood, Tyler 0-1 0-1 0-0 0 0 0 0 0 1 0 1 7 Team	10	Hines, Jeremy		0-0	0-0	0-0	0		0		0	0	0	0	0	0+
Team 2 1 3	20	McGregor, Edrico		1-3	0-0	2-2	1	0	1	5	4	0	1	0	0	
	42	Wood, Tyler		0-1	0-1	0-0	0	0	0	0	0	0	1	0	1	7
Totals   24-61   4-15   10-13   3 18 21   16 62 10 11 0 9 200		Team					2	1	3							
		Totals		24-61	4-15	10-13	3	18	21	16	62	10	11	0	9	200

FG % 1st Half: 11-28 39.3% 2nd half: 13-33 39.4% Game: 24-61 39.3% 3FG % 1st Half: 1-5 20.0% 2nd half: 3-10 30.0% Game: 4-15 26.7% FT % 1st Half: 5-8 62.5% 2nd half: 5-5 100.0 Game: 10-13 76.9% Deadball Rebounds

Rebounds

Total 3-Ptr

## BYU 81 • 3-2, 0-0 WCC

							J								
##	Player		FG-FGA	FG-FGA	FT-FTA	Off	Def	Tot	PF	TP	Α	TO	Blk	Stl	Min
00	DAVIES, Brandon	*	7-13	0-0	8-8	3	7	10	3	22	3	6	1	0	26
03	HAWS, Tyler	*	8-16	2-4	2-2	2	4	6	1	20	3	3	0	0	35
10	CARLINO, Matt	*	1-8	0-2	0-0	2	0	2	1	2	3	1	0	0	10
12	SHARP, Josh	*	4-5	0-0	0-0	2	4	6	2	8	0	1	1	1	30
13	ZYLSTRA, Brock	*	2-5	1-3	0-0	0	5	5	0	5	3	0	0	1	32
01	DELGADO, Raul		1-3	0-0	0-0	0	0	0	1	2	1	0	0	0	6
02	CUSICK, Craig		3-3	1-1	0-0	0	8	8	1	7	4	3	0	1	29
05	AMBROSINO, Agustin		2-2	2-2	0-0	1	2	3	2	6	2	3	0	0	9
20	WINDER, Anson		0-0	0-0	1-2	0	0	0	0	1	0	0	0	0	2
23	CALVERT, Cory		1-3	0-2	0-0	0	1	1	0	2	0	0	0	1	6
33	AUSTIN, Nate		0-0	0-0	2-2	1	1	2	2	2	0	1	0	0	7
42	HARWARD, Ian		2-2	0-0	0-0	1	2	3	2	4	0	0	0	0	8
	Team					0	2	2							
	Totals		31-60	6-14	13-14	12	36	48	15	81	19	18	2	4	200

FG % 1st Half: 19-34 55.9% 2nd half: 12-26 46.2% Game: 31-60 51.7% 3FG % 1st Half: 4-8 50.0% 2nd half: 2-6 33.3% Game: 6-14 42.9% FT % 1st Half: 6-6 100.0 2nd half: 7-8 87.5% Game: 13-14 92.9%

Officials: Donald McAllister, Justin Van Duyne, Tom Nally Technical fouls: UTSA-None. BYU-None. Attendance: 16475

Score by periods	1st	2nd	Total
UTSA	28	34	62
BYU	48	33	81

Last FG - UTSA 2nd-00:39, BYU 2nd-02:30. Largest lead - UTSA by 2 1st-16:52, BYU by 23 1st-01:54.

Off 2nd Fast T/O Chance Break Bench 9 5 2 6 15 11 12 24

Deadball Rebounds 0

Score tied - 4 times. Lead changed - 8 times.

## Official Basketball Box Score -- Game Totals -- Final Statistics Cal State Northridge vs BYU 11/24/12 7:05 pm at Provo, Utah, Marriott Center

## Cal State Northridge 75 • 6-1, 0-0

		Lotal	3-Ptr		Ret	ooun	ıds							
##	Player	FG-FGA	FG-FGA	FT-FTA	Off	Def	Tot	PF	TP	Α	ТО	Blk	Stl	Min
00	Greene, Josh *	4-12	3-7	2-2	1	1	2	1	13	2	1	0	0	30
03	Hicks, Stephan *	7-13	2-2	9-11	3	5	8	3	25	1	1	0	1	33
21	Maxwell, Stephen *	8-13	0-0	1-2	2	3	5	4	17	3	3	0	1	24
25	Guei, Allan *	2-4	0-0	0-0	0	3	3	0	4	0	0	0	0	26
35	Hale-Edmerson, Tre *	0-2	0-1	0-1	2	1	3	2	0	5	2	0	3	26
02	Drew, Landon	2-6	0-1	0-0	0	1	1	4	4	3	2	0	0	14
12	Johnson, Donovan	0-3	0-0	0-0	1	0	1	1	0	0	1	0	0	12
22	Tilford, Morgan	0-0	0-0	0-2	0	4	4	2	0	0	2	0	0	7
30	Williams, Trevone	2-7	0-2	2-2	1	5	6	2	6	1	1	0	0	17
32	Perry, Brandon	2-4	0-0	2-2	1	0	1	4	6	0	0	0	0	11
	Team				2	1	3							
	Totals	27-64	5-13	16-22	13	24	37	23	75	15	13	0	5	200

FG % 1st Half: 13-28 46.4% 2nd half: 14-36 38.9% Game: 27-64 42.2% 3FG % 1st Half: 0-3 0.0% 2nd half: 5-10 50.0% Game: 5-13 38.5% FT% 1st Half: 14-18 77.8% 2nd half: 2-4 50.0% Game: 16-22 72.7%

Total 3-Ptr

## BYU 87 • 4-2, 0-0

		Total	J-FU			Jour	ius .							
##	Player	FG-FGA	FG-FGA	FT-FTA	Off	Def	Tot	PF	TP	Α	TO	Blk	Stl	Min
00	DAVIES, Brandon *	5-10	0-0	2-2	1	7	8	3	12	3	1	1	1	29
02	CUSICK, Craig *	2-6	1-4	0-0	1	2	3	0	5	2	2	0	1	33
03	HAWS, Tyler *	9-17	2-4	12-12	3	3	6	2	32	1	2	0	0	33
05	AMBROSINO, Agustin *	1-2	0-1	0-0	0	1	1	3	2	0	1	0	0	7
13	ZYLSTRA, Brock *	4-9	2-5	4-5	0	7	7	4	14	5	2	1	2	36
10	CARLINO, Matt	4-9	0-2	0-0	2	0	2	1	8	6	1	0	1	20
12	SHARP, Josh	4-7	0-0	1-2	1	2	3	3	9	1	2	2	0	23
20	WINDER, Anson	0-0	0-0	0-0	0	0	0	0	0	0	0	0	0	7
33	AUSTIN, Nate	1-2	0-0	1-4	2	3	5	1	3	0	0	1	0	8
42	HARWARD, Ian	0-2	0-0	2-2	1	0	1	2	2	0	1	0	0	4
	Team				1	2	3							
	Totals	30-64	5-16	22-27	12	27	39	19	87	18	12	5	5	200

Rehounds

Officials: Michael Greenstein, Kurt Walker, Milton Stowe Technical fouls: Cal State Northridge-Greene, Josh. BYU-ZYLSTRA, Brock; DAVIES, Brandon. Attendance: 20900 Marriott Center sellout

Score by periods	1st	2nd	Total
Cal State Northridge	40	35	75
RVII	46	41	87

Last FG - CSUN 2nd-04:01, BYU 2nd-00:35. Largest lead - CSUN by 4 1st-12:24, BYU by 12 2nd-00:20.

Off 2nd Fast T/O Chance Break Bench 13 17 0 16 14 13 16 22 Points CSUN BYU 32 42

Score tied - 9 times. Lead changed - 4 times.

Deadball Rebounds

Deadball Rebounds

## Official Basketball Box Score -- Game Totals -- Final Statistics Montana vs BYU 11/28/12 7:05 pm at Salt Lake City UT Energy Solutions Arena

## Montana 60 • 3-2, 0-0 Big Sky

			Total	3-Ptr		Reb	ooun	ds							
##	Player		FG-FGA	FG-FGA	FT-FTA	Off	Def	Tot	PF	TP	Α	TO	Blk	Stl	Min
02	HENDERSON, Kevin	*	0-2	0-1	0-0	0	0	0	0	0	0	0	0	0	14
20	DESHIELDS, Keron	*	3-8	1-1	5-5	1	2	3	2	12	2	3	0	0	26
32	JAMAR, Kareem	*	6-11	1-2	4-6	1	8	9	1	17	2	2	0	0	35
40	WARD, Mathias	*	3-8	0-3	1-2	0	1	1	5	7	0	3	0	0	19
41	MARTIN, Andy	*	0-2	0-0	6-6	1	2	3	5	6	0	2	1	0	19
10	GREGORY, Jordan		3-7	2-4	0-0	1	2	3	1	8	3	1	0	2	32
12	WILEY, Jake		0-1	0-0	0-0	0	2	2	2	0	0	1	0	0	11
15	EMERSON, Nick		0-0	0-0	0-0	0	0	0	0	0	0	0	0	0	2
24	COLEMAN, Spencer		1-5	1-3	0-2	0	2	2	5	3	1	2	0	1	18
33	WEISNER, Mike		3-5	1-2	0-0	0	2	2	1	7	0	3	1	1	24
	Team					5	0	5							
	Totals		19-49	6-16	16-21	9	21	30	22	60	8	17	2	4	200

FG % 1st Half: 12-25 48.0% 2nd half: 7-24 29.2% Game: 19-49 38.8% 3FG % 1st Half: 4-9 44.4% 2nd half: 2-7 28.6% Game: 6-16 37.5% FT % 1st Half: 3-4 75.0% 2nd half: 13-17 76.5% Game: 16-21 76.2%

## BYU 85 • 5-2, 0-0 WCC

		Total	3-PLF		Rei	our	ius .							
##	Player	FG-FGA	FG-FGA	FT-FTA	Off	Def	Tot	PF	TP	Α	TO	Blk	Stl	Min
00	DAVIES, Brandon *	6-13	0-1	9-17	3	7	10	0	21	6	1	2	4	33
02	CUSICK, Craig *	2-6	2-5	0-0	0	3	3	3	6	2	0	0	3	27
03	HAWS, Tyler *	6-12	1-4	5-6	0	2	2	0	18	3	3	1	1	31
12	SHARP, Josh *	6-8	0-0	1-2	5	3	8	3	13	0	1	0	0	25
13	ZYLSTRA, Brock *	3-6	2-5	0-0	1	4	5	4	8	2	1	0	1	28
01	DELGADO, Raul	2-3	1-2	0-0	0	0	0	2	5	1	0	0	1	10
05	AMBROSINO, Agustin	2-2	2-2	0-0	1	0	1	0	6	0	1	0	0	7
10	CARLINO, Matt	2-4	1-1	1-2	1	1	2	2	6	2	0	0	1	24
20	WINDER, Anson	0-1	0-1	0-0	0	0	0	0	0	0	0	0	0	4
23	CALVERT, Cory	0-0	0-0	0-0	0	0	0	1	0	1	0	0	0	2
33	AUSTIN, Nate	0-0	0-0	0-0	0	0	0	0	0	0	0	0	0	2
42	HARWARD, Ian	1-3	0-0	0-0	1	3	4	2	2	1	0	1	0	7
	Team				0	0	0							
	Totals	30-58	9-21	16-27	12	23	35	17	85	18	7	4	11	200

FG % 1st Half: 15-24 62.5% 2nd half: 15-34 44.1% Game: 30-58 51.7% 3FG % 1st Half: 6-10 60.0% 2nd half: 3-11 27.3% Game: 92-1 42.9% FT % 1st Half: 6-11 54.5% 2nd half: 10-16 62.5% Game: 16-27 59.3% Deadball Rebounds 6

Officials: Michael Irving, Brett Nansel, Courtney Holmes Technical fouls: Montana-DESHIELDS, Keron. BYU-None. Attendance: 12378

Score by periods	1st	2nd	Total
Montana	31	29	60
BYU	42	43	85

Last FG - UM 2nd-02:09, BYU 2nd-00:48. Largest lead - UM None, BYU by 25 2nd-00:48.

	In	Off	2nd	Fast	
Points	Paint	T/O	Chance	Break	Bench
UM	16	7	7	0	18
BYU	32	26	9	4	19

Score tied - 1 time. Lead changed - 0 times.

## Official Basketball Box Score -- Game Totals -- Final Statistics BYU vs Iowa State 12-01-12 1 p.m. at Ames, Iowa - Hilton Coliseum

Total 3-Ptr

## BYU 62 • 5-3

							,,,,,,,,,,,,,,,,,,,,,,,,,,,,,,,,,,,,,,,								
##	Player		FG-FGA	FG-FGA	FT-FTA	Off	Def	Tot	PF	TP	Α	TO	Blk	Stl	Min
00	DAVIES, Brandon	*	7-17	0-2	6-10	3	3	6	4	20	3	3	1	2	30
02	CUSICK, Craig	*	0-1	0-1	0-0	0	3	3	1	0	3	1	0	1	22
03	HAWS, Tyler	*	4-13	1-4	0-0	1	1	2	2	9	3	5	0	2	29
12	SHARF, JUSH	*	0-0	0-0	0-0	0	2	2	1	0	0	1	1	0	12
13	ZYLSTRA, Brock	*	3-8	1-5	1-2	1	2	3	2	8	2	1	0	2	28
01	DELGADO, Raul		1-4	0-1	0-0	1	1	2	1	2	0	1	0	0	10
05	AMBROSINO, Agustin		0-0	0-0	0-0	0	0	0	1	0	0	0	0	0	3
10	CARLINO, Matt		5-11	1-4	1-1	0	3	3	1	12	3	1	0	0	24
20	WINDER, Anson		0-0	0-0	0-0	1	1	2	1	0	0	0	0	0	4
23	CALVERT, Cory		0-2	0-1	0-0	0	1	1	1	0	0	1	0	0	6
33	AUSTIN, Nate		3-5	1-2	1-2	4	1	5	0	8	1	3	0	3	23
42	HARWARD, Ian		1-4	0-0	1-2	0	1	1	2	3	0	0	0	0	9
	Team					4	3	7				1			
	Totals	T	24-65	4-20	10-17	15	22	37	17	62	15	18	2	10	200

Rehounds

FG % 1st Half: 14-33 42.4% 2nd half: 10-32 31.3% Game: 24-65 36.9% 3FG % 1st Half: 3-9 33.3% 2nd half: 1-11 9.1% Game: 4-20 20.0% FT % 1st Half: 6-9 66.7% 2nd half: 4-8 50.0% Game: 10-17 58.8%

## Iowa State 83 ● 5-2

			Total	3-Ptr		Reb	oun	ds							
##	Player	1	FG-FGA	FG-FGA	FT-FTA	Off	Def	Tot	PF	TP	Α	TO	Blk	Stl	Min
02	Babb, Chris	*	2-6	1-5	0-0	0	0	0	1	5	0	0	0	1	32
03	Ejim, Melvin	*	5-8	1-2	2-2	4	4	8	1	13	2	4	1	1	28
13	Lucious, Korie	*	4-9	0-3	4-4	1	1	2	0	12	9	4	0	3	30
21	Clyburn, Will	*	9-16	4-7	10-11	1	4	5	0	32	0	2	2	2	30
22	Booker, Anthony	*	1-1	0-0	0-0	1	2	3	3	2	0	0	0	1	8
11	Okoro, Nkereuwem		0-0	0-0	0-0	0	0	0	0	0	0	0	0	0	2
12	McBeth, Austin		0-0	0-0	0-0	0	0	0	1	0	0	0	0	0	1
15	Long, Naz		0-0	0-0	0-0	0	0	0	1	0	1	1	0	0	4
24	Gibson, Percy		3-6	0-0	1-4	0	7	7	3	7	0	1	0	0	27
25	McGee, Tyrus		3-9	1-4	2-2	1	6	7	0	9	2	1	0	3	23
31	Niang, Georges		1-3	0-1	1-2	1	3	4	3	3	2	2	0	1	14
33	Ellerman, Tyler		0-0	0-0	0-0	0	0	0	0	0	0	0	0	0	1
	Team	1				1	3	4							
	Totals	Т	28-58	7-22	20-25	10	30	40	13	83	16	15	3	12	200

FG % 1st Half: 15-29 51.7% 2nd half: 13-29 44.8% Game: 28-58 48.3% 3FG % 1st Half: 7-14 50.0% 2nd half: 0-8 0.0% Game: 7-22 31.8% FT % 1st Half: 11-15 73.3% 2nd half: 9-10 90.0% Game: 20-25 80.0%

Officials: Duke Edsall, Rick Crawford, Jeb Hartness Technical fouls: BYU-None. Iowa State-None. Attendance: 13739

Score by periods	1st	2nd	Total
BYU	37	25	62
Iowa State	48	35	83

Last FG - BYU 2nd-01:51, ISU 2nd-01:24. Largest lead - BYU by 2 1st-10:21, ISU by 22 2nd-02:54.

Off 2nd Fast T/O Chance Break Bench 13 8 4 25 21 12 4 19 Points Paint BYU 30 ISU 32

Score tied - 1 time. Lead changed - 8 times

## Official Basketball Box Score -- Game Totals -- Final Statistics UTAH vs BYU

Total 3-Dtr

12/08/12 7:05 pm at Provo, Utah, Marriott Center

## UTAH 58 • 6-3, 0-0 Pac 12

		Total	3-PLF		Rei	Journ	ius .							
##	Player	FG-FGA	FG-FGA	FT-FTA	Off	Def	Tot	PF	TP	Α	TO	Blk	Stl	Min
01	Dean, Glen *	3-10	3-6	1-2	0	4	4	1	10	3	3	0	0	32
05	DuBois, Jarred *	1-8	0-6	2-4	0	2	2	4	4	2	6	0	1	33
21	Loveridge, Jordan *	5-11	1-2	3-3	0	0	0	1	14	1	0	1	0	36
31	Bachynski, Dallin *	2-3	0-0	3-4	2	7	9	4	7	2	2	1	0	16
43	Martin, Cedric *	0-4	0-2	0-0	2	4	6	3	0	2	0	0	2	25
02	Dotson, Aaron	2-3	0-1	0-0	0	0	0	1	4	2	1	0	0	9
03	Seymour, Justin	1-6	1-5	2-2	0	6	6	2	5	0	2	0	0	18
10	Lenz, Renan	1-2	1-1	2-2	0	1	1	3	5	0	0	0	0	8
42	Washburn, Jason	4-5	0-0	1-1	3	4	7	2	9	0	1	2	0	23
	Team				2	3	5							
	Totals	19-52	6-23	14-18	9	31	40	21	58	12	15	4	3	200

Deadball Rebounds 2

## BYU 61 • 6-3, 0-0 WCC

			lotai	3-Ptr		Kei	ooun	as .							
##	Player		FG-FGA	FG-FGA	FT-FTA	Off	Def	Tot	PF	TP	Α	TO	Blk	Stl	Min
00	DAVIES, Brandon	*	4-10	0-0	3-6	4	2	6	3	11	0	3	3	2	33
02	CUSICK, Craig	*	2-6	2-5	2-2	0	0	0	2	8	2	2	0	2	29
03	HAWS, Tyler	*	2-10	0-3	10-10	2	4	6	2	14	1	1	0	1	34
12	SHARP, Josh	*	1-6	0-1	0-2	3	6	9	4	2	0	0	0	2	31
13	ZYLSTRA, Brock	*	0-6	0-4	0-0	0	5	5	1	0	1	3	0	0	21
01	DELGADO, Raul		0-1	0-1	0-0	1	0	1	0	0	0	0	0	0	1
10	CARLINO, Matt		7-13	5-10	0-0	0	3	3	2	19	5	2	0	3	30
20	WINDER, Anson		1-4	0-2	1-2	0	1	1	0	3	0	0	0	0	8
33	AUSTIN, Nate		1-4	0-0	0-0	1	2	3	1	2	0	0	0	0	9
42	HARWARD, Ian		1-1	0-0	0-1	2	0	2	1	2	0	0	0	0	4
	Team					3	3	6							
	Totals		19-61	7-26	16-23	16	26	42	16	61	9	11	3	10	200

FG % 1st Half: 9-31 29.0% 2nd half: 10-30 33.3% Game: 19-61 31.1% 3FG % 1st Half: 3-14 21.4% 2nd half: 4-12 33.3% Game: 7-26 26.9% FT % 1st Half: 5-6 83.3% 2nd half: 11-17 64.7% Game: 16-23 96.6% Deadball Rebounds 2

Officials: Mike Scyphers, Randy McCall, Ken Ditty Technical fouls: UTAH-None. BYU-DAVIES, Brandon. Attendance: 16109

Score by periods	1st	2nd	Total
UTAH	35	23	58
BYU	26	35	61

Last FG - UTAH 2nd-07:05, BYU 2nd-02:47. Largest lead - UTAH by 12 1st-02:59, BYU by 3 2nd-00:16.

Score tied - 6 times. Lead changed - 5 times.

## Official Basketball Box Score -- Game Totals -- Final Statistics **BYU vs Weber State** 12/15/12 7:00 p.m. at Ogden, Utah (Dee Events Center)

## BYU 78 • 7-3

			Total	3-Ptr		Rel	oour	ds							
##	Player		FG-FGA	FG-FGA	FT-FTA	Off	Def	Tot	PF	TP	Α	TO	Blk	Stl	Min
03	HAWS, Tyler	f	6-15	1-2	10-10	2	4	6	2	23	3	1	1	2	38
12	SHARP, Josh	f	0-0	0-0	0-0	0	2	2	4	0	1	0	0	0	8
00	DAVIES, Brandon	С	14-17	0-0	5-6	2	6	8	2	33	1	3	1	0	36
02	CUSICK, Craig	g	1-3	0-1	0-0	0	4	4	3	2	1	0	0	0	23
10	CARLINO, Matt	g	3-7	0-3	0-0	0	4	4	3	6	2	6	0	1	30
01	DELGADO, Raul		1-2	0-1	0-0	0	2	2	2	2	2	0	0	2	12
05	AMBROSINO, Agustin		0-1	0-1	0-0	0	0	0	0	0	0	0	0	0	8
13	ZYLSTRA, Brock		0-2	0-1	0-0	1	1	2	0	0	0	1	0	0	11
23	CALVERT, Cory		3-4	1-1	2-2	0	1	1	1	9	0	1	0	0	10
33	AUSTIN, Nate		1-2	0-0	1-2	3	3	6	3	3	0	0	0	0	20
42	HARWARD, Ian		0-1	0-0	0-0	1	0	1	0	0	0	1	0	1	4
	Team					0	0	0							
	Totals		29-54	2-10	18-20	9	27	36	20	78	10	13	2	6	200

FG % 1st Half: 12-25 48.0% 2nd half: 17-29 58.6% Game: 29-54 53.7% 3FG % 1st Half: 0-4 0.0% 2nd half: 2-6 33.3% Game: 2-10 20.0% FT % 1st Half: 12-12 100.0 2nd half: 6-8 75.0% Game: 18-20 90.0%

## Weber State 68 ● 4-3

•••	bei blate oo v 4 5														
			Total	3-Ptr		Rel	ooun	ds							
##	Player		FG-FGA	FG-FGA	FT-FTA	Off	Def	Tot	PF	TP	Α	TO	Blk	Stl	Min
13	OTIS, Frank	f	3-4	0-0	0-1	2	5	7	1	6	1	3	0	0	25
15	BERRY, Davion	f	10-14	1-4	4-5	0	2	2	3	25	2	2	0	2	30
44	TRESNAK, Kyle	С	1-4	0-0	2-5	1	1	2	3	4	0	2	0	0	17
04	BAMFORTH, Scott	g	1-8	1-5	0-2	0	1	1	2	3	3	1	0	0	28
05	RICHARDSON, Jordan	g	3-9	2-7	0-0	0	2	2	1	8	2	0	0	0	29
00	WHEELWRIGHT, Gelaun		4-9	0-3	4-4	1	1	2	3	12	3	1	0	1	20
21	BOLOMBOY, Joel		3-5	0-0	1-4	3	4	7	3	7	0	1	1	0	27
32	WILLIAMS, Royce		0-0	0-0	3-4	0	0	0	1	3	0	0	0	0	12
45	HAJEK, James		0-3	0-0	0-0	3	1	4	2	0	0	1	0	1	12
	Team					1	0	1							
	Totals		25-56	4-19	14-25	11	17	28	19	68	11	11	1	4	200

Deadball Rebounds 4

Officials: Horace Shields, Klaus Endrissat, Deldre Carr Technical fouls: BYU-None. Weber State-None. Attendance: 8695

Score by periods	1st	2nd	Total
BYU	36	42	78
Weber State	26	42	68

Last FG - BYU 2nd-00:40, WSU 2nd-00:32. Largest lead - BYU by 15 2nd-06:01, WSU by 2 1st-17:20.

## Official Basketball Box Score -- Game Totals -- Final Statistics Eastern New Mexico vs BYU 12/18/12 7:05 pm at Provo, Utah, Marriott Center

## Eastern New Mexico 62 • 5-6, 0-0 LSC

			lotai	. 3-Ptr		. Kei	ooun	as .							
##	Player		FG-FGA	FG-FGA	FT-FTA	Off	Def	Tot	PF	TP	Α	TO	Blk	Stl	Min
01	BLACKMON, Rodney	*	5-12	2-3	2-2	0	1	1	3	14	6	6	0	0	32
04	LOVE, Rafael	*	1-6	1-6	0-0	1	3	4	0	3	0	1	0	1	29
10	LANTZ, Kyle	*	0-3	0-1	0-0	0	2	2	0	0	0	0	0	2	18
11	HARDWELL, Dennis	*	3-8	1-2	2-2	1	3	4	0	9	3	1	0	1	21
20	MCFARLAND, Greg	*	4-7	0-2	0-0	2	1	3	3	8	2	2	0	0	24
03	HOULIHAN, Dylan		0-2	0-2	0-0	0	2	2	2	0	1	0	0	0	7
22	ROMERO, Jordan		4-9	4-9	0-0	1	4	5	2	12	1	1	0	0	23
23	DE LA CERDA, Deyton		0-3	0-1	0-0	1	1	2	2	0	0	0	0	0	12
24	AWOYE, Jordan		0-3	0-1	0-0	0	1	1	3	0	1	0	0	0	10
30	DOMINGO, Lawrence		4-8	0-0	2-5	1	4	5	1	10	1	3	0	0	16
32	HENRY, Phil		3-5	0-0	0-1	0	1	1	3	6	0	1	0	0	8
	Team					4	3	7							
	Totals		24-66	8-27	6-10	11	26	37	19	62	15	15	0	4	200

Doboundo

Doboundo

FG % 1st Half: 12-32 37.5% 2nd half: 12-34 35.3% Game: 24-66 36.4% 3FG % 1st Half: 5-15 33.3% 2nd half: 3-12 25.0% Game: 8-27 29.6% FT% 1st Half: 0-4 0.0% 2nd half: 6-10 0.00 Game: 6-10 60.0%

Total 2 Dtr

Deadball

## BYU 95 • 8-3, 0-0 WCC

		Total	3-PLF		Rei	Jour	ius							
##	Player	FG-FGA	FG-FGA	FT-FTA	Off	Def	Tot	PF	TP	Α	TO	Blk	Stl	Min
00	DAVIES, Brandon *	6-10	1-1	4-5	1	5	6	1	17	3	0	2	1	21
02	CUSICK, Craig *	3-5	2-4	0-0	0	5	5	1	8	6	1	0	2	21
03	HAWS, Tyler *	9-15	1-4	0-0	1	4	5	0	19	1	2	0	2	26
10	CARLINO, Matt *	1-3	1-2	0-0	1	1	2	1	3	3	2	0	3	16
33	AUSTIN, Nate *	2-4	1-2	0-0	2	1	3	2	5	4	1	1	1	15
01	DELGADO, Raul	2-6	0-2	0-1	1	5	6	3	4	3	3	0	2	16
05	AMBROSINO, Agustin	6-13	1-5	1-2	2	6	8	2	14	2	0	0	0	22
12	SHARP, Josh	2-3	0-0	2-2	2	1	3	2	6	0	0	0	0	13
13	ZYLSTRA, Brock	2-3	1-1	1-2	0	2	2	0	6	0	0	0	0	11
20	WINDER, Anson	1-4	0-1	1-2	0	1	1	0	3	3	1	1	1	14
23	CALVERT, Cory	4-5	2-2	0-0	0	2	2	1	10	2	0	0	0	16
42	HARWARD, Ian	0-0	0-0	0-0	0	0	0	1	0	0	1	0	0	9
	Team				0	1	1							
	Totals	38-71	10-24	9-14	10	34	44	14	95	27	11	4	12	200

Officials: Richard Batsell, Michael Eggers, Tom Spitznagel Technical fouls: Eastern New Mexico-None. BYU-None. Attendance: 15820

	2nd	Total
29	33	62
44	51	95
-	29 44	29 33 44 51

Last FG - ENMU 2nd-00:10, BYU 2nd-01:41. Largest lead - ENMU by 2 1st-19:27, BYU by 37 2nd-01:41.

Off 2nd Fast T/O Chance Break Bench 11 12 2 28 15 11 17 43

Score tied - 2 times. Lead changed - 3 times.

## Official Basketball Box Score -- Game Totals -- Final Statistics BYU vs Baylor 12/21/12 8:00 pm at Ferrell Center; Waco, Texas

## BYU 64 • 8-4

	Total 3-Ptr Rebounds														
##	Player		FG-FGA	FG-FGA	FT-FTA	Off	Def	Tot	PF	TP	Α	TO	Blk	Stl	Min
00	DAVIES, Brandon	f	7-19	1-2	11-15	5	12	17	3	26	3	4	1	3	36
33	AUSTIN, Nate	f	4-6	0-0	0-0	2	0	2	5	8	0	0	1	2	18
02	CUSICK, Craig	g	0-3	0-2	0-0	1	2	3	1	0	2	4	0	1	22
03	HAWS, Tyler	g	6-14	0-2	1-1	1	3	4	2	13	3	2	0	1	33
10	CARLINO, Matt	g	4-9	0-2	0-0	1	2	3	3	8	1	3	0	1	27
01	DELGADO, Raul		2-5	1-2	2-2	0	2	2	2	7	0	0	0	0	17
05	AMBROSINO, Agustin		0-2	0-1	0-0	1	2	3	0	0	1	0	0	0	8
12	SHARP, Josh		0-0	0-0	0-0	0	2	2	1	0	0	0	0	0	10
13	ZYLSTRA, Brock		1-1	0-0	0-0	0	0	0	3	2	0	0	0	0	11
20	WINDER, Anson		0-1	0-0	0-0	0	0	0	0	0	0	0	0	0	6
23	CALVERT, Cory		0-2	0-1	0-0	0	2	2	1	0	1	1	0	0	10
42	HARWARD, Ian		0-0	0-0	0-0	0	0	0	1	0	0	0	1	0	2
	Team					1	1	2							
	Totals		24-62	2-12	14-18	12	28	40	22	64	11	14	3	8	200

FG % 1st Half: 13-31 41.9% 2nd half: 11-31 35.5% Game: 24-62 38.7% 3FG % 1st Half: 1-3 33.5% 2nd half: 1-9 11.1% Game: 2-12 16.7% FT % 1st Half: 4-5 80.0% 2nd half: 10-13 76.9% Game: 14-18 77.8%

## Baylor 79 • 8-3

		. 1	Total	3-Ptr		Rel	ooun	ıds į							
##	Player	FC	G-FGA	FG-FGA	FT-FTA	Off	Def	Tot	PF	TP	Α	TO	Blk	Stl	Min
34	Jefferson, Cory	f   5	5-10	0-0	3-5	4	12	16	2	13	0	1	0	1	33
21	Austin, Isaiah	c   5	5-15	1-3	3-5	4	6	10	4	14	2	3	5	0	32
05	Heslip, Brady	9	4-7	3-5	0-0	1	0	1	0	11	1	0	0	0	33
22	Walton, A.J.	g	4-6	2-3	0-0	0	3	3	2	10	4	2	0	2	24
55	Jackson, Pierre	g   4	4-11	1-3	7-10	0	3	3	2	16	9	3	0	4	34
01	Rose, L.J.		0-1	0-1	0-0	0	0	0	0	0	1	0	0	0	6
02	Gathers, Rico		3-6	0-0	1-3	2	1	3	4	7	0	1	1	0	14
04	Franklin, Gary		2-3	2-3	2-2	0	2	2	1	8	2	1	0	2	17
14	Bello, Deuce		0-1	0-0	0-0	0	1	1	0	0	0	0	0	0	4
20	Lowery, Logan		0-0	0-0	0-0	0	0	0	0	0	0	0	0	0	1
23	Neubert, Jacob		0-0	0-0	0-0	0	0	0	0	0	0	0	0	0	1
35	Prince, Taurean		0-0	0-0	0-0	0	0	0	0	0	0	0	0	0	1
	Team					2	1	3							
	Totals	2	7-60	9-18	16-25	13	29	42	15	79	19	11	6	9	200

FG % 1st Half: 12-29 41.4% 2nd half: 15-31 48.4% Game: 27-60 45.0% 3FG % 1st Half: 5-10 50.0% 2nd half: 4-8 50.0% Game: 9-18 50.0% FT % 1st Half: 11-17 64.7% 2nd half: 5-8 62.5% Game: 16-25 64.0%

Officials: Jimmy Casas, Daryl Gelinas, Casey McClellan Technical fouls: BYU-CUSICK, Craig. Baylor-Gathers, Rico. Attendance: 7239 Fouled Out: BYU #33 Austin 9:06

Score by periods	1st	2nd	Total
BYU	31	33	64
Baylor	40	39	79

Last FG - BYU 2nd-01:08, BU 2nd-03:27. Largest lead - BYU by 11 1st-12:46, BU by 23 2nd-10:19.

Off 2nd Fast T/O Chance Break Bench 16 12 0 9 14 15 4 15

Score tied - 3 times. Lead changed - 2 times.

Deadball Rebounds

Deadball Rebounds

Official Basketball Box Score -- Game Totals -- Final Statistics Northern Arizona vs BYU

12/27/12 7:05 pm at Provo, Utah, Marriott Center

## Northern Arizona 54 • 4-8, 1-1

			Total	3-Ptr		Reb	oun	ds							
##	Player		FG-FGA	FG-FGA	FT-FTA	Off	Def	Tot	PF	TP	Α	TO	Blk	Stl	Min
20	BEWERNICK, Gaellan	f	2-4	0-0	0-0	3	4	7	2	4	1	0	0	0	22
33	JACOBSEN, Max	f	3-6	0-0	0-0	1	1	2	1	6	0	2	0	2	21
11	ROGERS, Gabe	g	2-13	0-6	4-5	1	2	3	0	8	3	10	0	0	32
12	RUSSELL, DeWayne	g	4-14	1-3	0-0	0	0	0	3	9	1	4	0	1	27
21	SALDIVAR, Stallon	g	3-6	2-3	0-0	1	8	9	2	8	4	3	0	3	35
01	HAMILTON, Blake		0-1	0-1	0-0	0	0	0	0	0	0	0	0	0	0
02	DUNN, Michael		7-9	1-3	2-2	0	4	4	2	17	1	2	0	1	19
10	HEINE, Chris		0-0	0-0	0-0	0	0	0	0	0	0	0	0	1	2
23	FLORES, Luis		0-2	0-2	0-0	0	0	0	0	0	0	0	0	0	4
30	GOSAR, Bryce		0-0	0-0	0-0	0	0	0	0	0	0	1	0	0	2
34	MARTIN, Jordyn		0-1	0-0	0-1	0	4	4	5	0	0	2	1	0	22
42	EKANEM, Ephraim		1-4	0-0	0-2	0	8	8	0	2	0	0	1	2	14
	Team					3	1	4							
	Totals	7	22-60	4-18	6-10	9	32	41	15	54	10	24	2	10	200

FG % 1st Half: 9-30 30.0% 2nd half: 13-30 43.3% Game: 22-60 36.7% 3FG % 1st Half: 2-9 22.2% 2nd half: 2-9 22.2% Game: 4-18 22.2% FT% 1st Half: 3-3 10.00 2nd half: 3-7 42.9% Game: 6-10 60.0%

## BYU 84 • 9-4, 0-0

	2.00.10.1,00														
			Total	3-Ptr		Reb	ooun	ds							
##	Player		FG-FGA	FG-FGA	FT-FTA	Off	Def	Tot	PF	TP	Α	TO	Blk	Stl	Min
00	DAVIES, Brandon	f	13-16	0-1	1-1	1	9	10	2	27	1	2	1	3	26
12	SHARP, Josh	f	1-3	0-0	0-0	0	4	4	0	2	1	1	0	0	13
03	HAWS, Tyler	g	5-10	3-4	2-2	3	1	4	1	15	4	3	0	2	25
10	CARLINO, Matt	g	3-9	0-1	0-0	0	2	2	1	6	6	3	0	2	18
13	ZYLSTRA, Brock	g	2-4	0-1	2-3	2	2	4	1	6	2	0	1	3	19
01	DELGADO, Raul		4-7	3-5	0-0	0	0	0	0	11	2	0	2	1	17
02	CUSICK, Craig		0-3	0-3	0-0	0	2	2	2	0	0	1	0	2	13
05	AMBROSINO, Agustin		3-7	2-6	0-2	0	4	4	1	8	2	0	0	1	23
20	WINDER, Anson		0-2	0-2	1-2	0	3	3	2	1	2	1	0	1	17
23	CALVERT, Cory		1-4	0-2	1-3	1	0	1	0	3	0	1	0	0	12
33	AUSTIN, Nate		0-3	0-0	5-6	2	2	4	1	5	0	0	0	0	12
42	HARWARD, Ian		0-1	0-0	0-0	1	0	1	1	0	0	1	0	0	5
	Team					1	3	4							
	Totals		32-69	8-25	12-19	11	32	43	12	84	20	13	4	15	200

FG % 1st Half: 19-36 52.8% 2nd half: 13-33 39.4% Game: 32-69 46.4% 3FG % 1st Half: 4-12 33.3% 2nd half: 4-13 30.8% Game: 8-25 32.0% FT % 1st Half: 6-7 85.7% 2nd half: 6-12 50.0% Game: 12-19 63.2%

Officials: Michael Scyphers, Tony Padilla, Mark Cook Technical fouls: Northern Arizona-None. BYU-None. Attendance: 17342

Score by periods	1st	2nd	Total
Northern Arizona	23	31	54
BYU	48	36	84

Last FG - NAU 2nd-04:56, BYU 2nd-05:51. Largest lead - NAU by 2 1st-16:46, BYU by 38 2nd-10:16. | In Off 2nd Fast | Points | Paint T/O | Chance Break | Bench NAU | 18 | 6 | 8 | 6 | 19 | BYU | 40 | 18 | 11 | 15 | 28 |

Score tied - 1 time. Lead changed - 4 times. Official Basketball Box Score -- Game Totals -- Final Statistics Virginia Tech vs BYU 12/29/12 12:05 pm at Salt Lake City, Utah, EnergySolutions

## Virginia Tech 71 • 9-3, 0-0

		Total	3-Ptr		Reb	ooun	ds							
##	Player	FG-FGA	FG-FGA	FT-FTA	Off	Def	Tot	PF	TP	Α	TO	Blk	Stl	Min
01	Robert Brown *	5-12	0-4	3-4	0	5	5	3	13	1	2	0	1	28
04	Cadarian Raines *	0-2	0-0	0-6	2	3	5	4	0	0	1	0	1	22
11	Erick Green *	4-17	0-5	4-6	0	1	1	0	12	6	2	0	1	31
31	Jarell Eddie *	5-12	1-4	6-6	2	5	7	2	17	2	2	2	0	30
42	C.J. Barksdale *	1-1	0-0	0-0	0	0	0	1	2	0	1	1	0	8
02	Joey van Zegeren	3-4	0-0	1-4	3	1	4	4	7	0	3	1	2	18
05	Marcus Patrick	0-1	0-0	0-2	0	1	1	1	0	0	0	0	0	2
10	Marquis Rankin	0-2	0-2	2-2	0	0	0	2	2	0	0	0	0	14
14	Greg Donlon	0-0	0-0	1-2	0	0	0	0	1	0	0	0	0	2
22	Christian Beyer	4-6	0-0	1-2	6	5	11	2	9	2	3	0	0	23
24	Joey Racer	1-1	0-0	0-0	0	0	0	0	2	0	0	0	0	6
25	Will Johnston	1-5	1-5	3-4	0	1	1	0	6	0	1	0	1	16
	Team				4	0	4							
	Totals	24-63	2-20	21-38	17	22	39	19	71	11	15	4	6	200

Rebounds

Total 3-Ptr

## BYU 97 • 9-4, 0-0

##	Player		FG-FGA	FG-FGA	FT-FTA	Off	Def	Tot	PF	TP	Α	TO	Blk	Stl	Min
00	DAVIES, Brandon	*	5-7	0-0	7-9	1	3	4	2	17	4	3	0	1	25
03	HAWS, Tyler	*	14-25	6-8	8-9	0	3	3	2	42	1	1	0	2	35
10	CARLINO, Matt	*	3-7	0-1	3-4	2	2	4	3	9	2	2	0	1	20
12	SHARP, Josh	*	3-5	0-1	4-5	1	2	3	2	10	1	0	0	0	24
13	ZYLSTRA, Brock	*	1-5	0-2	0-0	2	2	4	1	2	4	1	0	0	17
01	DELGADO, Raul		2-4	1-3	0-0	1	2	3	3	5	0	1	0	1	17
02	CUSICK, Craig		0-2	0-2	0-0	0	2	2	1	0	3	1	0	0	12
05	AMBROSINO, Agustin		0-2	0-1	0-0	1	0	1	1	0	0	1	0	0	5
20	WINDER, Anson		0-1	0-0	0-0	0	1	1	2	0	1	1	0	0	4
23	CALVERT, Cory		1-2	0-0	2-2	1	2	3	2	4	2	2	0	1	16
33	AUSTIN, Nate		3-7	0-1	0-0	3	5	8	5	6	0	1	0	0	17
42	HARWARD, Ian		1-4	0-0	0-0	2	3	5	1	2	0	3	0	0	8
	Team					6	1	7							
	Totals		33-71	7-19	24-29	20	28	48	25	97	18	17	0	6	200

FG % 1st Half: 18-30 60.0% 2nd half: 15-41 36.6% Game: 33-71 46.5% Deadball 3FG % 1st Half: 7-14 50.0% 2nd half: 0-5 0.0% Game: 7-19 36.8% Rebounds FT % 1st Half: 13-16 8 1.3% 2nd half: 11-13 84.6% Game: 24-29 82.8% 1

Officials: Tommy Nunez, Jimmy Casas, Horace Shields Technical fouls: Virginia Tech-TEAM. BYU-None. Attendance: 15684

Score by periods	1st	2nd	Total
Virginia Tech	31	40	71
BYII	56	41	97

Last FG - VT 2nd-00:06, BYU 2nd-02:00. Largest lead - VT None, BYU by 32 2nd-15:21. | In Off 2nd Fast | Points | Paint | T/O | Chance Break | Bench | VT | 30 | 10 | 10 | 6 | 27 | BYU | 40 | 14 | 18 | 7 | 17 |

Score tied - 0 times. Lead changed - 0 times.

## Official Basketball Box Score -- Game Totals -- Final Statistics Loyola Marymount vs BYU 1/3/13 7:05 pm at Provo, Utah, Marriott Center

## Loyola Marymount 51 ● 7-7, 0-1 WCC

		Total	3-Ptr		Reb	oun	ds							
##	Player	FG-FGA	FG-FGA	FT-FTA	Off	Def	Tot	PF	TP	Α	TO	Blk	Stl	Min
03	IRELAND, Anthony *	4-13	1-4	0-0	2	1	3	4	9	2	3	0	1	32
05	HAMILTON, Ashley *	5-15	3-4	3-3	3	1	4	1	16	2	4	0	1	34
15	OSBORNE, Alex *	1-4	0-0	0-0	2	1	3	3	2	0	0	1	2	19
23	FLINT, Chase *	0-8	0-5	0-0	1	6	7	1	0	2	2	0	0	29
24	EGBEYEMI, Ayodeji *	2-7	1-4	0-0	0	6	6	2	5	3	0	3	0	30
00	WALKER, Taylor	1-1	0-0	1-1	0	0	0	1	3	0	0	0	0	3
01	ENGLISH, Bruce	3-9	1-4	1-2	1	0	1	2	8	0	4	0	0	15
11	STOVER, Nick	2-6	0-1	0-1	0	0	0	0	4	0	0	0	0	10
21	DREXLER, Adam	0-0	0-0	0-0	0	0	0	0	0	0	1	0	0	2
22	OKONJI, Godwin	2-2	0-0	0-0	0	1	1	1	4	1	1	0	0	24
42	MORNAR, Marin	0-0	0-0	0-0	0	1	1	0	0	0	1	0	0	2
	Team				1	1	2							
	Totals	20-65	6-22	5-7	10	18	28	15	51	10	16	4	4	200

FG % 1st Half: 8-34 23.5% 2nd half: 12-31 38.7% Game: 20-65 30.8% Deadb 3FG % 1st Half: 3-12 25.0% 2nd half: 3-10 30.0% Game: 6-22 27.3% Rebour FT % 1st Half: 1-1 100.0 2nd half: 4-6 66.7% Game: 5-7 71.4% 0

Rehounds

Total 3-Ptr

## BYU 92 • 11-4, 1-0 WCC

	Total 3-Ft Reboulds														
##	Player		FG-FGA	FG-FGA	FT-FTA	Off	Def	Tot	PF	TP	Α	TO	Blk	Stl	Min
00	DAVIES, Brandon	k	4-6	0-0	4-6	0	9	9	1	12	3	1	1	0	30
03	HAWS, Tyler	k	6-13	2-4	6-6	3	6	9	0	20	1	1	0	1	31
10	CARLINO, Matt	k	7-15	4-8	3-5	1	4	5	0	21	5	4	0	4	33
12	SHARP, Josh	k	3-5	0-0	1-2	8	4	12	1	7	2	2	0	2	27
13	ZYLSTRA, Brock	k	1-5	0-3	2-2	0	3	3	2	4	0	2	0	0	13
01	DELGADO, Raul		2-6	1-4	2-2	1	0	1	4	7	0	2	0	1	9
02	CUSICK, Craig		2-3	2-2	0-0	1	3	4	1	6	2	1	0	0	18
05	AMBROSINO, Agustin		2-3	1-1	0-0	1	3	4	1	5	1	1	0	1	9
20	WINDER, Anson		2-2	0-0	0-1	0	0	0	0	4	0	0	0	2	4
23	CALVERT, Cory		1-1	0-0	0-0	0	0	0	0	2	1	0	0	0	3
33	AUSTIN, Nate		1-4	0-1	0-0	3	4	7	1	2	1	0	0	0	17
42	HARWARD, Ian		0-0	0-0	0-0	0	0	0	2	0	0	0	0	1	4
44	KAUFUSI, Bronson		1-1	0-0	0-0	0	0	0	0	2	0	0	0	1	2
	Team					0	1	1							
	Totals		32-64	10-23	18-24	18	37	55	13	92	16	14	1	13	200

FG % 1st Half: 13-30 43.3% 2nd half: 19-34 55.9% Game: 32-64 50.0% 3FG % 1st Half: 5-13 38.5% 2nd half: 5-10 50.0% Game: 10-23 43.5% FT % 1st Half: 4-7 57.1% 2nd half: 14-17 82.4% Game: 18-24 75.0%

Rebound 2

Officials: Kevin Brill, Ken Ditty, Deldre Carr Technical fouls: Loyola Marymount-None. BYU-None. Attendance: 18160

Score by periods	1st	2nd	Total
Loyola Marymount	20	31	51
BYU	35	57	92

Last FG - LMU 2nd-00:02, BYU 2nd-00:06. Largest lead - LMU by 6 1st-13:54, BYU by 44 2nd-00:06. | In Off 2nd Fast | Points | Paint T/O | Chance Break Bench | LMU | 18 | 8 | 2 | 4 | 19 | BYU | 36 | 19 | 9 | 12 | 28 |

Score tied - 2 times. Lead changed - 3 times.

## Official Basketball Box Score -- Game Totals -- Final Statistics BYU vs San Francisco Dons 01/05/13 7:05 pm at San Francisco, CA (Memorial Gymnasium)

## BYU 80 • 12-4 (2-0)

			Total	3-Ptr		Rel	ooun	ds .							
##	Player		FG-FGA	FG-FGA	FT-FTA	Off	Def	Tot	PF	TP	Α	TO	Blk	Stl	Min
00	DAVIES, Brandon	*	2-8	0-1	2-3	1	1	2	5	6	3	3	0	0	17
03	HAWS, Tyler	*	9-20	1-2	3-6	0	4	4	1	22	1	1	0	0	37
10	CARLINO, Matt	*	8-15	2-6	4-6	1	6	7	2	22	4	1	0	5	38
12	SHARP, Josh	*	3-4	0-0	0-1	4	6	10	1	6	0	2	0	0	35
13	ZYLSTRA, Brock	*	6-8	3-4	1-2	1	6	7	2	16	1	1	1	2	34
01	DELGADO, Raul		0-1	0-1	0-0	0	0	0	0	0	1	0	0	0	6
02	CUSICK, Craig		1-3	1-3	1-2	0	4	4	1	4	0	0	0	0	17
20	WINDER, Anson		0-0	0-0	0-0	1	0	1	1	0	0	1	0	0	1
33	AUSTIN, Nate		1-3	0-1	0-0	1	1	2	1	2	0	0	0	0	10
42	HARWARD, Ian		0-0	0-0	0-0	0	0	0	2	0	0	0	0	0	1
44	KAUFUSI, Bronson		1-1	0-0	0-0	1	0	1	0	2	0	0	0	0	4
	Team					0	0	0							
	Totals		31-63	7-18	11-20	10	28	38	16	80	10	9	1	7	200

FG % 1st Half: 14-32 43.8% 2nd half: 17-31 54.8% Game: 31-63 49.2% Dead 3FG % 1st Half: 5-11 45.5% 2nd half: 2-7 28.6% Game: 7-18 38.9% Rebox 60 FW % 1st Half: 4-6 66.7% 2nd half: 7-14 50.0% Game: 11-20 55.0% 2pc 42.0%

## San Francisco Dons 76 ● 8-7 (0-2) Total 3-Ptr

		Total				Journ	us .							
Player		FG-FGA	FG-FGA	FT-FTA	Off	Def	Tot	PF	TP	Α	TO	Blk	Stl	Min
ADAMS, Chris	*	3-6	3-6	0-0	0	1	1	1	9	0	0	0	0	29
XU, Tao	*	1-4	0-0	0-0	0	1	1	4	2	0	2	0	0	13
DICKERSON, Cole	*	8-13	3-4	3-6	3	6	9	3	22	2	3	0	1	36
DERKSEN, Tim	*	3-7	1-4	2-4	0	7	7	3	9	3	3	0	0	35
DOOLIN, Cody	*	8-13	2-4	4-5	0	4	4	2	22	10	4	0	1	38
CHRISTIANSEN, Matt		1-3	0-0	0-0	0	1	1	2	2	0	1	0	0	13
HOFFMANN, Gavin		0-0	0-0	0-0	0	0	0	1	0	0	0	0	0	1
HOLMES, Avry		1-4	1-2	0-0	1	2	3	2	3	0	1	0	1	17
TOLLEFSEN, Mark		3-6	1-4	0-0	0	5	5	1	7	0	0	0	0	18
ROGERS, Frank		0-0	0-0	0-0	0	0	0	0	0	0	0	0	0	0+
Team					0	3	3							
Totals		28-56	11-24	9-15	4	30	34	19	76	15	14	0	3	200
	ADÂMS, Chris XU, Tao DICKERSON, Cole DERKSEN, Tim DOOLIN, Cody CHRISTIANSEN, Matt HOFFMANN, Gavin HOLMES, Avry TOLLEFSEN, Mark ROGERS, Frank Team	ADAMS, Chris  XU, Tao  DICKERSON, Cole  DERKSEN, Tim  * DOOLIN, Cody  CHRISTIANSEN, Matt  HOFFMANN, Gavin  HOLMES, Avry  TOLLEFSEN, Mark  ROGERS, Frank  Team	Player         FG-FGA           ADAMS, Chris         * 3-6           XU, Tao         * 1-4           DICKERSON, Cole         * 8-13           DERKSEN, Tim         * 3-7           DOOLIN, Cody         * 8-13           CHRISTIANSEN, Matt         1-3           HOLFMEN, Gavin         0-0           HOLMES, Avry         1-4           TOLLEFSEN, Mark         3-6           ROGERS, Frank         0-0           Team         0-0	Player	Player	Player	Player	Player         FG-FGA         FG-FGA         FT-FTA         Off Def Tot           ADAMS, Chris         *         3-6         3-6         0-0         0         1         1           XU, Tao         *         1-4         0-0         0-0         0         1         1           DICKERSON, Cole         *         8-13         3-4         3-6         3         6         9           DERKSEN, Tim         *         3-7         1-4         2-4         0         7         7           DOOLIN, Cody         *         8-13         2-4         4-5         0         4         4           CHRISTIANSEN, Matt         1-3         0-0         0-0         0         0         1         1           HOLMES, Avry         1-4         1-2         0-0         1         2         3           TOLLEFSEN, Mark         3-6         1-4         0-0         0         5         5           ROGERS, Frank         0         0-0         0-0         0         0         0         0	Player	Player	Player	Player	Player	Player

FG % 1st Half: 16-26 61.5% 2nd half: 12-30 40.0% Game: 28-56 50.0% 3FG % 1st Half: 9-13 69.2% 2nd half: 2-11 18.2% Game: 11-24 45.8% FT % 1st Half: 5-7 71.4% 2nd half: 4-8 50.0% Game: 9-15 60.0%

Deadball Rebounds 1

Officials: Tony Padilla, Deron White, Horace Shields Technical fouls: BYU-None. San Francisco Dons-None. Attendance: 2123

1	Score by periods	1st	2nd	Total
ı	BYU	37	43	80
ı	San Francisco Dons	46	30	76

Last FG - BYU 2nd-01:51, USF 2nd-00:25. Largest lead - BYU by 6 2nd-01:51, USF by 14 1st-03:30. | In Off 2nd Fast | Points Paint T/O Chance Break Bench BYU 34 19 12 2 8 USF 28 13 3 0 12

Score tied - 0 times. Lead changed - 6 times.

## Official Basketball Box Score -- Game Totals -- Final Statistics Pepperdine vs BYU 01/10/13 7:05 pm at Provo, Utah, Marriott Center

Pepperdine 51 • 9-7, 1-2

			Total	3-Ptr		Rel	boun	ıds ˌ							
##	Player		FG-FGA	FG-FGA	FT-FTA	Off	Def	Tot	PF	TP	Α	TO	Blk	Stl	Min
00	JACKSON, Lorne	*	3-8	1-5	1-2	0	0	0	2	8	0	3	0	0	21
01	BAKER, Jordan	*	7-12	2-3	4-4	1	4	5	2	20	3	6	0	0	33
05	DAVIS, Stacy	*	2-6	0-0	0-0	0	8	8	0	4	0	0	0	1	30
45	RAINES, Jett	*	1-3	0-0	0-0	0	4	4	2	2	0	3	0	0	24
55	MAEHLEN, Jan	*	1-1	0-0	0-0	2	2	4	3	2	0	0	0	0	13
11	RUSSELL, Atif		0-1	0-0	1-4	0	0	0	3	1	1	0	0	0	6
13	MILLS, Austin		1-7	1-5	1-2	0	1	1	1	4	2	1	0	0	25
31	SKOUEN, Nikolas		2-4	2-4	0-0	2	1	3	1	6	1	3	0	2	21
34	OCHENJE, Manny		1-2	0-0	0-0	0	0	0	2	2	0	0	0	0	5
50	DE FREITAS, Moriba		1-4	0-0	0-0	1	3	4	2	2	0	0	1	0	22
	Team					1	3	4							
	Totals		19-48	6-17	7-12	7	26	33	18	51	7	16	1	3	200

FG % 1st Half: 13-26 50.0% 2nd half: 6-22 27.3% Game: 19-48 39.6% 3FG % 1st Half: 5-9 55.6% 2nd half: 1-8 12.5% Game: 6-17 35.3% FT % 1st Half: 4-4 100.0 2nd half: 3-8 37.5% Game: 7-12 58.3% Deadball Rebounds

BYU 76 • 13-4, 3-0

			lotal	3-Ptr		Ret	ooun	ıds							
##	Player		FG-FGA	FG-FGA	FT-FTA	Off	Def	Tot	PF	TP	Α	TO	Blk	Stl	Min
00	DAVIES, Brandon	*	6-13	0-0	7-9	4	5	9	2	19	2	1	1	2	33
03	HAWS, Tyler	*	8-14	1-3	7-7	1	1	2	0	24	1	1	0	2	30
10	CARLINO, Matt	*	4-8	3-4	2-3	0	4	4	2	13	4	0	0	2	25
12	SHARP, Josh	*	0-3	0-0	0-0	4	1	5	0	0	0	0	0	0	19
13	ZYLSTRA, Brock	*	2-7	0-4	1-2	0	4	4	2	5	6	1	0	3	27
01	DELGADO, Raul		0-2	0-2	0-0	0	0	0	1	0	0	1	0	0	5
02	CUSICK, Craig		4-6	0-1	0-0	0	2	2	3	8	2	0	0	2	20
05	AMBROSINO, Agustin		1-3	1-1	0-0	2	3	5	0	3	0	1	0	0	10
20	WINDER, Anson		1-2	0-0	0-0	0	0	0	0	2	0	0	0	1	5
23	CALVERT, Cory		0-2	0-2	0-0	0	1	1	0	0	1	0	0	0	6
33	AUSTIN, Nate		1-3	0-0	0-1	2	4	6	3	2	2	1	0	0	15
44	KAUFUSI, Bronson		0-0	0-0	0-0	0	0	0	1	0	0	0	0	1	5
_	Team					1	0	1							
	Totals		27-63	5-17	17-22	14	25	39	14	76	18	6	1	13	200

FG % 1st Half: 9-32 28.1% 2nd half: 18-31 58.1% Game: 27-63 42.9% 3FG % 1st Half: 2-11 18.2% 2nd half: 3-6 50.0% Game: 5-17 29.4% FT % 1st Half: 10-12 83.3% 2nd half: 7-10 70.0% Game: 17-22 77.3%

Officials: Michael Eggers, Brett Nansel, Jimmy Casas Technical fouls: Pepperdine-None. BYU-None. Attendance: 14888

Score by periods	1st	2nd	Total
Pepperdine	35	16	51
BYU	30	46	76

Last FG - PEP 2nd-02:41, BYU 2nd-01:37. Largest lead - PEP by 9 1st-04:44, BYU by 25 2nd-01:37.

Off 2nd Fast T/O Chance Break Bench 2 10 0 15 23 14 16 15

Score tied - 1 time. Lead changed - 5 times.

Official Basketball Box Score -- Game Totals -- Final Statistics BYU vs Santa Clara 01/12/13 1:30 pm at Santa Clara, Calif.

BYU 82 • 14-4, 4-0 WCC

			Total	3-Ptr		Rel	ooun	ds							
##	Player		FG-FGA	FG-FGA	FT-FTA	Off	Def	Tot	PF	TP	Α	TO	Blk	Stl	Min
00	DAVIES, Brandon	f	4-8	0-0	5-8	0	8	8	2	13	2	7	1	2	33
12	SHARP, Josh	f	2-5	1-1	0-0	3	2	5	1	5	2	1	0	2	33
03	HAWS, Tyler	g	10-14	1-2	3-4	2	3	5	2	24	1	2	0	3	35
10	CARLINO, Matt	g	5-14	1-4	2-2	2	3	5	2	13	8	0	0	3	35
13	ZYLSTRA, Brock	g	6-8	3-4	0-0	0	2	2	4	15	3	0	0	0	23
01	DELGADO, Raul		0-0	0-0	0-0	0	0	0	0	0	0	0	0	0	0+
02	CUSICK, Craig		0-0	0-0	0-0	0	1	1	0	0	0	0	0	0	8
05	AMBROSINO, Agustin		0-0	0-0	0-0	0	0	0	1	0	0	1	0	0	5
20	WINDER, Anson		2-5	0-0	6-8	1	3	4	2	10	0	0	1	1	14
33	AUSTIN, Nate		1-2	0-1	0-0	1	3	4	1	2	2	0	0	1	13
42	HARWARD, Ian		0-0	0-0	0-0	0	0	0	0	0	0	0	0	0	0+
44	KAUFUSI, Bronson		0-0	0-0	0-0	0	0	0	0	0	0	0	0	0	1
	Team					3	0	3							
	Totals		30-56	6-12	16-22	12	25	37	15	82	18	11	2	12	200

FG % 1st Half: 17-32 53.1% 2nd half: 13-24 54.2% Game: 30-56 53.6% 3F6 % 1st Half: 4-8 50.0% 2nd half: 2-4 50.0% Game: 6-12 50.0% FT % 1st Half: 3-4 75.0% 2nd half: 13-18 72.2% Game: 16-22 72.7%

Santa Clara 64 • 12-6, 1-3 WCC

			Total	3-PLF		Rei	our	us							
##	Player		FG-FGA	FG-FGA	FT-FTA	Off	Def	Tot	PF	TP	Α	TO	Blk	Stl	Min
15	TRASOLINI, Marc	f	8-12	0-1	1-1	6	8	14	3	17	0	3	1	1	32
42	COWELS, Raymond III	f	5-13	4-7	0-0	4	4	8	4	14	1	1	0	4	26
35	GARRETT, Robert	С	0-2	0-0	0-0	1	1	2	3	0	0	0	1	1	13
00	ROQUEMORE, Evan	g	1-10	0-4	1-4	0	0	0	2	3	8	4	1	0	33
21	FOSTER, Kevin	g	9-19	3-8	1-2	0	1	1	1	22	3	4	1	1	38
03	CLARK, Brandon		0-2	0-1	0-0	0	2	2	0	0	3	2	1	1	18
20	JOHNSON, Denzel		0-0	0-0	0-0	0	0	0	0	0	0	0	0	0	2
24	CLARKE, Julian		0-1	0-1	0-0	0	0	0	0	0	0	0	0	0	4
25	McARTHUR, John		0-0	0-0	0-0	3	0	3	4	0	0	0	1	0	8
31	HARRISON, Niyi		0-1	0-0	3-4	0	2	2	1	3	0	1	1	1	15
44	ATANGA, Yannick		2-5	0-0	1-4	3	1	4	2	5	0	0	0	0	11
	Team					2	0	2							
	Totals	Т	25-65	7-22	7-15	19	19	38	20	64	15	15	7	9	200

FG % 1st Half: 12-29 41.4% 2nd half: 13-36 36.1% Game: 25-65 38.5% 3FG % 1st Half: 4-10 40.0% 2nd half: 31-2 25.0% Game: 7-22 31.8% FT % 1st Half: 4-6 66.7% 2nd half: 31-9 33.3% Game: 7-15 46.7% Deadball Rebounds 4,1

Officials: Frank Harvey, Glen Mayberry, Jeff Ketchu Technical fouls: BYU-None. Santa Clara-None. Attendance: 2853 Kevin Foster broke the WCC record for career threes made at 10:44, 1st H

Score by periods	1st	2nd	Total
BYU	41	41	82
Santa Clara	32	32	64

In Off 2nd Fast Paint T/O Chance Break Bench 36 18 14 4 12 26 10 9 0 8 In Points Paint

Last FG - BYU 2nd-03:02, SCU 2nd-00:18. Largest lead - BYU by 21 2nd-00:47, SCU by 2 1st-18:37. Score tied - 4 times. Lead changed - 5 times.

## Official Basketball Box Score -- Game Totals -- Final Statistics Saint Mary's vs BYU 01/16/13 9:05 pm at Provo, Utah, Marriott Center

Saint Mary's 70 • 14-4, 3-1

			Total	3-Ptr		Rel	ooun	ds							
##	Player		FG-FGA	FG-FGA	FT-FTA	Off	Def	Tot	PF	TP	Α	TO	Blk	Stl	Min
00	WALDOW, Brad	*	1-3	0-0	2-2	5	2	7	3	4	1	4	1	0	20
01	PAGE, Jorden	*	0-2	0-2	0-0	0	0	0	1	0	0	0	0	0	3
03	YOUNG, Mitchell	*	5-8	0-0	0-0	1	6	7	1	10	2	1	1	0	25
04	DELLAVEDOVA, Matthe	*	6-16	3-8	3-4	0	2	2	4	18	8	1	0	2	36
14	HOLT, Stephen	*	8-16	5-9	1-3	1	4	5	2	22	1	0	0	0	38
05	ROWLEY, Kyle		0-0	0-0	0-0	0	0	0	0	0	0	0	0	0	5
12	GIUSTI, Jordan		0-3	0-1	0-0	1	2	3	2	0	1	0	1	2	14
15	LEVESQUE, Beau		0-2	0-0	1-2	1	0	1	2	1	2	2	0	0	21
33	HODGSON, Matt		0-1	0-0	2-2	0	1	1	2	2	0	0	0	0	11
35	WALKER III, James		5-9	2-5	1-2	3	4	7	0	13	0	2	0	2	27
	Team					2	1	3							
	Totals		25-60	10-25	10-15	14	22	36	17	70	15	10	3	6	200

## BYU 69 • 14-5, 4-1

ы	0 09 • 14-3, 4-1														
			Total	3-Ptr		Rel	ooun	ds							
##	Player		FG-FGA	FG-FGA	FT-FTA	Off	Def	Tot	PF	TP	Α	TO	Blk	Stl	Min
00	DAVIES, Brandon	*	6-14	0-1	0-0	0	0	0	5	12	2	2	1	0	24
03	HAWS, Tyler	*	8-16	0-2	7-8	1	6	7	2	23	1	1	0	1	38
10	CARLINO, Matt	*	6-12	2-4	2-3	0	4	4	2	16	5	6	0	0	34
12	SHARP, Josh	*	1-1	1-1	0-0	1	1	2	2	3	2	0	0	1	18
13	ZYLSTRA, Brock	*	2-2	2-2	0-0	0	4	4	0	6	3	2	1	0	33
02	CUSICK, Craig		0-0	0-0	0-0	0	1	1	0	0	3	0	0	0	11
05	AMBROSINO, Agustin		0-1	0-1	0-0	0	0	0	0	0	0	0	0	0	1
20	WINDER, Anson		1-1	1-1	0-0	0	4	4	1	3	1	0	0	0	14
33	AUSTIN, Nate		3-4	0-1	0-1	2	2	4	2	6	1	0	1	0	27
	Team					1	2	3							
	Totals		27-51	6-13	9-12	- 5	24	29	14	69	18	11	3	2	200

FG % 1st Half: 15-28 53.6% 2nd half: 12-23 52.2% Game: 27-51 52.9% 3FG % 1st Half: 3-7 42.9% 2nd half: 3-6 50.0% Game: 6-13 46.2% FT % 1st Half: 1-3 33.3% 2nd half: 8-9 88.9% Game: 9-12 75.0% Deadball Rebounds 0

Officials: Michael Irving, Richard Cartmell, Michael Scyphers Technical fouls: Saint Mary's-None. BYU-None. Attendance: 14857

Score by periods	1st	2nd	Total
Saint Mary's	27	43	70
BYU	34	35	69
		•	

Last FG - SMC 2nd-00:00, BYU 2nd-00:02. Largest lead - SMC by 6 2nd-12:19, BYU by 16 1st-12:36.

## Official Basketball Box Score -- Game Totals -- Final Statistics San Diego vs BYU 01/19/13 7:05 pm at Provo, Utah, Marriott Center

Total 3-Ptr

## San Diego 57 • 11-9, 4-1

##	Player	FG-FGA	FG-FGA	FT-FTA	Off	Def	Tot	PF	TP	Α	TO	Blk	Stl	Min
00	ANDERSON, Chris *	3-4	0-0	7-12	0	4	4	2	13	7	2	0	2	32
01	DEE, Johnny *	5-13	5-10	0-0	0	5	5	3	15	1	0	0	0	33
05	MANRESA, Chris *	3-7	0-0	1-2	0	6	6	0	7	1	1	2	0	19
25	FAJEMISIN, Simi *	1-2	0-0	3-4	2	2	4	3	5	1	3	0	0	18
32	RANCIFER, Ken *	3-8	2-5	0-0	1	1	2	5	8	1	3	0	0	23
02	DAVIS, Mike	2-5	0-2	0-0	0	0	0	0	4	0	0	0	0	17
13	STACKHOUSE, Keith	0-0	0-0	0-0	0	0	0	0	0	0	1	0	0	4
20	MILES, Cameron	0-4	0-0	0-0	0	1	1	0	0	1	1	0	0	15
23	GUIDRY, Trey	0-1	0-0	0-0	0	0	0	0	0	0	0	0	0	3
31	SINIS, John	0-3	0-2	0-0	0	1	1	0	0	0	0	0	1	10
33	KOK, Jito	0-0	0-0	3-5	0	3	3	2	3	0	1	4	0	18
40	KRAMER, Dennis	1-2	0-1	0-0	0	1	1	3	2	0	1	0	0	8
	Team				0	2	2							
	Totals	18-49	7-20	14-23	3	26	29	18	57	12	13	6	3	200

Rebounds

FG % 1st Half: 9-25 36.0% 2nd half: 9-24 37.5% Game: 18-49 36.7% 3FG % 1st Half: 5-7 71.4% 2nd half: 2-13 15.4% Game: 7-20 35.0% FT% 1st Half: 8-11 72.7% 2nd half: 6-12 50.0% Game: 14-23 60.9%

BYU 74 • 15-5, 5-1

		lotai	3-Ptr		. Kei	ooun	as .							
##	Player	FG-FGA	FG-FGA	FT-FTA	Off	Def	Tot	PF	TP	Α	TO	Blk	Stl	Min
00	DAVIES, Brandon *	7-12	0-0	3-4	1	6	7	4	17	0	2	0	2	21
03	HAWS, Tyler *	8-20	0-3	9-9	1	1	2	0	25	1	2	0	0	34
10	CARLINO, Matt *	5-14	1-6	0-1	0	3	3	1	11	6	0	0	3	29
12	SHARP, Josh *	1-1	0-0	1-2	0	1	1	4	3	1	0	0	0	10
13	ZYLSTRA, Brock *	4-8	1-4	1-2	2	5	7	0	10	4	2	0	2	29
01	DELGADO, Raul	0-0	0-0	0-0	0	0	0	0	0	0	0	0	0	2
02	CUSICK, Craig	1-1	0-0	0-0	0	1	1	0	2	3	0	0	0	15
05	AMBROSINO, Agustin	0-0	0-0	0-0	0	2	2	1	0	0	0	0	0	6
20	WINDER, Anson	2-2	1-1	1-1	1	1	2	3	6	0	1	0	1	10
23	CALVERT, Cory	0-0	0-0	0-0	0	0	0	0	0	0	1	0	0	3
33	AUSTIN, Nate	0-2	0-0	0-0	2	7	9	4	0	1	1	2	1	32
42	HARWARD, Ian	0-1	0-0	0-0	0	0	0	1	0	0	0	0	0	2
44	KAUFUSI, Bronson	0-1	0-0	0-0	1	4	5	0	0	0	1	0	0	7
	Team				3	2	5							
	Totals	28-62	3-14	15-19	11	33	44	18	74	16	10	2	9	200

FG % 1st Half: 16-33 48.5% 2nd half: 12-29 41.4% Game: 28-62 45.2% 3FG % 1st Half: 1-7 14.3% 2nd half: 2-7 28.6% Game: 3-14 21.4% FT % 1st Half: 10-12 83.3% 2nd half: 5-7 71.4% Game: 15-19 78.9% Deadball Rebounds

Officials: Dennis Flannery Jr., Sam Haddad, Klaus Endrissat Technical fouls: San Diego-RANCIFER, Ken; TEAM. BYU-None. Attendance: 17281

Score by periods	1st	2nd	Total
San Diego	31	26	57
BYU	43	31	74

Last FG - USD 2nd-02:21, BYU 2nd-02:54. Largest lead - USD by 5 1st-18:37, BYU by 19 1st-04:37.

Off 2nd Fast T/O Chance Break Bench 0 3 2 9 17 11 16 8

Deadball Rebounds

Score tied - 0 times. Lead changed - 1 time.

Official Basketball Box Score -- Game Totals -- Final Statistics BYU COUGARS vs GONZAGA BULLDOGS 01/24/13 8:00 pm at McCARTHEY ATHLEIC CENTER - SPOKANE, WA

## BYU COUGARS 63 • 15-6; 5-2

			Total	3-Ptr		Rel	ooun	ıds ု							
##	Player		FG-FGA	FG-FGA	FT-FTA	Off	Def	Tot	PF	TP	Α	TO	Blk	Stl	Min
00	DAVIES, Brandon	f	5-13	0-0	4-5	3	3	6	4	14	0	4	0	3	29
12	SHARP, Josh	f	5-6	0-1	4-6	0	1	1	4	14	0	0	0	0	18
03	HAWS, Tyler	g	0-9	0-1	1-2	1	3	4	2	1	0	2	0	1	33
10	CARLINO, Matt	g	4-11	1-7	2-2	0	1	1	2	11	4	4	0	4	32
13	ZYLSTRA, Brock	g	1-6	1-2	3-3	1	3	4	2	6	1	1	0	1	20
01	DELGADO, Raul		0-0	0-0	0-0	0	0	0	0	0	0	0	0	0	1
02	CUSICK, Craig		0-1	0-0	2-2	0	0	0	1	2	2	0	0	1	16
05	AMBROSINO, Agustin		0-0	0-0	0-0	0	0	0	0	0	0	0	0	0	1
20	WINDER, Anson		2-8	1-4	1-2	1	0	1	2	6	2	0	0	2	18
33	AUSTIN, Nate		4-5	1-2	0-0	5	0	5	3	9	0	2	3	2	27
44	KAUFUSI, Bronson		0-0	0-0	0-0	0	1	1	0	0	0	0	1	0	5
	Team					3	3	6				1			
	Totals		21-59	4-17	17-22	14	15	29	20	63	9	14	4	14	200

FG % 1st Half: 8-31 25.8% 2nd half: 13-28 46.4% Game: 21-59 35.6% 3FG % 1st Half: 1-10 10.0% 2nd half: 3-7 42.9% Game: 4-17 23.5% FT % 1st Half: 4-5 80.0% 2nd half: 13-17 75.5% Game: 17-22 73.5%

Deadball Rebounds 1

## GONZAGA BULLDOGS 83 • 18-2; 5-0

			lotai	3-Ptr		. Kei	ooun	as .							
##	Player		FG-FGA	FG-FGA	FT-FTA	Off	Def	Tot	PF	TP	Α	TO	Blk	Stl	Min
13	OLYNYK, Kelly	f	9-9	0-0	8-8	1	8	9	0	26	5	3	1	1	31
20	HARRIS, Elias	f	8-11	0-1	9-13	4	6	10	2	25	1	1	2	1	33
04	PANGOS, Kevin	g	4-9	4-8	0-0	1	2	3	4	12	2	4	0	3	38
05	BELL JR., Gary	g	2-10	1-6	0-0	0	2	2	3	5	4	5	0	1	27
30	HART, Mike	g	2-2	1-1	0-0	0	3	3	2	5	2	1	0	0	18
03	DRANGINIS, Kyle		0-0	0-0	0-0	0	0	0	0	0	0	1	0	1	5
10	EDI, Guy Landry		1-1	0-0	0-0	1	0	1	1	2	0	1	0	0	3
11	STOCKTON, David		1-1	0-0	2-2	0	0	0	3	4	3	1	0	2	18
24	KARNOWSKI, Przemek		1-3	0-0	0-0	0	1	1	1	2	0	1	0	0	6
35	DOWER, Sam		0-2	0-0	0-0	2	1	3	2	0	0	1	2	0	10
43	BARHAM, Drew		1-3	0-2	0-0	0	1	1	0	2	0	0	0	0	11
	Team					1	3	4							
	Totals		29-51	6-18	19-23	10	27	37	18	83	17	19	5	9	200

FG % 1st Half: 15-29 51.7% 2nd half: 14-22 63.6% Game: 29-51 56.9% 3FG % 1st Half: 2-9 22.2% 2nd half: 4-9 44.4% Game: 6-18 33.3% FT % 1st Half: 8-10 80.0% 2nd half: 11-13 84.6% Game: 19-23 82.6%

Officials: Michael Reed, Michael Scyphers, Jimmy Casas Technical fouls: BYU COUGARS-SHARP, Josh. GONZAGA BULLDOGS-None. Attendance: 6000

Score by periods	1st	2nd	Total
BYU COUGARS	21	42	63
GONZAGA BULLDOGS	40	43	83

Last FG - BYU 2nd-02:59, GON 2nd-00:26. Largest lead - BYU None, GON by 23 2nd-19:36.

Off 2nd Fast T/O Chance Break 19 13 6 17 12 5

Score tied - 0 times. Lead changed - 0 times.

## Official Basketball Box Score -- Game Totals -- Final Statistics BYU vs Portland 01/26/13 7:30 PM at Portland, Ore. (Chiles Center)

## BYU 85 • 16-6, 6-2 WCC

			Total	3-Ptr		Rel	ooun	ds							
##	Player		FG-FGA	FG-FGA	FT-FTA	Off	Def	Tot	PF	TP	Α	TO	Blk	Stl	Min
00	DAVIES, Brandon	f	7-14	0-0	6-11	3	8	11	3	20	1	3	1	2	34
12	SHARP, Josh	f	3-4	0-0	0-0	4	1	5	3	6	2	1	0	0	27
03	HAWS, Tyler	g	5-14	2-4	7-10	1	2	3	3	19	2	2	0	3	35
10	CARLINO, Matt	g	10-17	2-2	2-3	1	1	2	1	24	6	2	0	4	37
13	ZYLSTRA, Brock	g	2-6	1-4	0-0	0	3	3	5	5	3	2	0	2	24
02	CUSICK, Craig		1-1	1-1	0-0	0	1	1	2	3	1	0	0	0	12
05	AMBROSINO, Agustin		0-0	0-0	0-0	0	0	0	0	0	0	0	0	0	1
20	WINDER, Anson		2-3	0-1	2-3	1	2	3	2	6	1	1	0	1	15
33	AUSTIN, Nate		1-1	0-0	0-0	0	2	2	5	2	0	0	2	0	15
	Team					0	0	0							
	Totals		31-60	6-12	17-27	10	20	30	24	85	16	11	3	12	200

FG % 1st Half: 15-29 51.7% 2nd half: 16-31 51.6% Game: 31-60 51.7% 3FG % 1st Half: 1-5 20.0% 2nd half: 5-7 71.4% Game: 6-12 50.0% FT% 1st Half: 8-12 66.7% 2nd half: 9-15 60.0% Game: 17-27 63.0%

## Portland 67 • 8-14, 1-6 WCC

			Total	3-Ptr		Rel	ooun	ds							
##	Player		FG-FGA	FG-FGA	FT-FTA	Off	Def	Tot	PF	TP	Α	TO	Blk	Stl	Min
00	BAILEY, Kevin	f	5-9	0-1	2-3	1	0	1	5	12	0	3	0	1	21
12	VAN DER MARS, Thoma	f	3-6	0-0	1-2	1	3	4	2	7	1	1	1	0	20
32	NICHOLAS, Ryan	С	6-11	2-3	2-4	1	10	11	3	16	1	3	0	2	32
15	RODGERS, Derrick	g	2-2	0-0	2-2	0	0	0	0	6	4	5	0	0	28
45	REINFELDS, Oskars	g	1-5	1-3	3-7	1	5	6	2	6	4	2	0	0	28
01	PRESSLEY, Bryce		3-5	0-1	0-0	1	2	3	1	6	4	0	0	3	27
03	RILEY, Tanner		1-1	1-1	0-0	0	1	1	1	3	0	0	0	0	1
11	EHLERS, Jake		0-1	0-0	1-2	1	0	1	2	1	1	1	0	0	11
14	BARKER, Riley		1-5	0-1	2-4	1	3	4	2	4	0	2	2	1	17
21	THIELEKE, Korey		1-4	0-2	4-6	2	0	2	1	6	0	0	2	1	15
	Team					1	2	3							
	Totals		23-49	4-12	17-30	10	26	36	19	67	15	17	5	8	200

FG % 1st Half: 12-25 48.0% 2nd half: 11-24 45.8% Game: 23-49 46.9% 3F6 % 1st Half: 2-4 50.0% 2nd half: 2-8 25.0% Game: 4-12 33.3% FT% 1st Half: 3-8 37.5% 2nd half: 14-22 63.0% Game: 17-30 56.7%

Officials: Michael Greenstein, Milton Stowe, Scott Harris Technical fouls: BYU-None. Portland-RILEY, Tanner. Attendance: 3078 POR No. 3 Tanner Riley Ejected

 
 1st
 2nd
 Total

 39
 46
 85

 29
 38
 67
 Score by periods

Last FG - BYU 2nd-00:41, POR 2nd-03:14. Largest lead - BYU by 21 2nd-14:53, POR None.

Portland

Off 2nd Fast T/O Chance Break Bench 24 11 8 11 4 10 4 20

Score tied - 1 time. Lead changed - 0 times

## Official Basketball Box Score -- Game Totals -- Final Statistics Brigham Young vs Pepperdine 01/31/13 7:03 p.m. at Malibu, Calif. (Firestone Fieldhouse)

## Brigham Young 63 • 17-6, 7-2 WCC 3-Ptr

			iotai	3-PU		. Kei	Douil	ius .							
##	Player		FG-FGA	FG-FGA	FT-FTA	Off	Def	Tot	PF	TP	Α	TO	Blk	Stl	Min
00	DAVIES, Brandon	f	10-17	0-1	0-2	4	8	12	3	20	3	1	1	0	33
12	SHARP, Josh	f	0-1	0-0	0-0	0	2	2	1	0	0	0	0	0	10
03	HAWS, Tyler	g	9-18	3-6	0-2	0	2	2	1	21	3	3	0	0	36
10	CARLINO, Matt	g	3-11	1-3	5-5	2	3	5	1	12	4	3	0	3	31
13	ZYLSTRA, Brock	g	0-3	0-3	0-0	0	2	2	2	0	1	2	0	0	25
02	CUSICK, Craig		0-1	0-0	0-0	0	0	0	1	0	1	0	0	0	6
05	AMBROSINO, Agustin		0-0	0-0	0-0	0	0	0	0	0	0	0	0	0	2
20	WINDER, Anson		2-4	2-3	0-0	0	1	1	2	6	1	0	0	3	25
23	CALVERT, Cory		0-1	0-0	0-0	0	1	1	0	0	0	0	0	0	5
33	AUSTIN, Nate		1-3	0-0	2-2	3	3	6	4	4	0	1	0	1	22
44	KAUFUSI, Bronson		0-1	0-0	0-0	2	1	3	1	0	1	1	0	0	5
	Team					0	2	2							
	Totals		25-60	6-16	7-11	11	25	36	16	63	14	11	1	7	200

Rehounds

FG % 1st Half: 10-32 31.3% 2nd half: 15-28 53.6% Game: 25-60 41.7% 3FG % 1st Half: 0-9 0.0% 2nd half: 6-7 85.7% Game: 6-16 37.5% FT % 1st Half: 0-2 0.0% 2nd half: 7-9 77.8% Game: 7-11 63.6% Deadball Rebounds

## Pepperdine 61 • 10-11, 2-6 WCC

			Total	3-Ptr		Rel	ooun	ds							
##	Player		FG-FGA	FG-FGA	FT-FTA	Off	Def	Tot	PF	TP	Α	TO	Blk	Stl	Min
45	RAINES, Jett	f	4-6	0-0	0-0	1	7	8	1	8	1	1	1	1	29
50	DE FREITAS, Moriba	f	0-3	0-0	0-0	5	2	7	1	0	2	2	2	1	21
00	JACKSON, Lorne	g	3-12	0-7	2-2	0	2	2	3	8	7	4	0	5	32
01	BAKER, Jordan	g	4-10	2-4	2-5	0	2	2	2	12	2	2	0	1	24
31	SKOUEN, Nikolas	g	6-9	4-7	0-0	0	3	3	3	16	0	2	0	0	38
05	DAVIS, Stacy		5-9	0-0	7-8	1	6	7	1	17	2	1	0	0	32
11	RUSSELL, Atif		0-2	0-1	0-0	0	0	0	2	0	1	1	0	0	14
13	MILLS, Austin		0-1	0-1	0-0	0	0	0	0	0	0	0	0	0	4
55	MAEHLEN, Jan		0-0	0-0	0-0	0	0	0	2	0	0	1	0	0	6
	Team					0	4	4							
	Totals		22-52	6-20	11-15	7	26	33	15	61	15	14	3	8	200

FG % 1st Half: 11-28 39.3% 2nd half: 11-24 45.8% Game: 22-52 42.3% 3FG % 1st Half: 3-11 27.3% 2nd half: 3-9 33.5% Game: 62-0 30.0% FT% 1st Half: 6-6 10.00 2nd half: 5-9 55.6% Game: 11-15 73.3%

Officials: Richard Batsell, Daryl Gelinas, Deldre Carr Technical fouls: Brigham Young-None. Pepperdine-None. Attendance: 1824

Score by periods	1st	2nd	Total
Brigham Young	20	43	63
Pepperdine	31	30	61

Last FG - BYU 2nd-00:14, PEP 2nd-01:12. Largest lead - BYU by 4 2nd-04:36, PEP by 12 2nd-19:07.

	In	Off	2nd	Fast	
Points	Paint	T/O	Chance	Break	Bench
BYU	26	21	11	4	10
PEP	20	9	4	10	17

Score tied - 5 times. Lead changed - 5 times.

## Official Basketball Box Score -- Game Totals -- Final Statistics Santa Clara vs BYU 02/02/13 7:05 p.m. at Marriott Center, Provo, Utah

Total 3-Ptr

## Santa Clara 79 • 17-7, 6-3

		IOLAI	J-F U		. IVEL	Journ	us .							
##	Player	FG-FGA	FG-FGA	FT-FTA	Off	Def	Tot	PF	TP	Α	TO	Blk	Stl	Min
00	ROQUEMORE, Evan *	4-10	1-4	5-5	0	1	1	3	14	2	1	0	3	23
15	TRASOLINI, Marc *	5-10	0-0	5-6	4	4	8	1	15	0	0	0	0	32
21	FOSTER, Kevin *	6-18	3-9	3-4	0	4	4	4	18	9	4	0	1	36
42	COWELS, Raymond III *	3-9	3-8	4-4	0	3	3	2	13	0	1	0	2	31
44	ATANGA, Yannick *	1-3	0-0	0-3	4	5	9	3	2	0	2	0	0	18
03	CLARK, Brandon	4-9	1-2	2-3	0	2	2	1	11	2	1	0	0	23
04	PERRICONE, Kyle	0-0	0-0	0-0	0	0	0	0	0	0	0	0	0	1
20	JOHNSON, Denzel	0-0	0-0	2-2	0	1	1	0	2	0	0	0	0	1
24	CLARKE, Julian	1-2	1-1	0-0	1	0	1	1	3	1	0	0	0	7
25	McARTHUR, John	0-0	0-0	0-0	0	0	0	2	0	0	0	0	0	10
31	HARRISON, Niyi	0-1	0-0	1-2	2	0	2	3	1	0	2	0	0	13
35	GARRETT, Robert	0-1	0-0	0-0	0	0	0	3	0	0	0	1	0	5
	Team				1	1	2							
	Totals	24-63	9-24	22-29	12	21	33	23	79	14	11	1	6	200

Rehounds

FG % 1st Half: 15-34 44.1% 2nd half: 9-29 31.0% Game: 24-63 38.1% 3FG % 1st Half: 7-12 58.3% 2nd half: 2-12 16.7% Game: 9-24 37.5% FT% 1st Half: 9-9 100.0 2nd half: 13-20 65.0% Game: 22-29 75.5%

## BYU 96 • 18-6, 8-2

		Total	3-PLF		Rei	Jouri	ius							
##	Player	FG-FGA	FG-FGA	FT-FTA	Off	Def	Tot	PF	TP	Α	TO	Blk	Stl	Min
00	DAVIES, Brandon *	5-10	0-0	6-13	2	9	11	3	16	2	3	1	2	34
03	HAWS, Tyler *	11-17	0-2	2-4	1	1	2	1	24	5	2	0	1	35
10	CARLINO, Matt *	10-17	3-6	5-5	0	3	3	1	28	6	4	1	2	33
13	ZYLSTRA, Brock *	3-4	1-1	1-2	0	8	8	1	8	3	0	0	2	32
20	WINDER, Anson *	0-0	0-0	0-0	0	0	0	1	0	0	0	0	0	12
01	DELGADO, Raul	0-1	0-1	0-0	0	0	0	0	0	0	0	1	0	2
02	CUSICK, Craig	1-1	1-1	0-0	0	0	0	2	3	2	0	0	0	9
05	AMBROSINO, Agustin	0-1	0-0	2-2	0	0	0	1	2	0	0	0	0	3
12	SHARP, Josh	5-7	0-0	4-4	4	2	6	4	14	1	0	0	1	24
23	CALVERT, Cory	0-0	0-0	0-0	0	0	0	1	0	0	1	0	0	1
33	AUSTIN, Nate	0-1	0-0	1-2	1	4	5	3	1	0	0	0	0	10
42	HARWARD, Ian	0-1	0-0	0-0	0	0	0	1	0	0	0	0	0	1
44	KAUFUSI, Bronson	0-0	0-0	0-0	0	1	1	1	0	0	0	0	0	4
	Team				2	3	5							
	Totals	35-60	5-11	21-32	10	31	41	20	96	19	10	3	8	200

FG % 1st Half: 15-27 55.6% 2nd half: 20-33 60.6% Game: 35-60 58.3% 3FG % 1st Half: 25-4 40.0% 2nd half: 3-6 50.0% Game: 5-11 45.5% FT% 1st Half: 15-21 71.4% 2nd half: 6-11 54.5% Game: 21-32 65.0%

Officials: Tommy Nunez, Brett Nansel, Marc Beasley Technical fouls: Santa Clara-None. BYU-None. Attendance: 17228

Score by periods	1st	2nd	Total
Santa Clara	46	33	79
BYU	47	49	96

Last FG - SCU 2nd-00:32, BYU 2nd-02:00. Largest lead - SCU by 3 1st-17:21, BYU by 23 2nd-05:20.

 Off T/O
 2nd Chance
 Fast Break 4
 Bench 17

 11
 15
 4
 17

 17
 15
 20
 20

Score tied - 10 times. Lead changed - 8 times.

Deadball Rebounds 5

Deadball

Rebounds 3

## Official Basketball Box Score -- Game Totals -- Final Statistics BYU vs San Diego 2/7/13 7:05 pm at San Diego, CA (Jenny Craig Pavilion)

BYU 68 • 18-7 (8-3 WCC)

			Total	3-Ptr		Re	boun	ds							
##	Player		FG-FGA	FG-FGA	FT-FTA	Off	Def	Tot	PF	TP	Α	TO	Blk	Stl	Min
00	DAVIES, Brandon	f	8-14	0-0	4-10	4	6	10	3	20	2	1	0	3	34
12	SHARP, Josh	f	0-0	0-0	0-0	0	0	0	2	0	2	0	0	0	9
03	HAWS, Tyler	g	10-17	2-2	5-7	2	1	3	2	27	0	3	0	3	40-
10	CARLINO, Matt	g	4-14	1-7	0-0	0	3	3	4	9	4	5	0	4	37
13	ZYLSTRA, Brock	g	0-7	0-4	0-0	2	4	6	4	0	2	2	0	0	28
02	CUSICK, Craig		1-1	1-1	0-0	0	1	1	1	3	0	2	0	1	13
05	AMBROSINO, Agustin		1-2	1-2	0-0	0	0	0	0	3	0	1	0	0	1
20	WINDER, Anson		1-3	0-1	0-0	0	1	1	3	2	0	0	0	0	13
33	AUSTIN, Nate		1-4	0-1	1-3	2	6	8	0	3	0	1	1	1	21
42	HARWARD, Ian		0-0	0-0	0-0	0	0	0	0	0	0	0	0	0	1
44	KAUFUSI, Bronson		0-0	0-0	1-2	1	0	1	0	1	0	0	0	0	3
	Team					1	0	1							
	Totals		26-62	5-18	11-22	12	22	34	19	68	10	15	1	12	200

FG % 1st Half: 15-29 51.7% 2nd half: 11-33 33.3% Game: 26-62 41.9% 3FG % 1st Half: 3-10 30.0% 2nd half: 2-8 25.0% Game: 5-18 27.8% FT % 1st Half: 3-7 42.9% 2nd half: 8-15 53.3% Game: 11-22 50.0%

## San Diego 74 • 13-12 (6-4 WCC)

			Total	3-Ptr		Rel	ooun	ıds .							
##	Player		FG-FGA	FG-FGA	FT-FTA	Off	Def	Tot	PF	TP	Α	TO	Blk	Stl	Min
05	MANRESA, Chris	f	5-11	0-0	0-0	3	7	10	1	10	1	2	0	0	28
32	RANCIFER, Ken	f	6-13	3-6	1-2	1	1	2	5	16	6	1	2	0	31
40	KRAMER, Dennis	f	4-7	0-1	0-2	2	8	10	4	8	2	3	1	0	19
00	ANDERSON, Chris	g	2-6	0-1	2-2	0	4	4	1	6	5	6	0	4	36
01	DEE, Johnny	g	6-10	3-6	4-5	1	1	2	2	19	0	3	0	0	36
13	STACKHOUSE, Keith		0-0	0-0	0-0	0	0	0	0	0	0	0	0	0	2
20	MILES, Cameron		1-2	0-1	2-2	0	4	4	0	4	0	3	0	0	15
25	FAJEMISIN, Simi		2-2	0-0	3-3	1	1	2	1	7	0	1	0	0	10
31	SINIS, John		0-2	0-2	0-0	1	1	2	1	0	2	1	0	0	11
33	KOK, Jito		2-3	0-0	0-0	0	2	2	2	4	0	0	2	0	12
	Team					0	3	3							
	Totals		28-56	6-17	12-16	9	32	41	17	74	16	20	5	4	200

FG % 1st Half: 16-33 48.5% 2nd half: 12-23 52.2% Game: 28-56 50.0% 3FG % 1st Half: 16- 16.7% 2nd half: 5:11 45.5% Game: 17-1 35.3% FT % 1st Half: 7-7 10.00 2nd half: 5-9 55.6% Game: 12-16 75.0%

Deadball Rebounds 1

Officials: Jimmy Casas, Kurt Walker, Ronald Brokenbrough Technical fouls: BYU-None. San Diego-None. Attendance: 3296

Score by periods	1st	2nd	Total
BYU	36	32	68
San Diego	40	34	74

Last FG - BYU 2nd-00:13, USD 2nd-03:02. Largest lead - BYU by 8 1st-13:50, USD by 11 2nd-13:56.

## Official Basketball Box Score -- Game Totals -- Final Statistics San Francisco vs BYU 02/09/13 7:05 pm at Provo, Utah, Marriott Center

San Francisco 99 • 11-13, 4-7

			Total	3-Ptr	Rebounds										
##	Player		FG-FGA	FG-FGA	FT-FTA	Off	Def	Tot	PF	TP	Α	TO	Blk	Stl	Min
10	ADAMS, Chris	*	6-8	5-6	0-2	0	3	3	3	17	3	1	0	2	28
25	DICKERSON, Cole	*	6-9	1-4	1-2	1	10	11	4	14	3	2	1	0	31
3	CHRISTIANSEN, Matt	*	1-2	0-0	1-2	0	3	3	5	3	0	2	0	0	12
32	DERKSEN, Tim	*	0-5	0-2	0-0	1	4	5	0	0	1	1	1	0	13
45	DOOLIN, Cody	*	6-8	2-3	2-4	0	3	3	1	16	8	1	0	1	28
12	HOLMES, Avry		3-7	3-5	8-10	0	1	1	2	17	1	1	0	1	28
15	XU, Tao		1-3	0-0	1-2	3	1	4	0	3	0	2	0	0	7
21	PARKER, De'End		8-11	3-3	4-6	1	2	3	2	23	4	1	0	0	30
23	TOLLEFSEN, Mark		0-0	0-0	2-2	0	1	1	0	2	1	0	0	0	7
31	ROGERS, Frank		1-3	0-0	2-4	1	1	2	5	4	0	1	0	0	16
	Team					1	1	2							
	Totals		32-56	14-23	21-34	8	30	38	22	99	21	12	2	4	200

FG % 1st Half: 14-31 45.2% 2nd half: 18-25 72.0% Game: 32-56 57.1% 3FG % 1st Half: 5-13 38.5% 2nd half: 9-10 90.0% Game: 14-23 60.9% FT % 1st Half: 6-13 46.2% 2nd half: 15-21 71.4% Game: 21-34 61.8%

Deadball Rebounds

## BYU 87 • 18-8, 8-4

		lotai	3-Ptr		. Kei	ooun	as .							
##	Player	FG-FGA	FG-FGA	FT-FTA	Off	Def	Tot	PF	TP	Α	TO	Blk	Stl	Min
00	DAVIES, Brandon *	4-12	0-0	5-7	2	7	9	4	13	3	3	0	1	31
03	HAWS, Tyler *	4-16	0-4	8-8	1	3	4	4	16	4	1	0	0	38
10	CARLINO, Matt *	4-12	1-4	1-2	0	0	0	2	10	3	1	0	0	23
12	SHARP, Josh *	2-3	0-0	2-2	3	3	6	2	6	1	1	0	1	23
13	ZYLSTRA, Brock *	6-12	2-6	4-4	0	3	3	2	18	1	0	0	1	31
02	CUSICK, Craig	4-5	3-3	1-2	0	3	3	3	12	3	0	0	4	25
05	AMBROSINO, Agustin	0-0	0-0	0-0	0	0	0	0	0	0	0	0	0	0+
20	WINDER, Anson	0-0	0-0	2-2	0	0	0	1	2	0	0	0	0	6
23	CALVERT, Cory	1-3	0-2	1-1	0	0	0	1	3	1	0	0	0	8
33	AUSTIN, Nate	1-1	0-0	0-0	0	1	1	2	2	0	1	0	0	10
44	KAUFUSI, Bronson	2-2	0-0	1-1	1	0	1	2	5	0	0	0	1	5
	Team				3	0	3							
	Totals	28-66	6-19	25-29	10	20	30	23	87	16	7	0	8	200

FG % 1st Half: 17-35 48.6% 2nd half: 11-31 35.5% Game: 28-66 42.4% 3FG % 1st Half: 2-9 22.2% 2nd half: 4-10 40.0% Game: 6-19 31.6% FT% 1st Half: 12-12 10.00 2nd half: 13-17 76.5% Game: 25-29 86.2%

Deadball Rebounds 2

Officials: Michael Irving, Ken Ditty, Justin Van Duyne Technical fouls: San Francisco-None. BYU-HAWS, Tyler. Attendance: 15477

Score by periods	1st	2nd	Total
San Francisco	39	60	99
BYU	48	39	87

Last FG - USF 2nd-00:23, BYU 2nd-00:08. Largest lead - USF by 16 2nd-00:45, BYU by 15 2nd-18:13.

Score tied - 4 times. Lead changed - 3 times.

## Official Basketball Box Score -- Game Totals -- Final Statistics Portland vs BYU 02/16/13 7:05 pm at Provo, Utah, Marriott Center

Total 3-Ptr

## Portland 72 • 10-18, 3-10

			Total	J-F U		I/CI	Journ	ius .							
##	Player		FG-FGA	FG-FGA	FT-FTA	Off	Def	Tot	PF	TP	Α	TO	Blk	Stl	Min
00	BAILEY, Kevin	*	3-8	0-2	0-0	1	1	2	3	6	1	2	0	0	19
01	PRESSLEY, Bryce	*	1-4	0-3	0-0	0	3	3	0	2	8	1	0	4	34
12	VAN DER MARS, Thoma	*	7-10	0-0	5-7	1	3	4	3	19	2	2	0	1	22
15	RODGERS, Derrick	*	2-9	0-2	0-0	0	1	1	0	4	5	2	0	1	28
32	NICHOLAS, Ryan	*	3-7	1-1	0-0	0	3	3	3	7	0	1	0	0	26
03	RILEY, Tanner		5-8	4-6	1-2	0	1	1	0	15	2	1	0	0	19
11	EHLERS, Jake		3-4	2-3	0-0	1	3	4	0	8	1	1	0	1	18
14	BARKER, Riley		0-2	0-0	1-2	0	1	1	2	1	0	1	1	0	14
25	AHERN, David		0-0	0-0	0-1	0	0	0	0	0	0	0	0	0	0
45	REINFELDS, Oskars		4-8	2-5	0-2	2	1	3	2	10	3	1	0	0	20
	Team					5	1	6							
	Totals		28-60	9-22	7-14	10	18	28	13	72	22	12	1	7	200

Rehounds

FG % 1st Half: 10-30 33.3% 2nd half: 18-30 60.0% Game: 28-60 46.7% 3FG % 1st Half: 3-11 27.3% 2nd half: 6-11 54.5% Game: 9-22 40.9% FT % 1st Half: 2-5 40.0% 2nd half: 5-9 55.6% Game: 7-14 50.0%

## BYU 86 • 19-8, 9-4

		lotai	3-Ptr		Kei	ooun	as .							
##	Player	FG-FGA	FG-FGA	FT-FTA	Off	Def	Tot	PF	TP	Α	TO	Blk	Stl	Min
00	DAVIES, Brandon *	8-12	0-0	7-8	1	3	4	1	23	5	3	3	0	29
02	CUSICK, Craig *	3-7	3-5	1-2	0	3	3	2	10	7	1	0	0	36
03	HAWS, Tyler *	13-19	1-2	1-2	2	6	8	0	28	3	0	0	2	35
10	CARLINO, Matt *	4-6	1-1	1-1	0	2	2	1	10	7	2	1	2	32
13	ZYLSTRA, Brock *	3-6	1-3	2-2	0	6	6	2	9	0	2	0	1	25
01	DELGADO, Raul	0-1	0-1	0-0	0	0	0	0	0	0	0	0	0	2
05	AMBROSINO, Agustin	0-0	0-0	0-0	0	0	0	3	0	0	0	0	0	1
12	SHARP, Josh	0-1	0-0	0-0	1	0	1	2	0	1	0	0	0	12
20	WINDER, Anson	1-2	0-1	0-0	0	0	0	0	2	3	0	0	0	10
23	CALVERT, Cory	0-1	0-0	0-0	0	0	0	1	0	0	0	0	0	2
33	AUSTIN, Nate	1-1	0-0	0-1	2	0	2	1	2	0	0	0	0	8
44	KAUFUSI, Bronson	1-1	0-0	0-0	1	0	1	1	2	0	0	0	0	8
	Team				0	4	4							
	Totals	34-57	6-13	12-16	7	24	31	14	86	26	8	4	5	200

FG % 1st Half: 17-28 60.7% 2nd half: 17-29 58.6% Game: 34-57 59.6% 3FG % 1st Half: 48-50.0% 2nd half: 2-5 40.0% Game: 34-57 59.6% FT % 1st Half: 8-11 72.7% 2nd half: 4-5 80.0% Game: 12-16 75.0%

Deadball Rebounds 2

Officials: Richard Cartmell, Richard Batsell, James Giron Technical fouls: Portland-None. BYU-None. Attendance: 17009

Score by periods	1st	2nd	Total
Portland	25	47	72
BYLL	46	40	86

Last FG - POR 2nd-00:43, BYU 2nd-02:40. Largest lead - POR None, BYU by 24 2nd-09:17.

## Official Basketball Box Score -- Game Totals -- Final Statistics Utah State vs BYU 02/19/13 7:05 pm at Provo, Utah, Marriott Center

## Utah State 68 • 18-7, 9-5 WAC

		-									5 0 3 0 1 4 2 2 1 0 13 0 4 2 1 11 4 5 1 2 21 5 3 0 1												
			Total	3-Ptr		Rel	oour	ds .															
##	Player		FG-FGA	FG-FGA	FT-FTA	Off	Def	Tot	PF	TP	Α	TO	Blk	Stl	Min								
00	Davis, Marcel	*	2-6	0-3	1-2	0	2	2	4	5	0	3	0	1	34								
01	Clifford, Ben	*	2-3	0-0	0-0	0	2	2	4	4	2	2	1	0	27								
05	Shaw, Jarred	*	6-11	0-0	1-4	0	8	8	5	13	0	4	2	1	28								
15	Jean, Marvin	*	4-11	2-8	1-2	2	2	4	1	11	4	5	1	2	37								
21	Butterfield, Spencer	*	6-16	2-8	7-8	4	10	14	4	21	5	3	0	1	36								
04	Lopez, Matt		0-0	0-0	0-0	0	0	0	1	0	0	0	0	0	0+								
20	Roland, TeNale		1-2	1-2	2-2	1	1	2	4	5	1	1	0	0	13								
25	Stone, Jordan		2-3	0-0	5-9	3	0	3	1	9	2	0	4	0	25								
	Team					3	1	4															
	Totals		23-52	5-21	17-27	13	26	39	24	68	14	18	8	5	200								

FG % 1st Half: 11-25 44.0% 2nd half: 12-27 44.4% Game: 23-52 44.2% 3FG % 1st Half: 2-13 15.4% 2nd half: 3-18 37.5% Game: 5-21 23.8% FT % 1st Half: 8-15 53.3% 2nd half: 9-12 75.0% Game: 17-27 63.0%

## BYU 70 • 20-8, 9-4 WCC

	•		Total	3-Ptr		Rel	our	ıds							
##	Player		FG-FGA	FG-FGA	FT-FTA	Off	Def	Tot	PF	TP	Α	TO	Blk	Stl	Min
00	DAVIES, Brandon	*	2-5	0-0	6-6	0	4	4	4	10	1	3	0	3	24
02	CUSICK, Craig	*	1-7	0-4	2-2	3	2	5	3	4	2	2	0	3	27
03	HAWS, Tyler	*	7-19	1-5	12-14	1	1	2	2	27	0	1	0	3	36
10	CARLINO, Matt	*	3-12	1-7	2-2	0	3	3	3	9	5	2	0	1	32
13	ZYLSTRA, Brock	*	4-6	2-4	0-1	1	2	3	4	10	1	1	0	1	20
01	DELGADO, Raul		0-0	0-0	0-0	0	0	0	2	0	0	0	0	0	2
05	AMBROSINO, Agustin		0-0	0-0	0-0	0	0	0	0	0	0	0	0	0	1
12	SHARP, Josh		0-1	0-0	2-2	1	1	2	1	2	0	1	0	1	13
20	WINDER, Anson		0-0	0-0	4-6	1	3	4	0	4	0	0	0	0	11
23	CALVERT, Cory		1-3	0-1	0-0	0	0	0	1	2	1	1	0	1	8
33	AUSTIN, Nate		0-0	0-0	0-0	2	1	3	4	0	0	1	0	1	11
44	KAUFUSI, Bronson		1-1	0-0	0-0	1	2	3	3	2	0	0	2	0	15
	Team					2	2	4							
	Totals		19-54	4-21	28-33	12	21	33	27	70	10	12	2	14	200

FG % 1st Half: 11-24 45.8% 2nd half: 8-30 26.7% Game: 19-54 35.2% 3FG % 1st Half: 3-11 27.3% 2nd half: 1-10 10.0% Game: 4-21 19.0% FT % 1st Half: 16-20 80.0% 2nd half: 12-13 92.3% Game: 28-33 84.8%

Officials: Larry Spaulding, Eric Curry, Tom O'Neil Technical fouls: Utah State-None. BYU-None. Attendance: 16569

Score by periods	1st	2nd	Total
Utah State	32	36	68
BYU	41	29	70

Last FG - USU 2nd-01:33, BYU 2nd-00:01. Largest lead - USU by 2 1st-18:55, BYU by 11 2nd-19:04.

Off 2nd Fast T/O Chance Break Bench 14 15 6 14 18 12 5 10

Score tied - 3 times. Lead changed - 5 times.

Official Basketball Box Score -- Game Totals -- Final Statistics BYU vs Saint Mary's (CA) 2/21/13 8pm at Moraga, Calif.

## BYU 57 • 20-9, 9-5 WCC

			Total	3-Ptr		Reb	oun	ds .							
##	Player		FG-FGA	FG-FGA	FT-FTA	Off	Def	Tot	PF	TP	Α	TO	Blk	Stl	Min
00	DAVIES, Brandon	f	10-16	0-1	5-7	2	7	9	4	25	4	3	0	1	38
02	CUSICK, Craig	g	1-4	1-2	0-0	0	1	1	5	3	0	0	0	0	16
03	HAWS, Tyler	g	4-10	0-0	4-4	0	6	6	4	12	1	2	0	1	36
10	CARLINO, Matt	g	1-5	0-3	0-2	0	1	1	2	2	2	5	0	0	35
13	ZYLSTRA, Brock	g	2-3	1-2	1-2	0	0	0	2	6	1	0	0	1	25
01	DELGADO, Raul		1-1	1-1	0-0	0	1	1	0	3	0	0	0	0	7
12	SHARP, Josh		0-0	0-0	0-0	0	0	0	1	0	0	1	0	0	1
20	WINDER, Anson		0-0	0-0	0-0	0	0	0	1	0	0	0	0	0	4
23	CALVERT, Cory		0-0	0-0	0-0	0	0	0	0	0	0	1	0	0	3
33	AUSTIN, Nate		2-2	0-0	2-2	1	1	2	3	6	1	2	1	1	25
44	KAUFUSI, Bronson		0-0	0-0	0-2	0	2	2	1	0	0	0	0	0	10
	Team					2	2	4							
	Totals		21-41	3-9	12-19	5	21	26	23	57	9	14	1	4	200

FG % 1st Half: 13-22 59.1% 2nd half: 8-19 42.1% Game: 21-41 51.2% 3FG % 1st Half: 2-5 40.0% 2nd half: 1-4 25.0% Game: 3-9 33.3% FT % 1st Half: 4-6 66.7% 2nd half: 8-13 61.5% Game: 12-19 63.2%

Deadball

## Saint Mary's (CA) 64 • 23-5, 12-2 WCC

			IULai	. J=PU		Rei	Journ	us .							
##	Player		FG-FGA	FG-FGA	FT-FTA	Off	Def	Tot	PF	TP	Α	TO	Blk	Stl	Min
00	WALDOW, Brad	f	3-5	0-0	2-4	4	2	6	4	8	1	0	0	1	25
03	YOUNG, Mitchell	f	1-4	0-0	3-4	1	1	2	1	5	0	0	0	0	13
01	PAGE, Jorden	g	0-2	0-2	0-0	0	1	1	0	0	0	0	0	1	10
04	DELLAVEDOVA, Matthe	g	6-14	3-9	5-6	1	3	4	0	20	4	3	0	1	40
14	HOLT, Stephen	g	2-9	0-6	3-3	2	2	4	2	7	2	1	0	2	38
05	ROWLEY, Kyle		0-1	0-0	0-0	0	1	1	0	0	0	0	0	0	5
12	GIUSTI, Jordan		1-4	0-2	2-2	1	2	3	2	4	2	0	0	2	27
15	LEVESQUE, Beau		4-8	2-3	7-7	1	7	8	4	17	0	2	0	1	30
33	HODGSON, Matt		0-0	0-0	0-0	1	0	1	2	0	0	0	2	0	7
35	WALKER III, James		1-3	1-2	0-0	1	1	2	0	3	0	0	0	0	5
	Team					1	0	1				4			
	Totals		18-50	6-24	22-26	13	20	33	15	64	9	10	2	8	200

FG % 1st Half: 9-26 34.6% 2nd half: 9-24 37.5% Game: 18-50 36.0% 3F6 % 1st Half: 4-14 28.6% 2nd half: 2-10 20.0% Game: 6-24 25.0% FT % 1st Half: 6-9 66.7% 2nd half: 16-17 94.1% Game: 22-26 84.6%

Officials: Michael Reed, Gregory Nixon, Tommy Nunez Technical fouls: BYU-DAVIES, Brandon. Saint Mary's (CA)-WALDOW, Brad; YOUNG, Mitchell.

Attendance: 3500

Score by periods	1st	2nd	Total
BYU	32	25	57
Saint Mary's (CA)	28	36	64

ast FG - BYU 2nd-02:07, SMC 2nd-02:22. argest lead - BYU by 7 1st-14:25, SMC by 7 2nd-00:03.

Points	In Paint	Off T/O	2nd Chance	Fast Break	Bench
BYU	33	9	4	3	9
SMC	16	12	9	0	24

Official Basketball Box Score -- Game Totals -- Final Statistics Gonzaga vs BYU 02/28/13 9:05 pm at Provo, Utah, Marriott Center

## Gonzaga 70 • 28-2, 15-0

				Total	3-Ptr		Rel	ooun	ids							
#	##	Player		FG-FGA	FG-FGA	FT-FTA	Off	Def	Tot	PF	TP	Α	TO	Blk	Stl	Min
0	)4	PANGOS, Kevin	*	2-13	1-12	2-2	1	2	3	3	7	1	0	0	1	35
C	)5	BELL JR., Gary	*	5-10	4-8	1-2	1	1	2	3	15	2	1	0	0	33
1	13	OLYNYK, Kelly	*	7-10	0-1	5-9	1	2	3	3	19	2	2	2	0	35
2	20	HARRIS, Elias	*	3-6	0-1	5-8	1	8	9	2	11	4	2	0	1	26
3	30	HART, Mike	*	0-1	0-1	0-1	2	6	8	2	0	0	2	0	2	28
C	3	DRANGINIS, Kyle		1-1	1-1	0-2	0	0	0	0	3	0	0	0	0	4
1	10	EDI, Guy Landry		0-0	0-0	0-0	0	0	0	0	0	0	0	0	0	1
1	1	STOCKTON, David		1-5	0-3	2-3	0	4	4	2	4	4	0	0	1	16
2	24	KARNOWSKI, Przemek		0-1	0-0	0-2	0	0	0	0	0	0	0	0	0	3
3	35	DOWER, Sam		3-3	0-0	2-2	1	1	2	3	8	1	0	0	0	11
4	13	BARHAM, Drew		0-3	0-3	3-3	0	4	4	0	3	1	0	0	0	8
		Team					3	1	4							
		Totals		22-53	6-30	20-34	10	29	39	18	70	15	7	2	5	200

FG % 1st Half: 10-27 37.0% 2nd half: 12-26 46.2% Game: 22-53 41.5% 3F6 % 1st Half: 3-16 18.8% 2nd half: 3-14 21.4% Game: 62-30 20.0% FT % 1st Half: 12-18 66.7% 2nd half: 8-16 50.0% Game: 20-34 58.8%

## BYU 65 • 20-10.9-6

ъ.	0 05 4 20 20,5 0														
			Total	3-Ptr		Rel	ooun	ds							
##	Player		FG-FGA	FG-FGA	FT-FTA	Off	Def	Tot	PF	TP	Α	TO	Blk	Stl	Min
00	DAVILS, DIANGON	*	4-11	0-0	4-4	2	9	11	4	12	3	2	0	0	29
02	CUSICK, Craig	*	2-6	2-4	4-6	0	4	4	2	10	3	1	0	0	30
03	HAWS, Tyler	*	8-18	0-0	3-5	1	5	6	1	19	0	0	0	0	37
10	CARLINO, Platt	*	3-11	1-3	0-0	1	3	4	1	7	2	2	0	1	23
13	ZILSIKA, DIUCK	*	3-8	3-5	1-2	2	3	5	1	10	2	2	0	0	34
01	DELGADO, Raul		0-1	0-1	0-0	0	2	2	2	0	0	0	0	0	3
05	AMBROSINO, Agustin		0-1	0-1	0-0	0	0	0	1	0	0	0	0	0	3
12	SHARP, Josh		0-0	0-0	0-0	0	0	0	0	0	0	0	0	0	1
20	WINDER, Anson		1-3	0-2	0-0	1	0	1	1	2	2	0	0	0	7
23	CALVERT, Cory		0-1	0-0	0-0	0	0	0	0	0	0	1	0	1	3
33	AUSTIN, Nate		1-2	0-1	0-1	3	0	3	5	2	0	0	0	1	18
42	HARWARD, Ian		0-0	0-0	0-0	1	0	1	0	0	0	0	0	0	2
44	KAUFUSI, Bronson		1-1	0-0	1-4	2	0	2	5	3	1	0	0	1	10
	Team					3	1	4							
	Totals		23-63	6-17	13-22	16	27	43	23	65	13	8	0	4	200

FG % 1st Half: 12-34 35.3% 2nd half: 11-29 37.9% Game: 23-63 36.5% 3FG % 1st Half: 2-9 22.2% 2nd half: 4-8 50.0% Game: 6-17 35.3% FT % 1st Half: 5-11 45.5% 2nd half: 8-11 72.7% Game: 13-22 59.1%

Official Basketball Box Score -- Game Totals -- Final Statistics

San Diego vs BYU 03/08/13 8:30 pm at Orleans Arena (Las Vegas, NV)

Deadball Rebounds

Officials: Michael Greenstein, Michael Irving, Kevin Brill Technical fouls: Gonzaga-None. BYU-None. Attendance: 19731

Score by periods	1st	2nd	Total
Gonzaga	35	35	70
BYU	31	34	65

Off 2nd Fast T/O Chance Break Bench 12 16 4 18 7 19 2 7

Last FG - GON 2nd-00:43, BYU 2nd-02:49. Largest lead - GON by 11 2nd-10:51, BYU None.

Score tied - 1 time. Lead changed - 0 times.

## Official Basketball Box Score -- Game Totals -- Final Statistics BYU vs Loyola Marymount 03/02/13 8:00 p.m. at Los Angeles, CA (Gersten Pavilion)

## BYU 73 • 21-10,10-6 WCC

		lotal	. 3-Ptr		Rel	boun	ıds							
##	Player	FG-FGA	FG-FGA	FT-FTA	Off	Def	Tot	PF	TP	Α	TO	Blk	Stl	Min
00	DAVIES, Brandon	4-6	0-0	3-5	2	6	8	4	11	0	2	0	3	21
02	CUSICK, Craig	1-3	1-1	0-0	2	3	5	2	3	1	1	0	0	28
03	HAWS, Tyler	4-12	2-4	14-14	1	5	6	1	24	0	3	0	0	32
10	CARLINO, Matt	4-6	2-3	1-3	0	3	3	3	11	7	9	0	0	28
13	ZYLSTRA, Brock	3-7	1-5	1-2	1	0	1	2	8	1	2	0	0	27
01	DELGADO, Raul	0-1	0-1	0-0	0	0	0	2	0	0	0	0	0	2
05	AMBROSINO, Agustin	1-2	0-1	1-2	0	3	3	1	3	0	0	0	0	8
12	SHARP, Josh	1-2	0-0	2-2	1	3	4	4	4	1	1	0	1	19
20	WINDER, Anson	0-0	0-0	0-0	0	0	0	1	0	0	1	0	0	2
23	CALVERT, Cory	1-4	0-1	2-2	2	0	2	0	4	0	0	0	0	10
33	AUSTIN, Nate	1-1	0-0	1-2	1	1	2	3	3	0	0	0	1	11
44	KAUFUSI, Bronson	1-3	0-0	0-2	3	3	6	1	2	0	0	0	1	12
	Team				1	2	3							
	Totals	21-47	6-16	25-34	14	29	43	24	73	10	19	0	6	200

FG % 1st Half: 14-31 45.2% 2nd half: 7-16 43.8% Game: 21-47 44.7% 3F6 % 1st Half: 2-9 22.2% 2nd half: 4-7 57.1% Game: 6-16 37.5% FT % 1st Half: 4-5 80.0% 2nd half: 21-29 72.4% Game: 25-34 73.5%

## San Diego 72 • 16-17

			Total	3-Ptr		Re	bour	ıds							
##	Player		FG-FGA	FG-FGA	FT-FTA	Off	Def	Tot	PF	TP	Α	TO	Blk	Stl	Min
05	MANRESA, Chris	f	1-4	0-0	1-4	0	10	10	3	3	2	2	1	0	31
32	RANCIFER, Ken	f	5-9	3-5	2-4	1	2	3	2	15	3	1	0	1	32
40	KRAMER, Dennis	f	0-1	0-0	0-0	0	0	0	2	0	0	0	0	0	7
00	ANDERSON, Chris	9	5-11	2-4	4-4	0	3	3	0	16	6	2	1	2	33
01	DEE, Johnny	9	7-17	3-10	8-11	0	2	2	0	25	1	3	0	2	33
02	DAVIS, Mike		2-3	0-1	2-2	1	1	2	3	6	0	0	0	1	14
20	MILES, Cameron		0-2	0-1	0-0	0	1	1	0	0	2	1	0	1	7
25	FAJEMISIN, Simi		0-1	0-0	0-0	0	3	3	4	0	0	1	0	0	17
31	SINIS, John		0-1	0-0	0-1	1	1	2	1	0	0	1	0	0	7
33	KOK, Jito		3-4	0-0	1-2	4	1	5	3	7	0	1	2	0	19
	Team					1	3	4							
	Totals		23-53	8-21	18-28	8	27	35	18	72	14	12	4	7	200

FG % 1st Half: 13-34 88.2% 2nd half: 10-19 52.6% Game: 23-53 43.4% FG % 1st Half: 4-14 28.6% 2nd half: 4-7 57.1% Game: 8-21 38.1% FT % 1st Half: 5-9 55.6% 2nd half: 13-19 68.4% Game: 18-28 64.3%

## Loyola Marymount 70 • 8-22, 1-15 WCC

		Total	3-Ptr		Rel	bour	ıds							
##	Player	FG-FGA	FG-FGA	FT-FTA	Off	Def	Tot	PF	TP	Α	TO	Blk	Stl	Min
05	HAMILTON, Ashley f	5-14	1-3	7-10	2	4	6	2	18	2	4	0	2	39
15	OSBORNE, Alex f	3-5	0-0	2-2	2	2	4	5	8	0	1	0	2	19
00	WALKER, Taylor g	1-4	1-3	0-0	0	0	0	5	3	0	0	0	0	12
03	IRELAND, Anthony g	9-22	4-10	2-3	0	2	2	2	24	5	2	0	0	38
23	FLINT, Chase g	1-7	0-5	0-0	0	3	3	2	2	5	0	0	4	33
01	ENGLISH, Bruce	0-3	0-1	0-0	0	1	1	0	0	0	1	0	0	12
11	STOVER, Nick	3-3	2-2	0-0	0	0	0	3	8	0	0	0	0	10
21	DREXLER, Adam	1-1	0-0	0-0	0	0	0	1	2	0	0	1	0	9
22	OKONJI, Godwin	0-0	0-0	2-4	4	3	7	5	2	0	0	3	2	15
42	MORNAR, Marin	1-3	1-1	0-0	2	0	2	1	3	0	1	3	0	13
	Team				1	1	2							
	Totals	24-62	9-25	13-19	11	16	27	26	70	12	9	7	10	200

FG % 1st Half: 11-31 35.5% 2nd half: 13-31 41.9% Game: 24-62 38.7% 3FG % 1st Half: 2-11 18.2% 2nd half: 7-14 50.0% Game: 9-25 36.0% FT % 1st Half: 4-8 50.0% 2nd half: 9-11 81.8% Game: 13-19 68.4% Deadball Rebounds 3,1

Officials: Tommy Nunez, Tom Spitznagel, Bruce Hicks Technical fouls: BYU-CUSICK, Craig. Loyola Marymount-HAMILTON, Ashley. Attendance: 1911

Score by periods	1st	2nd	Total
BYU	34	39	73
Loyola Marymount	28	42	70

Last FG - BYU 2nd-02:42, LMU 2nd-00:02. Largest lead - BYU by 15 2nd-05:49, LMU by 6 1st-14:08.

Score tied - 5 times. Lead changed - 2 times.

## BYU 69 • 21-11

		lotai	3-Ptr		. Kei	boun	as							
##	Player	FG-FGA	FG-FGA	FT-FTA	Off	Def	Tot	PF	TP	Α	TO	Blk	Stl	Min
00	DAVIES, Brandon f	7-15	1-1	5-9	0	9	9	2	20	8	3	0	0	38
33	AUSTIN, Nate f	2-6	0-1	2-2	3	1	4	5	6	0	1	0	0	21
03	HAWS, Tyler g	7-13	1-2	5-6	0	1	1	2	20	0	2	0	2	29
10	CARLINO, Matt g		2-5	1-2	1	6	7	0	13	2	4	0	1	34
13	ZYLSTRA, Brock g	2-5	0-2	0-0	0	4	4	5	4	1	1	0	0	28
01	DELGADO, Raul	0-0	0-0	0-0	0	0	0	0	0	0	0	0	0	1
02	CUSICK, Craig	2-3	0-0	0-0	0	1	1	3	4	1	0	0	1	19
05	AMBROSINO, Agustin	0-0	0-0	0-0	0	2	2	0	0	0	0	0	0	8
12	SHARP, Josh	1-1	0-0	0-0	1	0	1	2	2	0	0	0	0	6
20	WINDER, Anson	0-2	0-0	0-0	0	1	1	0	0	0	0	0	0	4
23	CALVERT, Cory	0-1	0-0	0-0	0	1	1	0	0	0	1	0	0	5
44	KAUFUSI, Bronson	0-1	0-0	0-0	0	1	1	2	0	0	1	0	0	7
	Team				4	2	6							
	Totals	26-58	4-11	13-19	9	29	38	21	69	12	13	0	4	200

FG % 1st Half: 11-31 35.5% 2nd half: 15-27 55.6% Game: 26-58 44.8% 3FG % 1st Half: 16- 16.7% 2nd half: 3-5 60.0% Game: 4-11 36.4% FT% 1st Half: 5-8 62.5% 2nd half: 8-11 72.7% Game: 13-19 68.4%

Officials: Tony Padilla, Richard Batsell, James Giron Technical fouls: San Diego-None. BYU-None. Attendance: 7896

Score by periods	1st	2nd	Total
San Diego	35	37	72
BYU	28	41	69

Last FG - USD 2nd-02:12, BYU 2nd-00:08. Largest lead - USD by 11 1st-04:18, BYU by 2 1st-19:47.

Score tied - 7 times. Lead changed - 9 times.

Deadball Rebounds 2

## Official Basketball Box Score -- Game Totals -- Final Statistics Washington vs BYU 03/19/13 7:40 pm at Provo, Utah, Marriott Center

## Washington 79 • 18-16, 9-9

			Total	3-Ptr		Rel	ooun	ids _							
##	Player		FG-FGA	FG-FGA	FT-FTA	Off	Def	Tot	PF	TP	Α	TO	Blk	StI	Min
00	Gaddy, Abdul	*	4-11	1-6	0-0	1	1	2	2	9	9	2	0	2	30
05	N'Diaye, Aziz	*	4-8	0-0	2-2	0	3	3	3	10	1	0	2	2	19
15	Suggs, Scott	*	1-9	1-4	2-2	1	4	5	3	5	0	2	0	2	29
23	Wilcox, C.J.	*	7-18	4-8	2-2	0	1	1	2	20	0	0	2	0	36
40	Kemp, Jr., Shawn	*	7-9	0-0	1-2	3	8	11	2	15	0	0	1	0	32
12	Andrews, Andrew		4-9	2-4	2-3	0	3	3	4	12	4	4	0	1	28
30	Simmons, Desmond		1-3	0-0	4-4	0	2	2	1	6	4	2	0	1	22
33	Jarreau, Jernard		0-0	0-0	2-2	1	0	1	1	2	0	0	0	0	4
	Team					3	3	6							
	Totals		28-67	8-22	15-17	9	25	34	18	79	18	10	5	8	200

FG % 1st Half: 12-32 37.5% 2nd half: 16-35 45.7% Game: 28-67 41.8% 3FG % 1st Half: 6-10 60.0% 2nd half: 2-12 16.7% Game: 8-22 36.4% FT % 1st Half: 5-6 83.3% 2nd half: 10-11 90.9% Game: 15-17 88.2%

Deadball Rebounds

Deadball Rebounds 0

## BYU 90 • 22-11, 10-6

ъ.	0 30 4 22 22, 20 0														
			Total	3-Ptr		Rel	ooun	ds							
##	Player		FG-FGA	FG-FGA	FT-FTA	Off	Def	Tot	PF	TP	Α	то	Blk	Stl	Min
00	DAVIES, Brandon	*	8-16	1-1	5-7	2	7	9	3	22	0	1	2	0	34
03	HAWS, Tyler	*	15-24	1-3	6-6	3	3	6	2	37	3	2	0	1	38
10	CARLINO, Matt	*	5-11	4-8	6-6	1	6	7	2	20	9	5	0	2	28
13	ZYLSTRA, Brock	*	1-4	0-2	2-2	0	4	4	2	4	3	1	0	2	32
33	AUSTIN, Nate	*	1-1	0-0	0-0	0	5	5	4	2	2	0	3	2	33
02	CUSICK, Craig		0-2	0-1	0-0	0	1	1	1	0	1	1	0	0	10
05	AMBROSINO, Agustin		0-2	0-2	0-0	1	0	1	1	0	0	0	0	0	6
20	WINDER, Anson		0-0	0-0	0-0	0	0	0	0	0	0	1	0	0	3
23	CALVERT, Cory		1-6	1-5	2-2	0	4	4	1	5	3	1	0	1	15
44	KAUFUSI, Bronson		0-0	0-0	0-0	0	0	0	1	0	0	0	0	0	1
	Team					5	1	6							
	Totals		31-66	7-22	21-23	12	31	43	17	90	21	12	5	8	200

FG % 1st Half: 10-30 33.3% 2nd half: 21-36 58.3% Game: 31-66 47.0% 3F6 % 1st Half: 2-12 16.7% 2nd half: 5-10 50.0% Game: 7-22 31.8% FT % 1st Half: 11-12 91.7% 2nd half: 10-11 90.9% Game: 21-23 91.3%

Officials: Rick Batsell, Jim Giron, Wilson Holland Technical fouls: Washington-None. BYU-None. Attendance: 7511 NIT First Round

Score by periods	1st	2nd	Total
Washington	35	44	79
BYU	33	57	90

Last FG - WASH 2nd-01:55, BYU 2nd-01:35. Largest lead - WASH by 3 1st-15:59, BYU by 11 2nd-11:07.

Points WASH BYU	In Paint 30 32	Off T/O 11 13	2nd Chance 9 7	Fast Break 2 12	Bench 20 5
-----------------------	-------------------------	------------------------	-------------------------	--------------------------	------------------

Score tied - 7 times. Lead changed - 8 times.

## Official Basketball Box Score -- Game Totals -- Final Statistics Mercer vs BYU 03/25/13 7 pm MDT at Provo, Utah, Marriott Center

## Mercer 71 • 24-12, 14-4

			Total	3-Ptr		Rel	oour	ıds							
##	Player		FG-FGA	FG-FGA	FT-FTA	Off	Def	Tot	PF	TP	Α	TO	Blk	StI	Min
02	SMITH, Travis	*	7-15	4-6	1-1	0	4	4	3	19	2	1	0	0	28
05	THOMAS, Bud	*	3-6	1-3	0-1	2	4	6	4	7	1	1	2	1	32
20	GOLLON, Jakob	*	3-12	0-4	3-4	0	6	6	1	9	9	2	0	0	32
21	HALL, Langston	*	5-10	4-7	1-1	0	1	1	3	15	5	2	0	0	38
52	COURSEY, Daniel	*	5-7	0-0	2-3	3	0	3	4	12	1	4	1	0	21
03	CANEVARI, Kevin		1-1	0-0	0-0	0	0	0	0	2	0	0	0	1	2
14	HALLICE, T.J.		0-0	0-0	0-0	0	2	2	0	0	0	0	0	0	10
15	WHITE, Anthony Jr.		0-2	0-1	0-0	0	0	0	0	0	1	1	1	0	11
22	MOTEN, Darious		0-0	0-0	0-0	0	0	0	0	0	0	0	0	1	1
23	SMITH, Chris		1-4	0-1	0-0	0	0	0	3	2	0	0	0	0	10
25	BROWN, Lawrence		0-0	0-0	0-0	0	0	0	1	0	0	0	0	0	1
45	BROWN, Monty		2-5	0-0	1-4	0	1	1	3	5	0	1	1	0	14
	Team					6	2	8							
	Totals		27-62	9-22	8-14	11	20	31	22	71	19	12	5	3	200

FG % 1st Half: 14-27 51.9% 2nd half: 13-35 37.1% Game: 27-62 43.5% 3FG % 1st Half: 5-8 62.5% 2nd half: 4-14 28.6% Game: 9-22 40.9% FT % 1st Half: 2-5 40.0% 2nd half: 6-9 66.7% Game: 8-14 57.1%

## BYU 90 • 23-11, 10-6

			Total	3-Ptr		Rel	ooun	ds							
##	Player		FG-FGA	FG-FGA	FT-FTA	Off	Def	Tot	PF	TP	Α	TO	Blk	Stl	Min
00	DAVIES, Brandon	*	8-16	0-0	10-11	5	5	10	4	26	3	1	0	2	33
03	HAWS, Tyler	*	8-17	1-3	7-7	0	2	2	1	24	2	1	1	0	37
10	CARLINO, Matt	*	6-13	5-10	1-2	1	5	6	0	18	9	3	0	2	34
13	ZILJIKA, DIOCK	*	4-10	4-8	2-2	2	4	6	4	14	2	0	0	1	30
33	AUSTIN, Nate	*	2-2	0-0	0-0	5	2	7	2	4	1	1	1	0	24
01	DELGADO, Raul		0-0	0-0	0-0	0	0	0	0	0	0	0	0	0	1
02	CUSICK, Craig		0-2	0-1	0-0	0	1	1	2	0	3	1	0	0	17
05	AMBROSINO, Agustin		0-0	0-0	1-2	0	2	2	0	1	0	1	0	0	5
20	WINDER, Anson		0-0	0-0	1-2	0	1	1	0	1	0	0	0	0	3
23	CALVERT, Cory		0-2	0-2	0-3	0	1	1	0	0	1	0	0	0	7
42	HARWARD, Ian		0-0	0-0	0-0	0	0	0	0	0	0	0	0	0	1
44	KAUFUSI, Bronson		1-1	0-0	0-0	1	2	3	2	2	0	0	0	0	8
	Team					3	1	4							
	Totals		29-63	10-24	22-29	17	26	43	15	90	21	8	2	5	200

FG % 1st Half: 14-29 48.3% 2nd half: 15-34 44.1% Game: 29-63 46.0% 3FG % 1st Half: 6-10 60.0% 2nd half: 4-14 28.6% Game: 10-24 41.7% FT % 1st Half: 10-12 83.3% 2nd half: 12-17 70.6% Game: 22-29 75.0%

Officials: K.C. Ely, Shawn Lehigh, Daryl Gelinas Technical fouls: Mercer-None. BYU-None. Attendance: 12929 NIT second rouond

Score by periods	1st	2nd	Total		In	Off	2n
Mercer	35	36	71	Points	Paint	T/O	Chai
BYU	44	46	90	MER BYU	30 26	10 20	23

Last FG - MER 2nd-00:29, BYU 2nd-02:20. Largest lead - MER by 3 1st-19:40, BYU by 21 2nd-00:45. Score tied - 1 time. Lead changed - 1 time.

## Official Basketball Box Score -- Game Totals -- Final Statistics BYU vs Southern Miss 3/27/13 7 p.m. CT at Hattiesburg, Miss. (Reed Green Coliseum)

## BYU 79 • 24-11

			Total	3-Ptr		Rel	ooun	ds							
##	Player		FG-FGA	FG-FGA	FT-FTA	Off	Def	Tot	PF	TP	Α	TO	Blk	Stl	Min
00	DAVIES, Brandon	f	5-13	0-0	2-3	4	9	13	4	12	3	1	0	0	33
33	AUSTIN, Nate	f	2-2	0-0	0-0	2	6	8	4	4	1	1	0	0	25
03	HAWS, Tyler	g	11-22	2-5	1-2	3	2	5	1	25	4	1	0	1	38
10	CARLINO, Matt	g	4-14	4-11	3-4	0	6	6	1	15	9	4	0	1	39
13	ZYLSTRA, Brock	g	7-12	5-9	4-5	2	8	10	3	23	4	0	0	0	37
02	CUSICK, Craig		0-0	0-0	0-0	0	1	1	2	0	1	0	0	1	8
20	WINDER, Anson		0-0	0-0	0-0	0	0	0	1	0	0	1	0	0	2
23	CALVERT, Cory		0-2	0-2	0-0	1	0	1	1	0	2	1	0	0	11
44	KAUFUSI, Bronson		0-0	0-0	0-0	1	1	2	4	0	0	1	1	0	7
	Team					0	1	1							
	Totals		29-65	11-27	10-14	13	34	47	21	79	24	10	1	3	200

FG % 1st Half: 14-33 42.4% 2nd half: 15-32 46.9% Game: 29-65 44.6% 3FG % 1st Half: 7-18 38.9% 2nd half: 4-9 44.4% Game: 11-27 40.7% FT % 1st Half: 5-6 83.3% 2nd half: 5-8 6.25% Game: 10-14 71.4%

## Southern Miss 62 • 27-10

			Total	3-Ptr Rebounds											
##	Player		FG-FGA	FG-FGA	FT-FTA	Off	Def	Tot	PF	TP	Α	TO	Blk	Stl	Min
11	BOARDINGHAM, Daveo	f	5-11	0-0	8-10	2	3	5	1	18	0	0	2	2	25
24	MILLS, Jonathan	f	2-7	0-0	2-6	8	7	15	4	6	1	2	3	0	28
04	DAVIS, Dwayne	g	4-16	0-5	0-1	2	4	6	3	8	1	4	0	0	35
05	WATSON, Neil	g	2-8	1-4	4-5	2	3	5	4	9	6	0	0	1	34
23	BROOKS, Jerrold	g	5-8	2-4	1-1	0	2	2	3	13	1	1	0	2	34
10	JENKINS, Cedric		2-6	1-3	0-0	0	4	4	0	5	0	0	0	1	13
12	McGILL, Rashard		1-7	0-1	1-4	1	2	3	2	3	0	0	0	0	26
15	EDWIN, Deon		0-0	0-0	0-0	0	0	0	0	0	0	0	0	0	1
21	CAREY, Norville		0-0	0-0	0-0	0	1	1	1	0	0	1	0	0	4
	Team					0	0	0							
	Totals		21-63	4-17	16-27	15	26	41	18	62	9	8	5	6	200

FG % 1st Half: 10-30 33.3% 2nd half: 11-33 33.3% Game: 21-63 33.3% 3FG % 1st Half: 3-10 30.0% 2nd half: 1-7 14.3% Game: 4-17 23.5% FT % 1st Half: 6-9 66.7% 2nd half: 10-18 55.6% Game: 16-27 59.3%

Officials: Jamie Luckie, Bryan Kersey, Terry Oglesby Technical fouls: BYU-None. Southern Miss-None. Attendance: 7679

Score by periods	1st	2nd	Total
BYU	40	39	79
Southern Miss	29	33	62

Last FG - BYU 2nd-03:25, USM 2nd-02:17. Largest lead - BYU by 21 2nd-14:22, USM by 5 1st-19:02.

Off 2nd Fast T/O Chance Break Bench 4 19 4 0 9 15 2 8 Points BYU USM

Score tied - 0 times. Lead changed - 1 time.

## 2012-13 SEASON STATISTICS BYU Combined Team Statistics (as of Mar 27, 2013) All games

Overall record: 24-11 Conf: 10-6 Home: 15-3 Away: 7-5 Neutral: 2-3

					Total		3-Poir	nt	F-Thro	w	Rebounds		Rebounds									
##	Player	gp-gs	min	avg	fg-fga	fg%	3fg-fga	3fg%	ft-fta	ft%	off	def	tot	avg	pf	dq	а	to	blk	stl	pts	avg
03	HAWS, Tyler	35-35	1196	34.2	267-556	.480	43-112	.384	178-204	.873	49	112	161	4.6	52	0	71	66	4	45	755	21.6
00	DAVIES, Brandon	35-35	1026	29.3	225-428	.526	5-14	.357	169-246	.687	72	210	282	8.1	107	2	87	89	34	47	624	17.8
10	CARLINO, Matt	35-31	999	28.5	147-357	.412	51-153	.333	51-71	.718	22	100	122	3.5	54	0	166	97	2	64	396	11.3
13	ZYLSTRA, Brock	35-32	895	25.6	94-219	.429	46-126	.365	37-50	.740	22	120	142	4.1	78	2	71	37	4	33	271	7.7
12	SHARP, Josh	32-22	592	18.5	55-97	.567	2-6	.333	28-39	.718	60	64	124	3.9	68	0	21	21	7	13	140	4.4
02	CUSICK, Craig	35-12	680	19.4	45-118	.381	29-72	.403	18-27	.667	9	72	81	2.3	58	1	74	30	0	29	137	3.9
33	AUSTIN, Nate	35-6	592	16.9	49-103	.476	3-15	.200	21-37	.568	70	84	154	4.4	89	5	19	21	21	19	122	3.5
20	WINDER, Anson	31-1	250	8.1	19-50	.380	5-20	.250	21-33	.636	8	24	32	1.0	28	0	16	9	2	13	64	2.1
23	CALVERT, Cory	27-0	200	7.4	18-58	.310	5-27	.185	10-15	.667	5	18	23	0.9	17	0	18	15	0	5	51	1.9
01	DELGADO, Raul	26-0	171	6.6	18-52	.346	8-31	.258	4-5	.800	6	18	24	0.9	28	0	12	8	3	9	48	1.8
05	AMBROSINO, Agustin	31-1	191	6.2	20-52	.385	11-34	.324	5-10	.500	10	33	43	1.4	23	0	8	13	2	3	56	1.8
44	KAUFUSI, Bronson	19-0	119	6.3	9-14	.643	0-0	.000	3-11	.273	15	18	33	1.7	25	1	2	4	4	5	21	1.1
42	HARWARD, lan	22-0	89	4.0	8-24	.333	0-0	.000	6-9	.667	11	10	21	1.0	29	1	1	9	2	3	22	1.0
	Team										61	56	117					2				
	Total	35	7000		974-2128	.458	208-610	.341	551-757	.728	420	939	1359	38.8	656	12	566	421	85	288	2707	77.3
	Opponents	35	7000		846-2012	.420	237-715	.331	497-740	.672	358	868	1226	35.0	652	15	489	486	125	221	2426	69.3
	•																					

TEAM STATISTICS	BYU	OPP		Date	Opponent		Score	Att.
SCORING	2707	2426		11/09/12	TENNESSEE STATE	W	81-66	16283
Points per game	77.3	69.3		11/13/12	GEORGIA STATE	W	80-62	13181
Scoring margin	+8.0	-		11/16/12	vs Florida State	L	70-88	6433
FIELD GOALS-ATT	974-2128	846-2012		11/17/12	vs Notre Dame	L	68-78	5502
Field goal pct	.458	.420		11/21/12	UTSA	W	81-62	16475
3 POINT FG-ATT	208-610	237-715		11/24/12	CAL STATE NORTHRIDGE	W	87-75	20900
3-point FG pct	.341	.331		11/28/12	vs Montana	W	85-60	12378
3-pt FG made per game	5.9	6.8		12/01/12	at Iowa State	L	62-83	13739
FREE THROWS-ATT	551-757	497-740		12/08/12	UTAH	W	61-58	16109
Free throw pct	.728	.672		12/15/12	at Weber State	W	78-68	8695
F-Throws made per game	15.7	14.2		12/18/12	EASTERN NEW MEXICO	W	95-62	15820
REBOUNDS	1359	1226		12/21/12	at Baylor	L	64-79	7239
Rebounds per game	38.8	35.0		12/27/12	NORTHERN ARIZONA	W	84-54	17342
Rebounding margin	+3.8	-		12/29/12	vs Virginia Tech	W	97-71	15684
ASSISTS	566	489	*	01/03/13	LOYOLA MARYMOUNT	W	92-51	18160
Assists per game	16.2	14.0	*	01/05/13	at San Francisco Dons	W	80-76	2123
TURNOVERS	421	486	*	01/10/13	PEPPERDINE	W	76-51	14888
Turnovers per game	12.0	13.9	*	01/12/13	at Santa Clara	W	82-64	2853
Turnover margin	+1.9	<del>-</del>	*	01/16/13	SAINT MARY'S	L	69-70	14857
Assist/turnover ratio	1.3	1.0	*	01/19/13	SAN DIEGO	W	74-57	17281
STEALS	288	221	*	01/24/13	at GONZAGA BULLDOGS	L	63-83	6000
Steals per game	8.2	6.3	*	01/26/13	at Portland	W	85-67	3078
BLOCKS	85	125	*	01/31/13	at Pepperdine	W	63-61	1824
Blocks per game	2.4	3.6	*	02/02/13	SANTA CLARA	W	96-79	17228
ATTENDANCE	287750	109830	*	02/07/13	at San Diego	L	68-74	3296
Home games-Avg/Game	18-15986	12-5161	*	02/09/13	SAN FRANCISCO	L	87-99	15477
Neutral site-Avg/Game	-	5-9579	*	02/16/13	PORTLAND	W	86-72	17009
				02/19/13	UTAH STATE	W	70-68	16569
Score by Periods 1st			*	2/21/13	at Saint Mary's (CA)	L	57-64	3500
BYU 1319			*	02/28/13	GONZAGA	L	65-70	19731
Opponents 1158	1268 2426		*	03/02/13	at Loyola Marymount	W	73-70	1911
				03/08/13	vs San Diego	L	69-72	7896
				03/19/13	WASHINGTON	W	90-79	7511
				03/25/13	MERCER	W	90-71	12929
			!	3/27/13	at Southern Miss	W	79-62	7679

<sup>\* -</sup> Conference game

# 2012-13 SEASON STATISTICS BYU Combined Team Statistics (as of Mar 02, 2013) Conference games

RECORD:	OVERALL	HOME	AWAY	NEUTRAL
ALL GAMES	10-6	5-3	5-3	0-0
CONFERENCE	10-6	5-3	5-3	0-0
NON-CONFERENCE	0-0	0-0	0-0	0-0

					Total		3-Poi	nt	F-Thro	w	Rebounds		Rebounds									
##	Player	gp-gs	min	avg	fg-fga	fg%	3fg-fga	3fg%	ft-fta	ft%	off	def	tot	avg	pf	dq	а	to	blk	stl	pts	avg
03	HAWS, Tyler	16-16	562	35.1	117-247	.474	15-41	.366	80-98	.816	18	55	73	4.6	24	0	24	26	0	18	329	20.6
00	DAVIES, Brandon	16-16	470	29.4	94-186	.505	0-4	.000	65-102	.637	31	95	126	7.9	52	2	35	41	10	21	253	15.8
10	CARLINO, Matt	16-16	505	31.6	82-188	.436	26-71	.366	30-43	.698	8	44	52	3.3	27	0	77	48	2	37	220	13.8
13	ZYLSTRA, Brock	16-16	430	26.9	44-100	.440	20-56	.357	18-25	.720	9	56	65	4.1	33	1	32	21	2	15	126	7.9
02	CUSICK, Craig	16-4	280	17.5	22-43	.512	16-24	.667	9-14	.643	3	28	31	1.9	26	1	30	6	0	8	69	4.3
12	SHARP, Josh	16-11	286	17.9	26-43	.605	2-3	.667	14-19	.737	33	27	60	3.8	32	0	15	9	0	8	68	4.3
20	WINDER, Anson	16-1	160	10.0	17-35	.486	5-14	.357	12-17	.706	6	12	18	1.1	21	0	10	4	1	11	51	3.2
33	AUSTIN, Nate	16-0	281	17.6	20-39	.513	1-8	.125	7-15	.467	29	39	68	4.3	41	2	8	9	10	9	48	3.0
44	KAUFUSI, Bronson	14-0	81	5.8	7-11	.636	0-0	.000	3-11	.273	12	12	24	1.7	13	1	2	2	1	5	17	1.2
05	AMBROSINO, Agustin	14-0	51	3.6	5-13	.385	3-7	.429	3-4	.750	3	11	14	1.0	9	0	1	4	0	1	16	1.1
01	DELGADO, Raul	11-0	39	3.5	3-14	.214	2-12	.167	2-2	1.000	1	3	4	0.4	9	0	1	3	1	1	10	0.9
23	CALVERT, Cory	10-0	44	4.4	3-13	.231	0-5	.000	3-3	1.000	2	2	4	0.4	3	0	3	4	0	1	9	0.9
42	HARWARD, lan	7-0	11	1.6	0-2	.000	0-0	.000	0-0	.000	1	0	1	0.1	6	0	0	0	0	1	0	0.0
	Team										23	22	45					1				
	Total	16	3200		440-934	.471	90-245	.367	246-353	.697	179	406	585	36.6	296	7	238	178	27	136	1216	76.0
	Opponents	16	3200		385-895	.430	122-345	.354	216-327	.661	157	386	543	33.9	293	8	230	215	54	97	1108	69.2

TEAM STATISTICS	BYU	OPP
SCORING	1216	1108
Points per game	76.0	69.2
Scoring margin	+6.8	-
FIELD GOALS-ATT	440-934	385-895
Field goal pct	.471	.430
3 POINT FG-ATT	90-245	122-345
3-point FG pct	.367	.354
3-pt FG made per game	5.6	7.6
FREE THROWS-ATT	246-353	216-327
Free throw pct	.697	.661
F-Throws made per game	15.4	13.5
REBOUNDS	585	543
Rebounds per game	36.6	33.9
Rebounding margin	+2.6	-
ASSISTS	238	230
Assists per game	14.9	14.4
TURNOVERS	178	215
Turnovers per game	11.1	13.4
Turnover margin	+2.3	-
Assist/turnover ratio	1.3	1.1
STEALS	136	97
Steals per game	8.5	6.1
BLOCKS	27	54
Blocks per game	1.7	3.4
ATTENDANCE	134631	24585
Home games-Avg/Game	8-16829	8-3073
Neutral site-Avg/Game	-	0-0

Score by Periods	1st	2nd	Totals
BYU	574	642	1216
Opponents	532	576	1108

_	Date	Opponent		Score	Att.
*	01/03/13	LOYOLA MARYMOUNT	W	92-51	18160
*	01/05/13	at San Francisco Dons	W	80-76	2123
*	01/10/13	PEPPERDINE	W	76-51	14888
*	01/12/13	at Santa Clara	W	82-64	2853
*	01/16/13	SAINT MARY'S	L	69-70	14857
*	01/19/13	SAN DIEGO	W	74-57	17281
*	01/24/13	at GONZAGA BULLDOGS	L	63-83	6000
*	01/26/13	at Portland	W	85-67	3078
*	01/31/13	at Pepperdine	W	63-61	1824
*	02/02/13	SANTA CLARA	W	96-79	17228
*	02/07/13	at San Diego	L	68-74	3296
*	02/09/13	SAN FRANCISCO	L	87-99	15477
*	02/16/13	PORTLAND	W	86-72	17009
*	2/21/13	at Saint Mary's (CA)	L	57-64	3500
*	02/28/13	GONZAGA	L	65-70	19731
*	03/02/13	at Loyola Marymount	W	73-70	1911

<sup>\* -</sup> Conference game

# 2012-13 SEASON STATISTICS BYU Combined Team Statistics (as of Mar 27, 2013) NIT

RECORD:	OVERALL	HOME	AWAY	NEUTRAL
ALL GAMES	3-0	2-0	1-0	0-0
CONFERENCE	0-0	0-0	0-0	0-0
NON-CONFERENCE	3-0	2-0	1-0	0-0

					Tota		3-Poi	nt	F-Thro	ow	Rebounds		Rebounds		Rebounds										
##	Player	gp-gs	min	avg	fg-fga	fg%	3fg-fga	3fg%	ft-fta	ft%	off	def	tot	avg	pf	dq	а	to	blk	stl	pts	avg			
03	HAWS, Tyler	3-3	113	37.7	34-63	.540	4-11	.364	14-15	.933	6	7	13	4.3	4	0	9	4	1	2	86	28.7			
00	DAVIES, Brandon	3-3	100	33.3	21-45	.467	1-1	1.000	17-21	.810	11	21	32	10.7	11	0	6	3	2	2	60	20.0			
10	CARLINO, Matt	3-3	101	33.7	15-38	.395	13-29	.448	10-12	.833	2	17	19	6.3	3	0	27	12	0	5	53	17.7			
13	ZYLSTRA, Brock	3-3	99	33.0	12-26	.462	9-19	.474	8-9	.889	4	16	20	6.7	9	0	9	1	0	3	41	13.7			
33	AUSTIN, Nate	3-3	82	27.3	5-5	1.000	0-0	.000	0-0	.000	7	13	20	6.7	10	0	4	2	4	2	10	3.3			
23	CALVERT, Cory	3-0	33	11.0	1-10	.100	1-9	.111	2-5	.400	1	5	6	2.0	2	0	6	2	0	1	5	1.7			
44	KAUFUSI, Bronson	3-0	16	5.3	1-1	1.000	0-0	.000	0-0	.000	2	3	5	1.7	7	0	0	1	1	0	2	0.7			
05	AMBROSINO, Agustin	2-0	11	5.5	0-2	.000	0-2	.000	1-2	.500	1	2	3	1.5	1	0	0	1	0	0	1	0.5			
20	WINDER, Anson	3-0	8	2.7	0-0	.000	0-0	.000	1-2	.500	0	1	1	0.3	1	0	0	2	0	0	1	0.3			
02	CUSICK, Craig	3-0	35	11.7	0-4	.000	0-2	.000	0-0	.000	0	3	3	1.0	5	0	5	2	0	1	0	0.0			
42	HARWARD, lan	1-0	1	1.0	0-0	.000	0-0	.000	0-0	.000	0	0	0	0.0	0	0	0	0	0	0	0	0.0			
01	DELGADO, Raul	1-0	1	1.0	0-0	.000	0-0	.000	0-0	.000	0	0	0	0.0	0	0	0	0	0	0	0	0.0			
	Team										8	3	11												
	Total	3	600		89-194	.459	28-73	.384	53-66	.803	42	91	133	44.3	53	0	66	30	8	16	259	86.3			
	Opponents	3	600		76-192	.396	21-61	.344	39-58	.672	35	71	106	35.3	58	0	46	30	15	17	212	70.7			

BYU	OPP
259	212
86.3	70.7
+15.7	-
89-194	76-192
.459	.396
28-73	21-61
.384	.344
9.3	7.0
53-66	39-58
.803	.672
17.7	13.0
133	106
44.3	35.3
+9.0	-
66	46
22.0	15.3
30	30
10.0	10.0
+0.0	-
2.2	1.5
16	17
5.3	5.7
8	15
2.7	5.0
20440	7679
2-10220	1-7679
-	0-0
	259 86.3 +15.7 89-194 .459 28-73 .384 9.3 53-66 .803 17.7 133 44.3 +9.0 66 22.0 30 10.0 +0.0 2.2 16 5.3 8 2.7

Score by Periods	1st	2nd	Totals
BYU	117	142	259
Opponents	99	113	212

_	Date	Opponent		Score	Att.
	03/19/13	WASHINGTON	W	90-79	7511
	03/25/13	MERCER	W	90-71	12929
!	3/27/13	at Southern Miss	W	79-62	7679

<sup>\* -</sup> Conference game

# **2013 NATIONAL INVITATION TOURNAMENT®**



© Copyright 2013 NIT, L.L.C.