Brett Pyne, BYU Athletic Communications | O: (801) 422-4912 | C: (801) 367-1631 | brett\_pyne@byu.edu | twitter: @byucougars, facebook.com/byufootball



#### SAN DIEGO STATE (9-3, 7-1) **AZTECS**

Head Coach	Rocky Long
Alma Mater	.New Mexico, 1974
Career Record	80-77 (.510)
Record at SDSU	17-8 (.680)



Kickoff	5 p.m. PT
TVESPN	Carter Blackburn (pxp), Rod Gilmore
	(analyst), Jemele Hill (sideline)

Series Information	
BYU leads	27-7-1
Last Meeting BYU won	in Provo 24-21, 10/9/10,
H/A/N	16-2 11-5-1 0-0

Radio . . . . KSL (1160 AM, 102.7 FM, KSL.com, BYU Radio, (Sirius XM143) - Greg Wrubell (pxp), Marc Lyons (analyst), Nate Meikle (sideline) ESPN Radio . . . . Bill Rosinski (pxp), David Norrie (analyst), Joe Schad (analyst) ...BYUcougars.com



# BYU (7-5) COUGARS

Head Coach	Bronco Mendenhall
Alma Mater	Oregon St., 1988
Career Record	73-29 (.716)
Record at BYU	Same

BYU 20	12 SCHEDULE
--------	-------------

	DIO COLE SCHEDOLE								
Date	Day	Opponent	Time/Result	TV					
8/30	Thú	Washington State	W, 30-6	ESPN					
9/8	Sat	Weber Štate	W, 45-13	BYUtv					
9/15	Sat	at Utah	L, 24-21	ESPN2					
9/20	Thu	at Boise State	L, 7-6	ESPN					
9/28	Fri	Hawai'i	W, 47-0	ESPN					
10/5	Fri	Utah State	W, 6-3	ESPN					
10/13	Sat	Oregon State	L, 42-24	ABC					
10/20	Sat	at Notre Dame	L, 17-14	NBC					
10/27	Sat	at Georgia Tech	W, 41-17	FSN					
11/10	Sat	Idaho	W, 52-13	ESPNU					
11/17	Sat	at San Jose State	L, 20-14	ESPN2					
11/24		at New Mexico State	W, 50-14	ESPN3					
12/20	Thu	Poinsettia Bowl vs. SDSL	J 5:00 p.m.	ESPN					
All time	es loc	al to site							

#### **ALL-AMERICA HONORS**

P Riley Stephenson CBSSports.com 2nd Team

Associated Press 2nd Team SI.com 2nd Team Phil Steele 3rd Team

LB Kyle Van Noy

CBSSports.com 2nd Team Associated Press 3rd Team SI.com Honorable Mention Phil Steele 3rd Team

WR Cody Hoffman Sl.com Honorable Mention

DE Ezekiel Ansah

Pro Football Weekly Honorable Mention

#### **TEAM COMPARISON**

BYU	CATEGORY	SDSU		
29.2	Scoring Offense	35.1		
14.7	Scoring Defense	24.5		
23.6	First Downs	22.1		
161.6	Rushing Off.	229.2		
84.2	Rushing Def.	140.2		
247.5	Passing Off.	178.6		
182.1	Passing Def.	234.8		
409.1	Total Offense	407.8		
266.3	Total Defense	375.1		
23.8	Kickoff Return	24.4		
8.9	Punt Return	7.6		
56.4	Penalties (YPG)	49.4		
42.2	Net Punting	36.9		
32:18	Time of Poss.	30:56		
45.1%	3rd Down %	49.4%		
71.4%	4th Down %	66.7%		
31-209	Sacks-Yards	30-200		
28-185	Sacks Allowed	32-191		
80.0% (48-60)	Blue Zone %	89.6% (43-48)		
61.5% (16-26)	Opp. Blue Zone %	80.0% (32-40)		

#### **BYU VS. SAN DIEGO STATE STORYLINES**

- This is 36th meeting between former conference foes BYU and San Diego State. The Cougars hold a 27-7-1 advantage over the Aztecs. BYU won the last meeting, a 24-21 thriller in Provo in 2010 and also won the last trip to San Diego 38-28. In the 35 previous matchups the Cougars have outscored the Aztecs by an average of 33.5-19.3. In 2005, Bronco Mendenhall's first year, San Diego State won 31-10 in San Diego and since BYU has won five in a row against SDSU. Mendenhall is 5-1 vs. the Aztecs.
- BYU is playing in its eighth consecutive bowl game, the longest streak since a string of 17 straight from 1978-94. The Cougars have the opportunity to extend their bowl win streak to four, building on their current school record of three. BYU has won five of its last six bowl games. San Diego State is heading to a program-best third consecutive bowl game and eighth overall.
- Head coach Bronco Mendenhall and SDSU head coach Rocky Long go way back. Mendenhall served as Long's defensive coordinator when Long was head coach at New Mexico from 1998-2002. He also worked with Long at Oregon State in 1995 as a defensive line coach when Long was the Beavers' defensive coordinator.
- · While this is the first Poinsettia Bowl for BYU, the Cougars have a rich bowl history in San Diego. BYU has played in 11 Holiday Bowls in San Diego, more than any other team. The Cougars won four of them and tied for another. Among the great BYU wins was the 1980 game, nicknamed the Miracle Bowl. Jim McMahon led the team from down 20 points with four minutes left in the game to win 46-45 over SMU.
- San Diego State features the No. 16 rushing offense, pitted against BYU's No. 2 rushing defense. The Aztecs average 229.2 yards per game while the Cougars allow just 84.3 yards per game. SDSU ranks No. 28 in scoring offense at 35.1 points per game while BYU yields just 14.7 points, No. 5 nationally.

#### BYU PROJECTED DEPTH CHART

	OFFENSE					DEFENSE					
QB	13 7	Riley Nelson James Lark	6-0 6-2	199 200	Sr. Sr.	LE	47 90	Ezekiel Ansah Bronson Kaufusi	6-6 6-7	270 260	Sr. Fr.
RB	21 27	Jamaal Williams David Foote	6-0 5-11	190 200	Fr. Sr.	NT	98 93	Romney Fuga Simote Vea	6-2 5-11	318 270	Sr. Sr.
SLO	T 12 27	JD Falslev David Foote	5-8 5-11	184 200	Jr. Sr.	RE	52 50	Russell Tialavea Remington Peck	6-3 6-4	265 236	Sr. Fr.
WR	2 10	Cody Hoffman Mitch Mathews	6-4 6-6	215 213	Jr. Fr.	SLB	2 5	Spencer Hadley Alani Fua	6-1 6-5	227 215	Jr. So.
WR	1 17	Ross Apo Skyler Ridley	6-3 6-0	207 182	So. Jr.	MLB	4 41	Uona Kaveinga Uani 'Unga	5-11 6-1	233 233	Sr. Jr.
TE	82 84	Kaneakua Friel Devin Mahina	6-5 6-6	250 247	Jr. So.	BLB	44 22	Brandon Ogletree Manoa Pikula	5-11 6-1	228 235	Sr. Fr.
LT	72 77	Ryker Mathews Michael Yeck	6-6 6-8	292 288	Fr. So.	WLB	3 56	Kyle Van Noy Jherremya Leuta-Douyere	6-3 6-0	235 236	Jr. Fr.
LG	73 71	Solomone Kafu Tui Crichton	6-2 6-3	305 343	So. Fr.	FC	6 16	Jordan Johnson Adam Hogan	5-10 5-11	185 180	So. Jr.
С	76 54	Braden Hansen Blair Tushaus	6-6 6-2	307 270	Sr. So.	BC	7 26	Preston Hadley Robbie Buckner	6-0 5-10	200 176	Sr. Sr.
RG	79 74	Manaaki Vaitai Brock Stringham	6-3 6-6	317 290	Jr. So.	KAT	9 17	Daniel Sorensen Matt Hadley	6-2 6-0	206 191	Jr. Fr.
RT	75 73	Braden Brown Solomone Kafu	6-6 6-2	300 305	Sr. So.	FS	20 17	Craig Bills Matt Hadley	6-2 6-0	209 191	So. Fr
K P DS H	37 99 96 12	SPECIAL TEAI Justin Sorensen Riley Stephenson Reed Hornung JD Falslev	MS 6-1 6-0 6-2 5-8	232 205 249 184	Jr. Sr. Sr. Jr.	PR KR	12 12 27	SPECIAL TEAN JD Falslev JD Falslev David Foote	MS 5-8 5-8 5-11	184 184 200	Jr. Jr. Sr.

2012 BYU FOOTBALL MEDIA INFORMATION

#### **FOOTBALL CONTACTS**

Football SIDBrett Pyne
Office
Cell
Email brett_pyne@byu.edu
Assistant SID Kenny Cox
Office
Cell801-473-7434
Email cougarpr@byu.edu
Assistant SID Whitney Weekes
Office
Cell
Email footballpr@byu.edu
Assoc. AD/Communications
Office
Email duff_tittle@byu.edu
Media Relations Main Office 801-422-8948
Media Relations Fax
LaVell Edwards Stadium Press Box 801-422-2609
Website www.byucougars.com
Twitter
Facebook facebook.com/byufootball
Address 30 Smith Fieldhouse, Provo, UT 84602

#### **2012 OUICK FACTS**

Ente Anter Lyc 12
Location Provo, Utah 84602
Elevation
Enrollment
FoundedOctober 15, 1875
Owned LDS Church
Nickname
MascotCosmo the Cougar
Colors Dark Blue and White
Stadium LaVell Edwards Stadium
SurfaceNatural Grass
BYU President Cecil O. Samuelson (Utah, 1970)
Athletics Director Tom Holmoe (BYU, 1983)
Head Coach/DC . Bronco Mendenhall (Oreg. St., '88)
Seasons entering 8th yr.
Career Record
Record at BYU
Defenseive Set
Offensive Set
2011 Record
Final National Ranking
Offensive Starters Returning/Lost7/4
Other Offensive Returners with Starting Exp 6
Defensive Starters Returning/Lost 7/4
Other Defensive Returners with Starting Exp6
Letterwinners Returning/Lost 50/29
Offensive Letterwinners Returning/Lost 23/16
Defensive Letterwinners Returning/Lost 27/13
Specialists Letterwinners Returning/Lost
National Championships
Bowl Appearances
Bowl Record
Bowl Record under Mendenhall
Last Bowl Appearance 2011 Armed Forces Bow
Last Bowl Victory
Bowl Appearance Streak
Bowl Win Streak
First Year of Football
All-time Record
All-time Home Record
All-time Road Record
All-time Neutral Record
All-time Independent Record
Stadium Record

#### MEDIA AVAILABILITY AND POLICY

#### WEEKLY GAME NOTES

Thank you for your coverage of BYU Football for the 2012 season. These game notes have been designed to provide local, regional and national media with useful information about the BYU football program, specific to this week's game. Additional information on BYU's history and tradition, along with much more in-depth team information can be found in your copy of the 2012 BYU Football Almanac. You can also find more information at byucougars.com. Should you need additional information such as photographs, video or additional almanacs, please contact the BYU Athletic Communications office at (801) 422-8948.

#### BYUty PREGAME AND POSTGAME SHOWS

Watch the football pregame and postgame shows before every kickoff and after the game on BYUtv and BYUtvsports.com. Also tune into BYUtv and BYUtvsports.com for complete replays of every home game.

#### BYUCOUGARS.COM

Please visit byucougars.com for press releases, updated player and coach bios, statistics, game notes, press conference transcripts and schedules. With one of the best video players of any collegiate athletics website in the country, numerous videos of highlights, interviews and features are posted daily. The 2012 BYU Football Almanac is also available online in PDF and HTML at ww.byucougars.com/almanac/m-football/2012.

#### PRACTICES AND MEDIA AVAILABILITY

Members of the media will be invited in to conduct interviews at the conclusion of practice. Please give at least 24 hours notice with special requests. (PLEASE NOTE THE CALENDAR BELOW FOR MEDIA AVAILABILITY FOR THE WEEK OF POINSETTIA BOWL)

#### ATHLETIC STAFF INTERVIEWS

Interview requests for director of athletics Tom Holmoe or any other member of the athletic administration should be directed to associate director of athletics Duff Tittle. Duff can be contacted at duff\_tittle@byu.edu or at (801) 422-4910.

#### POSTGAME MEDIA AVAILABILITY

A postgame press conference will be conducted in the LaVell Edwards Stadium press room, located on the southeast end of the stadium next to the BYU locker room. At the descretion of the visiting team, opponent interviews will be conducted in the Blue Zone, near the opponent's locker room located on northwest end of the stadium. Coach Mendenhall and select players will be available following the NCAA mandatory cooling off period. Members of the media are invited to move from the press box down to the field and to the press room four minutes prior to the ending of the game. A direct video feed will also be sent to the press box from the BYU postgame press conference. A basic transcript of Mendenhall's comments from the postgame press conference will be provided. For road games, BYU will conduct interviews outside the locker room or in a location designated by the host school.

#### POLICY REMINDERS

Other than during the recognized interview time after practice sessions, press conferences and other organized media availability, interviews and information inquiries must be initiated and arranged through the Athletic Communications office prior to being conducted. Media members should not contact directly BYU players, coaches, support staff or other athletic department personnel for any reason. Some players may not be available at every practice depending on circumstances such as classes, exams or other obligations.

We support and maintain the philosophy that reports submitted via blog, Twitter or any other form of social media or mass communication should maintain the same standards of professional conduct, judgment and ethics as would any reports broadcast or published by your organization under the scrutiny of standard professional editorial guidelines and principles. We request your cooperation in our efforts to maintain a professional environment.

#### BYU MEDIA AVAILABILITY/SCHEDULE OF EVENTS (subject to change) - POINSETTIA BOWL

# MON 12/17 11:20 a.m. - 12:50 p.m. Practice at Helix High School Cameras (still and video) are permitted to shoot first 10 minutes of practice only. Practice is closed to the media. Players and coaches will be available for brief interviews following practice

2:40 p.m. **Team day at Sea World**Staged photo opportunities upon arrival at the park.

Bowl and park officials will escort to site.

# TUE 12/18 11:20 a.m. - 12:50 p.m. Practice at Helix High School Cameras (still and video) are permitted to shoot first 10 minutes of practice only. Practice is closed to the media. Players and coaches will be available for brief interviews following practice

2:40 p.m.
Team day at SD Zoo
Staged photo opportunities upon arrival at the park.
Bowl and park
officials will escort to site.
4 p.m. - 5:15 p.m.

Make-A-Wish Reception with select players and Coach Mendenhall Omni Hotel (Gallery 3) 6 p.m. - 7 p.m. Poinsettia Bowl

Poinsettia Bowl Gaslamp March 5th Avenue, Downtown San Diego

# WED 12/19

10:30 a.m. Press Conference (Head coaches) Omni Hotel 12:00 p.m.

12:00 p.m. Landmark Aviation Team Luncheon USS Midway Museum (marching bands at 11 a.m.)

# **THU 12/20**No pregame media availability

5 p.m. kickoff San Diego County Credit Union Poinsettia Bowl BYU vs. SDSU Qualcomm Stadium (Press box opens at 1:30 p.m.)

LAST GAME/OPPONENT OUTLOOK 2012 BYU FOOTBALL

#### LARK TO HOFFMAN TOUCHDOWN COMBO LEADS 50-14 ROMP OF AGGIES

LAS CRUCES, N.M. - Junior Cody Hoffman grabbed a BYU-record five touchdown receptions and senior James Lark tossed six touchdown passes in first career start to help power BYU over New Mexico State, 50-14, Saturday at Aggie Memorial Stadium.

Hoffman pulled down 12 catches for a career-best 182 yards to push him to 1,134 receiving yards and 11 touchdowns on the season.

Senior quarterback James Lark completed 34 of 50 pass attempts for 384 yards and six touchdowns in his first career start. Lark's 384 yards are the most by a BYU quarterback in their first career start. He is the 10th BYU signal-caller to toss at least six touchdown passes in a game.

Freshman running back Jamaal Williams led the ground-attack with 62 yards on 19 carries to become the alltime rushing yardage leader for a BYU true freshman with 744 yards this season.

The Cougars (7-5) outgained the Aggies (1-10) 520 yards and held New Mexico State to just 187 yards, including only 29 rushing yards in the 2012 regular season finale.

Senior Brandon Ogletree led the defense with 10 total tackles and three tackles for loss. Junior Kyle Van Nov contributed a career-high three sacks and five total tackles while freshman Bronson Kaufusi added another three tackles for loss and five total tackles.

#### OPPONENT OUTLOOK

#### SAN DIEGO STATE'S LAST GAME

LARAMIE, Wyo. (AP) - San Diego State ground out a win, a couple of team records and a conference championship on Saturday.

Adam Muema rushed for a career-high 255 yards and four touchdowns in leading the Aztecs past Wyoming 42-28.

Adam Dingwell added two touchdown passes as San Diego State secured at least a share of the Mountain West Conference title, which is its first Mountain West title, 19th title overall and first title since 1998.

The Aztecs (9-3, 7-1 Mountain West) also won their seventh consecutive game--their first single-season seven-game winning streak since 1981-- and posted their first nine-win regular season since 1977.

San Diego State gained 564 yards total offense, including 400 on the ground. The 400 yards rushing is the second most in Aztecs history after the 430 gained in 1991 against Pacific.

The team ends the regular season with a school Division I record 2,750 rushing yards, exceeding the 2,476 yards set by the 1991 team when Marshall Faulk was a freshman.

"Anytime you win a conference championship, espe-



cially when it's been so long since San Diego State has won one, and they've never won a Mountain West Conference one and been in the league a long time, that makes it pretty sweet," Aztecs coach Rocky Long said.

Wyoming (4-8, 3-5) saw its three-game win streak stopped.

didn't do a good job of tackling," Cowboys coach Dave Christensen said.

for 260 yards and two TDs, despite being sacked six times. Smith also rushed for 35 yards and two

Robert Herron caught nine of Smith's passes for 187 yards and hauled in both TDs--one for 70 yards and the other 42 yards.

#### **NOTES FROM BYU'S LAST GAME**

- Cody Hoffman had a career day, catching 12 passes for 182 yards and a BYU single-game record with five touchdowns. His 182 receiving yards are a career best and his 12 receptions was one shy of his career best. It was his seventh 100yard game of the year and 13th of his career.
- James Lark got his first start in the last regular season game of his career. Lark connected on 21 of 25 passes for 184 yards and three touchdowns in just the first half. He kept up the pace in the second half and finished the game 34 of 50 for 384 yards and six touchdowns. His six touchdowns are one shy of the BYU single-game record. Lark is the 10th BYU quarterback to throw for six touchdowns in a game. (Sheide, Nielsen, Wilson, McMahon, Young, Bosco, Detmer, Sarkisian, Hall). His 384 yards are the most by a BYU quarterback making his first start.
- Wide receiver Cody Hoffman kept his streak alive, now catching at least one pass in 31 straight games and 37 of 38 career games.
- With 12 receptions, Hoffman passed Margin Hooks with 193 career receptions for No. 4 in school history. Also, with another 182 receiving yards, Hoffman moved ahead of Phil Odle for No. 6 in career receiving yards at 2,604 yards. Hoffman's five touchdowns give him 28 career receiving touchdowns, No. 3 in school history and just two shy of No. 1 Austin Collie.
- Junior linebacker Kyle Van Noy notched a career-best three sacks in the game. He now has 11.5 on the year. Senior Brandon Ogletree rallies for 10 tackles and 1.5 tackles for loss. Freshman Bronson Kaufusi recorded 2.0 tackles for loss, including 1.5 sacks.
- Jamaal Williams rushed for 62 yards in the game, moving him ahead of Ronney Jenkins (733) for most rushing yards by a true freshman at BYU with 744 yards this season. Williams is tied Jenkins for the most rushing touchdowns by a true freshman running back at BYU with 11.

#### Date Day "They do a good job of running the football, and we 9/1 Sat 9/8 Sat Army 9/15 Sat 9/22 Sat The Cowboys were led by Brett Smith who passed 9/29 Sat 10/6 Sat

#4 | ADAM MUEMA | RB | 5-10 | 205 | SO. | COVINA, CALIF. | CHARTER OAK HS

GP	ATT	YDS	Y/A	LNG	TD	REC	YDS	Y/R	LNG	TD
12	2111	1355	6.4	83	16	8	113	14.1	32	1

#6 | ADAM DINGWELL | QB | 6-4 | 210 | SO. | ROCKWALL, TEXAS | ROCKWALL HS

GP	EFFIC	COMP	ATT	YDS	Y/A	PCT	LNG	INT	TD	ATT	YDS	Y/A	LNG	TD
12	135.81	71	115	795	6.9	61.7	52	4	8	35	96	2.7	22	1

#88 | GAVIN ESCOBAR | TE | 6-6 | 210 | FR. | RANCHO SANTA MARGARITA, CALIF. | S.M. CATHOLIC HS

GP	REC	YDS	Y/R	LNG	TD
12	41	519	12.7	52	6

#2 | LEON MCFADDEN | DB | 5-10 | 190 | SR. | INGLEWOOD, CALIF. | ST. JOHN BOSCO HS

GP	S0L0	AST	TOT	TFL/Y	SACK	YDS	INT	YDS	FF	FR	FRYD	QBH	PBU	BLKD
12	45	14	59	2.0/4	0	0	3	124	0	0	0	0	10	0

#### **SDSU 2012 SCHEDULE** Opponent Time/Result at Washington L. 21-12

W, 42-7 North Dakota W, 49-41 San Jose State L, 38-34 at Fresno State L. 52-40 W, 52-14 Hawaii 10/13 Sat Colorado State W, 38-14 10/20 Sat at Nevada W, 39-38/OT 10/27 Sat LINI V W 24-13 11/3 Sat at Boise State W. 21-19 11/10 Sat Air Force W. 28-9 11/24 Sat at Wyoming W, 42-28

all times local to site

## SDSU IN THE NCAA (as of 12/4)

Total Offense
Passing Offense
Passing Efficiency144.03 (36)
Rushing Offense
Scoring Offense
First Downs
Third Down Conversions 49.4 (10)
Rushing Defense
Pass Defense
Pass Efficiency Defense 135.74 (74)
Total Defense
Scoring Defense
Net Punting
Kickoff Returns
Turnover Margin
Sacks2.50 (29)
Tackles for loss

2012 BYU FOOTBALL TEAM NOTES

#### **INDEPENDENCE: YEAR TWO**

In 2012, BYU builds on its 10-3 2011 campaign with a more challenging schedule, featuring a road game at fellow independent Notre Dame along with three teams from the Pac-12 and matchups against the ACC, WAC and MW. BYU has had five games on ESPN, two on ESPN2 and others on ABC, NBC, ESPNU, ESPN3, The Fox Sports Network and BYUtv. The Cougars have future games scheduled with Wisconsin, Michigan, West Virginia, Nebraska, Notre Dame, Cincinnati, Virginia, East Carolina, Georgia Tech, Texas, UCF, Houston, Washington State, Boise State, Middle Tennessee State, Utah State, Utah, UNLV, Southern Miss and Hawai'i.

#### **FLAG BEARERS**

BYU has a tradition of selecting a player before each game to run the team flag and alumni flag. The team selects a former Cougar to carry out the alumni flag, along with the chosen current player who runs out with the current team flag. The team flag has been signed by each member of the team, while the alumni flag has been signed by former BYU payers. In 2011, the team added a special teams flag, donned by a vintage BYU logo adopted by the special teams, following the same protocol as the team flag with an exemplary special teams player being chosen to carry it each week.

tourno playor be	aris player being chosen to early it each week.											
Game	Team Flag	Special Teams Flag	Alumni Flag									
WSU	Walter Kahaiali'i (OL)	Spencer Hadley (LB)	Itula Mili (TE, 1991, 94-96)									
Weber State	Daniel Sorensen (DB)	Ezekiel Ansah (LB/DL)	Brian McDonald (RB, 2000-01)									
at Utah	Braden Hansen (OL)	Daniel Sorensen (DB)	Fui Vakapuna (RB, 02-03, 06-08)									
at Boise State	Romney Fuga (DL)	Mike Hague (DB)	Spencer Nead (TE, 2001-02)									
Hawai'i	Braden Brown (OL)	Craig Bills (DB)	Hema Heimuli (RB, (1991-95)									
Utah State	Uona Kaveinga (LB)	Riley Stephenson (P)	Paul Walkenhorst (LB 2000-05)									
Oregon State	James Lark (QB)	Alex Kuresa (WR/QB)	Stan Raass (LB, 1994-95)									
at Notre Dame	Simote Vea (DL)	Matt Hadley (DB)	John Borgia (OL, 1984-87)									
at Georgia Tech	Iona Pritchard (RB)	Zed Mendenhall (RB)	Nathan Gibbs (OL, 1989, 91-94)									
Idaho	Romney Fuga (DL)	JD Falslev (KR/PR)	Bobby Roberts (DB, 1965-67)									
San Jose State	Devin Mahina (TE)	Simote Vea (DL)	Chris Farasopoulos (KR/PR, 1968-70)									
New Mexico St.	Uona Kaveinga (LB)	Lene Lesatele (LB)	Micah Alba (DB, 2001-04)									

#### **TEAM CAPTAINS**

Selected by their peers, quarterback Riley Nelson, linebacker Brandon Ogletree and running back David Foote have been named as team captains for the 2012 season. The three seniors are all new captains for the 2012 season. Nelson will serve as the offense's captain, Ogletree for the defense and Foote for special teams. Nelson has 2,194 total yards of offense and has accounted for 14 touchdowns this year. Ogletree has 92 total tackles to lead the team. Foote has 39 rushes for 190 yards and also has seven tackles on special teams, blocked a punt and has two kick returns for 35 yards.

#### LAVELL EDWARDS STADIUM

LaVell Edwards Stadium with its 63,470-seat capacity is home to BYU football. Originally Cougar Stadium, it was built in 1964 and seated 45,000. It was expanded in 1982 to seat 65,000 permanent seats before official capacity became 64,045 after refurbishing the middle of the east section. The capacity now sits at 63,470 due to accomodations for wheelchair access. For the 2012 season the stadium featured new video walls and LED ribbons on the north and south end zone stands. BYU's 2012 average attendance of 61,161 ranks No. 3 in the West behind only USC (87,945) and UCLA (68,481).

Stadium record: 216-66 (.766) 2012 stadium record: 5-1 (.833) Under Mendenhall: 41-8 (.856)

#### **MISSIONS**

Brigham Young University is owned and operated by The Church of Jesus Christ of Latter-day Saints. The missionary emphasis of the Church is perhaps one of its most recognized characteristics.

Since the organization of the Church in 1830, over one million missionaries have served. The Church operates 347 missions around the world in 145 nations speaking 164 languages. More than 53,000 missionaries representing the Church are serving proselytizing missions in 330 missions around the world. Seventy-five percent of the Church's proselytizing missionaries are young men between the ages of 18 and 25. A substantial number of young women and older couples also serve proselytizing missions. Missionaries work long hours—seven days a week for two years or 18 months for women and couples—teaching the Gospel of Jesus Christ and participating in community service.

There are currently 38 missionaries from the football team serving in 17 different countries. Members of the current team cover six of the seven continents around the globe and speak six different languages.

#### **FIRESIDES**

The BYU football team participates in hour-long devotionals prior to eight games this season. These devotionals are referred to as "firesides" and are intended to help players, coaches and those who attend strengthen or gain a knowledge of our purpose here on earth. Firesides typically include a musical number from members of the team and talks from selected players, along with Holly and Bronco Mendenhall.

Date

Time

Game

Location

Wed, Dec. 19 7 p.m. Poinsettia Bowl vs. SDSU San Diego North Stake Center

#### **FBS INDEPENDENT PLAYERS OF THE WEEK**

WEEK OF	OFFENSE	DEFENSE	SPECIAL TEAMS
9/3	BYU QB Nelson/TE Friel	Notre Dame LB Manti Te'o	BYU P/K Riley Stephenson
9/10	Notre Dame QB Everett Golson	Notre Dame DB Bennett Jackson	BYU P/K Riley Stephenson
9/17	Army RB Larry Dixon	Notre Dame LB Manti Te'o	Notre Dame P Ben Turk
9/24	Army RB Raymond Maples	Notre Dame LB Manti Te'o	BYU P/K Riley Stephenson
10/1	BYU QB Taysom Hill	BYU CB Preston Hadley	Navy P Pablo Beltran
10/8	Army QB Trent Steelman	Navy LB Matt Warrick	Navy K Nick Sloan
10/15	Navy QB Keenan Reynolds	Notre Dame S Matthias Farley	Notre Dame P/K Kyle Brindza
10/22	Notre Dame RB Theo Riddick	Notre Dame LB Manti Te'o	BYU P/K Riley Stephenson
10/29	Notre Dame QB Everett Golson	Notre Dame LB Manti Te'o	Notre Dame P/K Kyle Brindza
11/5	Notre Dame QB Everett Golson	Army LB Geoffrey Bacon	
11/12	BYU WR Cody Hoffman	Notre Dame LB Prince Shembo	BYU K Justin Sorensen
11/19	Notre Dame QB Everett Golson	Navy CB Kwazel Bertrand	BYU P/K Riley Stephenson
12/10	Notre Dame RB Theo Riddick	Navy LB Keegan Wetzel	Notre Dame P/K Kyle Brindza

WEEKLY NATIONAL RANKINGS										
BC6	S Standings									
1 Notre Dame	12-0	0070								
Notre Dame		.9978								
2. Alabama	12-1	.9441								
3. Florida	11-1	.8984								
4. Oregon	11-1	.8621								
5. Kansas State	11-1	.8226								
		.0220								
6. Stanford	11-2	.7683								
7. Georgia	11-2	.7583								
8. LSU	10-2	.7511								
9. Texas A&M	10-2	.6756								
10 Courth Carolina	10-2	.6604								
10. South Carolina 11. Oklahoma	10-2	.0004								
11. Oklanoma	10-2	.6502								
<ol><li>Florida State</li></ol>	11-2	.5047								
13. Oregon State	9-3	.4716								
14. Clemson 15. Northern Illinois	10-2	.4693								
15 Northern Illinois	12-1	.3276								
16. Nebraska	10-3	.3264								
10. Nebraska										
17. UCLA	9-4	.2872								
18. Michigan	8-4	.2537								
19. Boise State	10-2	.2513								
18. Michigan 19. Boise State 20. Northwestern	9-3	.2327								
21 Louisvillo	10-2	.1808								
21. Louisville		.1000								
22. Utah State	10-2	.1787								
23. lexas	8-4	.1519								
24. San Jose State	10-2	.1346								
25. Kent State	11-2	.0772								
20. None State	11.2	.0112								
Associat	ed Press Top	25								
1 Notre Dame (60)	12-0	1500								
0. Alabama	12-0									
2. Alabama	12-1 12-0	1424								
1. Notre Dame (60) 2. Alabama 3. Ohio State	12-0	1302								
4. Florida	11-1	1279								
5. Oregon	11-1	1250								
6. Georgia	11-2	1213								
7 Kanaga Stata	11-1									
7. Kansas State	11-1	1129								
8. Stanford 9. LSU	11-2	1094								
9. LSU	10-2	1051								
10. Texas A&M	10-2	1025								
11. South Carolina	10-2	907								
12 Oklahama	10-2	851								
12. Oklahoma 13. Florida State	10-2									
13. Florida State	11-2	789								
14. Clemson	10-2	691								
15. Oregon State	9-3	638								
16. Northern Illinois	12-1	534								
17 LICLA	9-4	440								
17. UCLA 18. Utah State 19. Michigan	10-2	379								
10. Otali State										
19. Michigan	8-4	306								
20. Boise State	10-2	276								
21. Northwestern	9-3	266								
22. Louisville	10-2	248								
23. Nebraska	10-3	227								
24. San Jose State		157								
25. Kent State	11-2	117								
Others receiving votes: Penn S	State 83, Vanderbil	t 67, Wisconsin 62,								
Others receiving votes: Penn S Texas 51, San Diego State 22 15, Oklahoma State 15, TCU Rutgers 6, Ball State 2, North	Fresno State 20,	Baylor 15, Cincinnati								
15, Oklahoma State 15, TCU	14, Arkansas State	e 13, USC 11, Tulsa 9,								
Rutgers 6, Ball State 2, North	Carolina 1, West V	irginia 1								
USA Too	lay Coaches 12-0	Poll								
1. Notre Dame (56) 2. Alabama (3) 3. Oregon	12-0	1470								
2 Alabama (3)	12-1	1417								
3 Oregon	11-1	1313								
o. orogon										
4. Florida	11-1	1287								
5. Georgia	11-2	1216								
6. Kansas State	11-1	1190								
7. LSU	10-2	1111								
0 Ctanford	11 0	1017								

USA Today Coaches Poll											
1. Notre Dame (56)	12-0	1470									
2. Alabama (3)	12-1	1417									
3. Oregon	11-1	1313									
4. Florida	11-1	1287									
5. Georgia	11-2	1216									
6. Kansas State	11-1	1190									
7. LSU	10-2	1111									
8. Stanford	11-2	1047									
9. Texas A&M	10-2	1039									
10. South Carolina	10-2	947									
11. Oklahoma	10-2	890									
12. Florida State	11-2	853									
13. Clemson	10-2	769									
14. Oregon State	9-3	663									
15. Boise State	10-2	569									
16. Northern Illinois	12-1	495									
17. Northwestern	9-3	444									
18. Louisville	10-2	409									
19. UCLA	9-4	408									
20. Utah State	10-2	334									
21. Nebraska	10-3	328									
22. Michigan	8-4	278									
23. Wisconsin	8-5	115									
24. San Jose State	10-2	110									
25. Texas	8-4	97									
Others receiving votes: Ke	nt State 84, Var	nderbilt /5, Cincinnati									
46, Tulsa 32, Fresno State Arkansas State 20, Oklaho	nma State 15 M	i, odi i Diego State 23, Mississinni State 9									
Arizona State 8, Louisiana		iloolooippi otato o,									

#### INDEPENDENTS SNAPSHOT

Here is a look at how the Cougars and other independents have done recently.

Team	Record	Last Game	Bowl Game
Notre Dame	12-0	W, 22-13	vs. Alabama
Navy	8-4	W, 17-13	vs. Arizona State
BYU	7-5	W, 50-14	vs. SDSU
Army	2-10	L, 17-13	

2012 BYU FOOTBALL ROSTER

No. Name	NUMERICAL ROS		ALI	PHATBETICAL ROS	TER				
Performance   18	No. Name	Pos.							
2									
3 Am Now, Note   18   59 Annius, Roman   DL   6-4   256   Fr.   El Dorsson Hist, CAY Openius   CAY Possible   CAY   Capture									
Hell, Taylorn   OB   1	3 Van Noy, Kyle			Andrus, Roman		6-4	259	Fr.	El Dorado Hills, CA / Oakridge HS
Septiment   Both Prichards   Both Pric									Accra, Ghana / Presbyterian Boys
Section									
Beach									Murrieta, CA / Vista Murrieta HS
February			20	Bills, Craig			206	So.	Provo, UT / Timpview HS
Screensen_Daniel									
9. Serresen, Dannel 10. Mathaws, Mitch 11. Mathows, Mitch 11. Mathows, Mitch 11. Mathows, Mitch 11. Mathows, Mitch 12. Falsiev, Up 12. Falsiev, Up 13. Neison, Riley 13. Neison, Riley 14. Falsiev, Up 14. Falsiev, Up 15. Kuresa, Alex 16. Osen, Ammon 17. Cloriston, Dale, Up 18. Kuresa, Alex 18. Osen, Ammon 18. Osen, Amm									
10 Methews, Mitch   WR   26 Buckner, Plobbie   D8   6-10   178   F.   Ashrown, AR /		DB							Salt Lake City, UT / Highland HS
11   Munns, Jason   GB   53   Cox, Tarinar   LB   6-1   26   So   Peasant Vew, UT / Weizer   Falsew, John   WR   6-3   173   Jr.   Drope, UT / Alta HS   Falsew, John   WR   6-3   173   Jr.   Drope, UT / Alta HS   Falsew, John   WR   6-1   713   Jr.   Drope, UT / Alta HS   Falsew, John   WR   6-1   713   Jr.   Drope, UT / Alta HS   Falsew, John   WR   6-1   713   Jr.   Drope, UT / Alta HS   Falsew, John   WR   6-1   715   Jr.   Drope, UT / Alta HS   Falsew, John   WR   Grove   Falsew, John   WR   Gro									Ashdown, AR / Ashdown HS
12   Falsiew, UD									
18   Nelson, Alley   OB									
15   Olsen, Ammon   OB   16   Hogan, Adam   DB   Hogan, Elayden   DB   17   Hodiey, Mott   DB   17   Hodiey, Mott   DB   18   BF   SB   168   FF   SB   SB   SB   FC   Mott   CB   CB   CB   CB   CB   CB   CB									Draper, UT / Alta HS
Section   Belley									
17   Ridiey, Moster   D8   34   Engstrom, Býren   RB   6-8   168   Fr. Sandy, UT / Alta HS   184   184   Unique, Morgan   D8   12   Everett, DeCulan   D8   12   Everett, DeCulan   D8   12   Falsiew, UD   WH   6-8   184   Jr. Logan, UT / Sey View HS   164   Falsiew, UD   WH   6-8   184   Jr. Logan, UT / Sey View HS   184   Jr. Logan, UT / Jr. Logan, UT / Sey View HS   184   Jr. Logan, U									Hilo, HI / Kamehameha-Hawaii HS
17   Ridey, Skyler   WR   18   Ungas, Morgan   B   18   Ungas, Morgan   B   17   260   17   17   18   17   18   17   18   17   18   17   18   17   18   18									
18   Wilson, Richard   D8   12   Falslew, JD   Wilson, Striker   D8   Falsew, JD   Wilson, JB   Wilson, Hichard   Wilson, JB   Wilson, Hichard   Wilson, JB   Wilson, Hichard   Wilson, JB   Wilson, J									Long Beach, CA / Cerritos JC
19   Thompson, Piertt   WR   2   Poote, David   BB 5-11   200   St.   Washington, LIT / Pine Visw   50   Fineman, Ryan   0.1   6-3   287   St.   Cerny, UT / Cern HS   19   19   19   19   19   19   19   1	18 Unga, Morgan		12	Falslev, JD	WR	5-8	184	Jr.	Logan, UT / Sky View HS
20 Biss, Craig									
22   Evenett, DicQuan   DB   B   Evenett, Jacob   DB   Section									
22   Milliams, Jamaal   RB   98   Fuja, Alami   LB   6-5   215   50. Northridge, CA/ Cais Orine   22   Pikula, Manoa   LB   98   Fuja, Romney   L6-2   23   18   5t. Huntridge Baech, CA/ Edit   5t. Page   24   25   25   25   25   25   25   25									
23 Smith, Jordan   DB   64	21 Williams, Jamaal								Northridge, CA / Oaks Christian HS
23 Smith, Jordan				Fuga, Romney				Sr.	Huntington Beach, CA / Edison HS
24 Hannemann, Micah   DB   25 Henderson, Kurt   Wa   32 Heague, Mike   DB   5-10   190   Sr. Salt Lake City, LIV   Flingthord   17 Honghord   18 Hannemann, Macob   DB   6-11   190   Fr. Highland, UT / Lone Peak HS   18 Hine, Adam   RB   76 Hansen, Braden   OL   6-6   307   Sr. Sandy, UT / Alta HS   28 Helies, Brayden   Peak HS   28 Helies, Brayden   Peak HS   28 Helies, Brayden   Peak HS   29 Helie									
22 Haque, Mike									
26 Buckner, Robbie   DB   28   Airnemann, Jacob   DB   6-1   190   Fr.   Highland, UT / Lone Peak HS   28   Hine, Adam   RB   24   Hannemann, Micha   DB   6-1   85   Fr.   Apine, UT / Lone Peak HS   28   Hine, Adam   RB   24   Hannemann, Micha   DB   6-1   85   Fr.   Apine, UT / Lone Peak HS   28   Hine, Adam   RB   6-1   29   Fr.   St.   George, UT / Show Can   29   Povky, Skye   DB   4   Hill, Taysom   OB   6-2   218   Fr.   Pocatello, Ib / Highland HS   30   Kautal, Teu   UB   25   Henderson, Kurt   WR   6-1   202   Fr.   Sandy, UT / Alta HS   28   Hine, Adam   RB   6-1   202   Fr.   Sandy, UT / Alta HS   28   Hine, Adam   RB   6-1   202   Fr.   Sandy Carlo Morte   20   4   215   Jr.   Cresent Clyr, CA / Del Norte   20   4   215   Jr.   Cresent Clyr, CA / Del Norte   20   4   215   Jr.   Cresent Clyr, CA / Del Norte   20   4   215   Jr.   Cresent Clyr, CA / Del Norte   20   20   20   20   20   20   20   2	25 Henderson, Kurt								Salt Lake City, UT / Brighton HS
28   Powell, Sawyer   D8   25   Fenderson, Kurt   WR 6-1   192   Fr. St. George, UT/ Show Can   29   Powley, Skye   D8   25   Fenderson, Kurt   WR 6-1   192   Fr. St. George, UT/ Show Can   29   Powley, Skye   D8   25   Fenderson, Kurt   WR 6-1   192   Fr. St. George, UT/ Show Can   29   Powley, Skye   D8   25   Fenderson, Kurt   WR 6-1   192   Fr. St. George, UT/ Show Can   20   Fr. Pocatello, ID/ Highland FS.   20   Fr. Pocatello, ID/ High	26 Buckner, Robbie		33	Hannemann, Jacob	DB	6-1	190	Fr.	Highland, UT / Lone Peak HS
28   Powell, Sawyer   DB   Powell, Sawyer   DB   Powell, Sawyer   DB   Powell, Skye   DB   Hill, Taysom   QB   6-1   202   Fr.   St. George, UT / Snow Can									
29 PoVey, Skye									
Separate   Bear   Bea									
10   12   13   14   15   15   17   17   17   17   18   18   18   18				Hine, Adam					Santa Clara, UT / Snow Canyon HS
Section   Sect				Hoffman, Cody					Cresent City, CA / Del Norte HS
33									Los Angeles CA / LA Southwest College
34									
34									
86         Rellib, Drew         DB         67         Johnson, Kyle         OL. 6-2         235         Fr. Sandy, UT / Jordan HS           37         Sorensen, Justin         K         34         Jorgensen, Austen         LB. 6-2         239         Sr. Mt. Pleasant, UT / North Sandan, CA / Rio Lind, CA / Rio									
Sear									Springfield, MA / Brooks School
38   Pau'lu, Butch   LB   34   Jorgensen, Austen   LB   6-1   219   239   55   Mt. Pleasant, UT / North Sac   341   Unga, Uani   LB   41   Unga, Uani   LB   42   Alias, Michael   RB   42   Alias, Michael   RB   43   Sandlin, Rhett   LB   43   Sandlin, Rhett   LB   43   Sandlin, Rhett   LB   44   Assan, Ezekiel   LB   46   Back, Eyekiel   LB   57   Krueger, Eggart   DI   6-3   252   Fr. San Jose, CA / Valley Christ   Arsan, Ezekiel   LB   58   Eyekiel   LB   59   Eyekiel   LB   59   Eyekiel   LB   50   Freeman, Ryan   OL   50   Freeman, Ryan   OL   50   Freeman, Ryan   OL   50   Eyek, Pennigton   DL   44   Mahina, Devin   Eyekiel   LB   51   Eyakiel, Lene   LB   51   Eyakiel, Lene   LB   52   Tialavas, Russell   DL   53   Cox, Tanner   LB   51   Eyakiel, Lene   LB   55   Manumaleuna, Eathyn   DL   56   Leuta-Douyere, Jhernemya DL   57   Brook, Tyson   DL   44   Mahina, Devin   DL   45   Mathews, Mitch   WR   6-6   213   Fr. Beaverton, OR / Southridge   DL   54   Mathews, Mitch   WR   6-6   213   Fr. Beaverton, OR / Southridge   DL   54   Mathews, Mitch   WR   6-6   213   Fr. Beaverton, OR / Southridge   DL   54   Mathews, Mitch   WR   6-6   213   Fr. Beaverton, OR / Southridge   DL   54   Mathews, Mitch   WR   6-6   213   Fr. Beaverton, OR / Southridge   DL   54   Mathews, Mitch   WR   6-6   213   Fr. Beaverton, OR / Southridge   DL   54   Mathews, Mitch   WR   6-6   213   Fr. South Jordan, UT / Binghar   DL   54   Wilcox, Brad   DL   54   Wilcox, Bra									
88   Pau'lu, Butch   LB   73   Kafu, Solomone   OL   6-2   205   So.   Rio Linda, CA/T Rio Linda HS									
41 Unga, Uani         LB         30 Kautai, Tau         LB         6-1         216 Fr.         Arington, TX / The Oakridge           42 Alsa, Michael         AB         Sandlin, Rhett         LB         4         Kaveinga, Uona         LB         5-11         233         Sr.         Hewthorne, CA / Valley Christ           44 Ogletree, Brandon         LB         87         Krueger, Taggart         WR         6-2         185         Fr.         Sam Jose, CA / Valley Christ           46 Bills, Kevan         LB         87         Krueger, Taggart         WR         6-2         200         Sr.         St. George, UT / Pine View I           47 Ansah, Ezekiel         LB         1         Lark, James         OB         6-1         180         Fr.         Milville, UT / Mountain Orest           48 Sampson, Nate         LB         51         Lesstele, Lene         LB         6-1         238         Fr.         Artesia, CA / Gahr HS           50 Freeman, Payan         OL         50         Peck, Remington         DL         84         Mahina, Devin         TE         6-6         247         So.         Upland, CA / Upland HS           51 Lesstele, Lene         LB         Mathews, Rarcus         TE         6-6         247         So.         <	38 Pau'u, Butch	LB				6-2			Rio Linda, CA / Rio Linda HS
Alsa, Michael   RB   A									
43   Sandlin, Rhett   LB   87   King, Theodore   DL   6-3   252   Fr.   San Jose, CA. / Valley Christ   Additional Charles   Sandlin, Rhett   LB   87   King, Theodore   DL   6-3   252   Fr.   San Jose, CA. / Valley Christ   Additional Charles   Additional Cha									Arlington, TX / The Oakridge School
44									
46 Bills, Kevan   LB   47 Ansah, Ezekiel   LB   48 Sampson, Nate   LB   48 Sampson, Nate   LB   48 Sampson, Nate   LB   51 Essatele, Lene   LB   51 Essatele, Lene   LB   51 Essatele, Lene   LB   52 Tialavae, Russel   DL   53 Cox, Tanner   LB   54 Tushaus, Blair   OL   55 Manumaleuna, Eathyn   DL   54 Tushaus, Blair   OL   56 Anae, Famika   OL   56 Anae, Famika   OL   58 Brock, Tson   DL   58 Blackmore, Justin   DL   59 Blackmore, Justin   OL   59 Pokk, Remington   DL   50 Pokk, Remington   DL   50 Pokk, Remington   DL   50 Pokk, Austin   OL   50 Pokk, Austin   OL   27 Mathews, Ryker   OL   64 Crichton, Tui   OL   74 Stringham, Brock   OL   78 Reynolds, Houston   OL   78 Reynolds, Houston   OL   79 Valital, Manaaki   OL   79 Valital, Manaa									Sammamish, WA / Skyline HS
Arsah, Ezekiel				Kuresa, Alex					Millville, UT / Mountain Crest HS
Sampson, Nate									St. George, UT / Pine View HS
50   Freeman, Ryan   0   50   Leuta-Douyere, Jherremya DL   6-0   236   Fr.   Garden Grove, CA / Servite   50   Lestatele, Lene   LB   54   Tialavea, Russell   DL   55   Manumaleuna, Eathyn DL   6-2   288   Sr.   Anchorage, AK / Timpview I   55   Manumaleuna, Eathyn DL   6-2   288   Sr.   Anchorage, AK / Timpview I   56   Tialavea, Russell   DL   56   Mathews, Marcus   TE   6-4   236   Jr.   Beaverton, OR / Southridge   St.   Anchorage, AK / Timpview I   56   Mathews, Marcus   TE   6-4   236   Jr.   Beaverton, OR / Southridge   St.   Anchorage, AK / Timpview I   St.   Manumaleuna, Eathyn DL   56   Anae, Familka   OL   20   Mathews, Marcus   TE   6-4   236   Jr.   Beaverton, OR / Southridge   St.   Anchorage, AK / Timpview I   St.   Mathews, Marcus   TE   St.									
50   Peck, Remington   DL   51   Lessetle, Lene   LB   55   Manumaleuna, Eathyn   DL   62   288   Sr.   Anchorage, AK/ Timpview   F.   55   Manumaleuna, Eathyn   DL   80   Mathews, Marcus   TE   6-4   236   Jr.   Beaverton, OR / Southridge   Sr.   Anchorage, AK/ Timpview   Sr.   Anch									Garden Grove, CA / Servite HS
52         Tialavea, Russell         DL         80         Mathews, Marcus         TE         6-4         236         Jr.         Beaverton, OR / Southridge           53         Cox, Tanner         LB         10         Mathews, Mitch         WR         6-6         213         Fr.         Beaverton, OR / Southridge           54         Tushaus, Blair         OL         6-6         213         Fr.         Beaverton, OR / Southridge           55         Manumaleuna, Eathyn         DL         35         Mendenhall, Zed         RB         5-11         253         Sr.         Alpine, UT / Lone Peak HS           56         Anae, Famika         OL         36         Mendenhall, Zed         RB         5-11         253         Sr.         Alpine, UT / Lone Peak HS           56         Leuta-Douyere, Jheremya         DL         11         Munns, Jasoon         QB         6-5         249         Jr.         Kennewick, WA / Southridge           57         Brokkin, Syson         DL         13         Nelson, Riley         QB         6-0         199         Sr.         Logan, UT / Utah State           58         Blackmore, Justin         DL         44         Ogletree, Brandon         LB         5-11         28         Fr.<				Mahina, Devin	TE	6-6	247		Upland, CA / Upland HS
53         Cox, Tanner         LB         10         Mathews, Mitch         WR 6-6         213         Fr. Beaverton, OR / Southridge           54         Tushaus, Blair         OL         72         Mathews, Ryker         OL 6-6         292         Fr. American Fork, UT / American Fork, UT									Anchorage, AK / Timpview HS
54         Tushaus, Blair         OL         72         Mathews, Ryker         OL         6-6         292         Fr.         American Fork, UT / America           55         Manumaleuna, Eathyn         DL         35         Mendenhall, Zed         RB         5-11         253         R. Alpine, UT / Lone Peak HS           56         Anae, Famika         OL         23         Morgan, Blaike         DB         5-11         253         R. Alpine, UT / Lone Peak HS           57         Brook, Tyson         DL         36         Blackmore, Justin         DL         44         Ogletree, Brandon         DL         50         Andrus, Roman         DL         44         Ogletree, Brandon         DL         50         Andrus, Roman         DL         44         Ogletree, Brandon         DL         50         Pach, Ammon         QB         6-0         199         Sr.         Logan, UT / Utah State           44         Ogletree, Brandon         LB         5-11         228         Sr.         McKinney, TX / McKinney HS           40         History, Austin         OL         38         Pau'u, Butch         LB         6-0         211         Fr.         Anaheim, CA / Servite HS           66         Hoyt, Austin         OL         38									
55         Manumaleuna, Eathyn         DL           56         Anae, Famika         OL           56         Leuta-Douyere, Jherremya         DL           57         Brook, Tyson         DL           58         Blackmore, Justin         DL           59         Brodk, Tyson         DL           58         Blackmore, Justin         DL           59         Andrus, Roman         DL           62         Wilcox, Brad         OL           64         Ficklin, Quin         OL           66         Hoyt, Austin         OL           67         Johnson, Kyle         OL           67         Johnson, Kyle         OL           70         Alletto, Terrance         OL           71         Crichton, Tui         OL           72         Mathews, Ryker         OL           73         Kafu, Solomone         OL           74         Stringham, Brock         OL           75         Brown, Braden         OL           76         Hansen, Braden         OL           77         Yeck, Michael         OL           78         Reynolds, Houston         OL           78									American Fork, UT / American Fork HS
56         Leuta-Douyere, Jherremya         DL           57         Brook, Tyson         DL           58         Blackmore, Justin         DL           59         Blackmore, Justin         DL           59         Andrus, Roman         DL           62         Wilcox, Brad         OL           64         Ficklin, Quin         OL           66         Hoyt, Austin         OL           67         Johnson, Kyle         OL           67         Johnson, Kyle         OL           69         Alletto, Terrance         OL           67         Johnson, Kyle         OL           69         Alletto, Terrance         OL           70         Alletto, Terrance         OL           71         Crichton, Tui         OL           72         Mathews, Ryker         OL           73         Kafu, Solomone         OL           74         Stringham, Brock         OL           75         Brown, Braden         OL           76         Hansen, Braden         OL           77         Yeck, Michael         OL           78         Reynolds, Houston         OL           78 <td></td> <td></td> <td>35</td> <td>Mendenhall, Zed</td> <td>RB</td> <td>5-11</td> <td></td> <td></td> <td>Alpine, UT / Lone Peak HS</td>			35	Mendenhall, Zed	RB	5-11			Alpine, UT / Lone Peak HS
58         Blackmore, Justin DA         44         Ogletree, Brandon         LB         5-11         228         Sr.         McKinney, TX / McKinney, HX           64         Wilcox, Brad         OL         38         Pau'u, Butch         LB         6-0         211         Fr.         Anaheim, CA / Servite HS           64         Ficklin, Quin         OL         66         Hoyt, Austin         OL         60         Peck, Remington         DL         6-4         236         Fr.         South Jordan, UT / Bingham           70         Alletto, Terrance         OL         29         Polvey, Skye         DB         5-11         20         Jr.         South Jordan, UT / Bingham           70         Alletto, Terrance         OL         28         Powell, Sawyer         DB         5-11         20         Jr.         South Jordan, UT / Bingham           71         Crichton, Tui         OL         28         Powell, Sawyer         DB         6-1         203         Fr.         West Richland, Wa / Richlar           72         Kafu, Solomone         OL         Astangham, Brock         OL         5         Pritchard, Iona         RB         6-0         244         So.         South Jordan, UT / Bingham           76									Greeley, CO / Greeley West HS
58         Blackmore, Justin DA         44         Ogletree, Brandon         LB         5-11         228         Sr.         McKinney, TX / McKinney, HX           64         Wilcox, Brad         OL         38         Pau'u, Butch         LB         6-0         211         Fr.         Anaheim, CA / Servite HS           64         Ficklin, Quin         OL         66         Hoyt, Austin         OL         60         Peck, Remington         DL         6-4         236         Fr.         South Jordan, UT / Bingham           70         Alletto, Terrance         OL         29         Polvey, Skye         DB         5-11         20         Jr.         South Jordan, UT / Bingham           70         Alletto, Terrance         OL         28         Powell, Sawyer         DB         5-11         20         Jr.         South Jordan, UT / Bingham           71         Crichton, Tui         OL         28         Powell, Sawyer         DB         6-1         203         Fr.         West Richland, Wa / Richlar           72         Kafu, Solomone         OL         Astangham, Brock         OL         5         Pritchard, Iona         RB         6-0         244         So.         South Jordan, UT / Bingham           76				Munns, Jason					Kennewick, WA / Southridge HS
59         Andrus, Roman         DL         15         Olsen, Ammon         QB         6-3         209         So.         Draper, UT / Southern Utan           62         Wilcox, Brad         OL         38         Pau'u, Butch         LB         6-0         211         Fr.         Anaheim, CA / Servite HS           64         Ficklin, Quin         OL         50         Peck, Remington         DL         6-4         236         Fr.         South Jordan, UT / Bingham           67         Johnson, Kyle         OL         29         PoVey, Skye         DB         5-11         203         Fr.         South Jordan, UT / Bingham           70         Alletto, Terrance         OL         28         Powell, Sawyer         DB         6-11         235         Fr.         South Jordan, UT / Bingham           70         Alletto, Terrance         OL         28         Powell, Sawyer         DB         6-11         235         Fr.         South Jordan, UT / Bingham           71         Crichton, Tui         OL         31         Raymond, Cody         WR         5-9         175         Fr.         South, Jordan, UT / Bingham           74         Kafu, Solomone         OL         38         Reilly, Drew         DB				Ogletree, Brandon					McKinney, TX / McKinney HS
62         Wilcox, Brad         OL         38         Pau'u, Butch         LB         6-0         211         Fr.         Anaheim, CA/ Servite HS           64         Ficklin, Quin         OL         50         Peck, Remington         DL         6-4         236         Fr.         South Jordan, UT / Bingham           67         Johnson, Kyle         OL         29         Pikula, Manoa         LB         6-1         235         Fr.         South Jordan, UT / Bingham           70         Alletto, Terrance         OL         29         PoVey, Skye         DB         5-11         200         Jr.         Ogden, UT / South Jordan, UT / Bingham           71         Crichton, Tui         OL         29         Povell, Sawyer         DB         6-1         203         Fr.         West Richland, WA / Richlar           72         Mathews, Ryker         OL         31         Raymond, Cody         WR         5-9         175         Fr.         Sandly Center, CA / Valley Ce           74         Stringham, Brock         OL         36         Reilly, Drew         DB         6-3         183         So.         Valley Center, CA / Valley Ce           75         Brown, Braden         OL         78         Reynolds, Houston <t< td=""><td>59 Andrus, Roman</td><td>DL</td><td>15</td><td>Olsen, Ammon</td><td>QB</td><td>6-3</td><td>209</td><td></td><td>Draper, UT / Southern Utah</td></t<>	59 Andrus, Roman	DL	15	Olsen, Ammon	QB	6-3	209		Draper, UT / Southern Utah
66									
67         Johnson, Kyle         OL         29         Povey, Skye         DB         5-11         200         Jr.         Ogden, UT / Snow College           70         Alletto, Terrance         OL         28         Powell, Sawyer         DB         6-1         203         Fr.         West Richland, Wa / Richlar           71         Crichton, Tui         OL         5         Pritchard, Iona         RB         6-0         244         So.         South Jordan, UT / Binghard           73         Kafu, Solomone         OL         83         Reden, Stehly         TE         6-4         250         Fr.         Valley Center, CA / Valley C									South Jordan LT / Bingham HS
70									
71         Crichton, Tui         OL         5         Pritchard, Iona         RB         6-0         244         So.         South Jordan, UT / Bingham           72         Mathews, Ryker         OL         31         Raymond, Cody         WR         5-9         175         Fr.         Sandy, UT / Jordan HS           73         Kafu, Solomone         OL         83         Reden, Stehly         TE         6-4         250         Fr.         Sandy, UT / Jordan HS           75         Brown, Braden         OL         78         Reynolds, Houston         OL         78         Reynolds, Houston         OL         78         Reynolds, Houston         OL         48         Sampson, Nate         LB         6-0         220         Fr.         Pleasant Grove, UT / Pleasa           78         Reynolds, Houston         OL         48         Sampson, Nate         LB         6-0         220         Fr.         Pleasant Grove, UT / Pleasa           79         Vaitai, Manaaki         OL         43         Sandlin, Rhett         LB         6-2         213         Fr.         Sandy, UT / Alla HS           80         Mathews, Marcus         TE         9         Sorensen, Daniel         DB         6-2         215         Jr. <td>70 Alletto, Terrance</td> <td>OL</td> <td>28</td> <td>Powell, Sawyer</td> <td>DB</td> <td>6-1</td> <td>203</td> <td></td> <td>West Richland, WA / Richland HS</td>	70 Alletto, Terrance	OL	28	Powell, Sawyer	DB	6-1	203		West Richland, WA / Richland HS
73         Kafu, Solomone         OL         83         Reden, Stehly         TE         6-4         250         Fr.         Valley Center, CA / Valley Center, Can, Can, Can, Can, Can, Can, Can, Can			5	Pritchard, Iona	RB	6-0	244	So.	South Jordan, UT / Bingham HS
74         Stringham, Brock         OL         36         Reilly, Drew         DB         6-3         183         So.         Valley Center, CA / Colorado           75         Brown, Braden         OL         78         Reynolds, Houston         OL         36         2305         Jr.         Provo, UT / Timpview HS           76         Hansen, Braden         OL         48         Samyson, Nate         LB         6-0         220         Fr.         Provo, UT / Pleasa           78         Reynolds, Houston         OL         48         Sampson, Nate         LB         6-0         220         Fr.         Pleasant Grove, UT / Pleasa           79         Vaitai, Manaaki         OL         43         Sandlin, Rhett         LB         6-2         213         Fr.         Sandy, UT / Alta HS           80         Mathews, Marcus         TE         9         Sorensen, Daniel         DB         6-2         215         Jr.         Solem, UT / Spanish Fork H           82         Friel, Kaneakua         TE         37         Sorensen, Daniel         DB         6-2         215         Jr.         Soleth, Colton, CA / Colton HS           83         Reden, Stehly         TE         99         Stephenson, Riley         P									
76									Valley Center, CA / Valley Center HS Valley Center, CA / Colorado State
77	75 Brown, Braden	OL							
78				Ridley, Skyler	WR	6-0	182	Jr.	Murrieta, CA / Vista Murrieta HS
79									Pleasant Grove, UT / Pleasant Grove HS
Sorensen, Daniel   DB   6-2   215   Jr.   Colton, CA / Colton HS									
82									
83         Reden, Stehly         TE         99         Stephenson, Riley         P         6-0         205         Sr.         St. George, UT / Pine View I / Pine V	82 Friel, Kaneakua	TE	37	Sorensen, Justin	K	6-1	232	Jr.	South Jordan, UT / Bingham HS
85         Cutler, Dallin         WR         19         Thompson, Brett         WR         6-3         220         So.         El Dorado Hills, CA / Oakrid, CA / Oceanside           87         Krueger, Taggart         WR         52         Tialavea, Russell         DL         6-3         265         Sr.         Oceanside, CA / Oceanside           88         Holt, Austin         TE         54         Tiushaus, Bialir         OL         6-2         270         So.         Scottsdale, AZ / Notre Dame           89         Arellano, Scott         P         18         Unga, Morgan         DB         6-4         182         Fr.         Ogden, UT / Bonneville HS           91         Johnson, Marques         DL         41         Unga, Juni         LB         6-1         233         Jr.         Rancho Cucamonga, CA / C           93         Vea, Simote         DL         3         Van Noy, Kyle         LB         6-3         235         Jr.         Reno, NV / McQueen HS           94         Doman, Michael         DL         33         Van Noy, Kyle         LB         6-3         235         Jr.         Hau'ula, HI / BYU-Hawaii           96         Horrung, Reed         DS         62         Wiccox, Brad         DL			99	Stephenson, Riley	Р	6-0	205	Sr.	St. George, UT / Pine View HS
87         Krueger, Taggart         WR         52         Tialavea, Russell         DL         6-3         265         Sr.         Oceanside, CA / Oceanside           88         Holt, Austin         TE         54         Tushaus, Blair         OL         6-2         270         So.         Scottsdale, AZ / Notre Dame           89         Arellano, Scott         P         18         Unga, Morgan         DB         6-4         182         Fr.         Ogden, UT / Bonneville HS           91         Johnson, Marques         DL         41         Unga, Uani         LB         6-1         233         Jr.         Rancho Cucamonga, CA / C           93         Vea, Simote         DL         3         Van Noy, Kyle         LB         6-3         235         Jr.         Reno, NV / McQueen HS           94         Doman, Michael         DL         33         Van, Simote         DL         51         51         27         Sr.         Hau'ula, HI / BYU-Hawaii           96         Hornung, Reed         DS         62         Wilcox, Brad         OL         6-7         285         Fr.         Edmond, OK / North HS									Highlands Ranch, CO / Mountain Vista HS
88 Holt, Austin TE 54 Tushaus, Blair OL 6-2 270 So. Scottsdale, AZ / Notre Dame 189 Arellano, Scott P									
89 Arellano, Scott         P         18 Unga, Morgan         DB 6-4 182         Fr. Ogden, UT / Bonneville HS           90 Kaufusi, Bronson         DL 91 Johnson, Marques         DL 79 Vaitai, Manaaki         DL 6-3 317 Jr. Rancho Cucamonga, CA / CO           93 Vea, Simote         DL 92 Vea, Simote         DL 93 Vea, Simote         DL 93 Vea, Simote         DL 5-11 270 Sr. Hau'ula, HI / BYU-Hawaii           96 Hornung, Reed         DS 62 Wilcox, Brad         OL 6-7 285 Fr. Edmond, OK / North HS	88 Holt, Austin	TE							Scottsdale, AZ / Notre Dame Prep
91			18	Unga, Morgan	DB	6-4	182	Fr.	Ogden, UT / Bonneville HS
93         Vea, Simote         DL         3         Van Noy, Kyle         LB         6-3         235         Jr.         Reno, NV / McQueen HS           94         Doman, Michael         DL         93         Vea, Simote         DL         5-11         270         Sr.         Hau'ula, HI / BYU-Hawaii           96         Hornung, Reed         DS         62         Wilcox, Brad         OL         6-7         285         Fr.         Edmond, OK / North HS									Rancho Cucamonga, CA / Oregon State
94 Doman, Michael DL 93 Vea, Simote DL 5-11 270 Sr. Hau'ula, HI/ BYU-Hawaii 96 Hornung, Reed DS 62 Wilcox, Brad OL 6-7 285 Fr. Edmond, OK / North HS									
96 Hornung, Reed DS 62 Wilcox, Brad OL 6-7 285 Fr. Edmond, OK / North HS									
	96 Hornung, Reed	DS	62	Wilcox, Brad	OL	6-7	285	Fr.	Edmond, OK / North HS
			21	Williams, Jamaal	RB	6-0	190	Fr.	Fontana, CA / Summit HS
									Spanish Fork, UT / Spanish Fork HS
99 Stephenson, Riley P 77 Yeck, Michael OL 6-8 288 So. Keller, TX / Keller HS	CO Grophonson, Miles	'		reck, wiichdel	UL	೮-೮	∠08	٥Û.	Neilel, IA / Neilel Mo

PRONUNCIATION GUIDE
Michael Alisa Ah-lees-ah
Famika Anae Fa-mee-kah Ah-nye
Ross Apo
Scott Arellano Ar-eh-yawn-o
Ezekiel Ansah Ann-saah
Tui Crichton Too-ee Cry-ton
lan Dulan
DeQuan Everett
JD Falslev False-lev
Kaneakua Friel Kaw-nay-ah-koo-ah Freel
Alani Fua
Romney Fuga Foong-ah
Mike Haque
Jacob HannemannHann-ah-man
Micah Hannemann Mike-ah Hann-ah-man
Taysom Hill
Adam Hine Hee-nay
Terenn HoukTare-enn Howk
Marques Johnson Mar-cus
Solomone KafuSo-low-mo-nay Kah-foo
Bronson Kaufusi Brawn-son Kah-foo-see
Teu KautaiTay-oo Cow-tie
Uona KaveingaWhoa-nah Kah-vin-gah
Alex Kuresa Kur-es-uh
Paul LasikeLah-see-kay
Lene Lesetele Leh-nay Less-uh-tell-ay
Jherremya Leuta-Douyere Jeremiah Lay-oo-tah
Devin Mahina Mah-hee-nah
Eathyn Manumaleuna Ee-thin
Manoa Pikula Mah-no-ah Pee-koo-la
Iona Pritchard
Stehly Reden Stay-lee Red-en
Russell Tialayea Tee-al-uh-vay-uh
Blair Tushaus
Uani 'Unga
Manaaki Vaitai Mah-nah-kee Vie-tie
Simote VeaSee-mo-tay Vay-ah
Simole veaSee-mo-tay vay-an

#### **DID YOU KNOW?**

Running back Jamaal Williams' mother, Nicolle, ran the 100-meter hurdles at the 1984 Olympic Trials as a junior in high school. While she didn't qualify for the '84 games, she ran in the '84 and '85 Junior Olympics. She went on to run at UCLA in college and still holds the 10th best time in school history in the 100-meter hurdles with a 13.38 at the '87 NCAA championships. She also ran on the 4x100 relay team with three-time Olympic gold medalist Gail Devers while at UCLA.



Sampson D. Sorensen

Sampson D. Sorensen

Sorensen

Sorensen

Sorensen

D. Sorensen

D. Sorensen

D. Sorensen

Sampson D.

Sampson

C. Bills

C. Bills

8-73-4:37

P. Hadley

P. Hadley

P. Hadley

P. Hadley

P. Hadley

Johnson

Johnson

Johnson

Johnson

Ogletree Van noy Johnson P. Hadley C. Bills
P. Hadley C. Bills
P. Hadley C. Bills

Ogletree Van noy Johnson P. Hadley

2012 BYU FO	JOIBALL							2012	2 GAI	VIE-E	SY-GAN	WE STAR	(IEF	
OFFENSIV	E STAF	RTERS	3											
GAME	QB	WR	WR	WR/RB/1	TE RB	TE	LT	LG		С		RG	RT	
Washington St.	Nelson	Hoffmar	п Аро	Pritchard	Alisa	Friel	R. Mathe	ws String	ham	Tush	aus	Hanse	n Browr	n
Weber St.	Nelson	Hoffmar	n Kuresa	Pritchard	Alisa	Friel	R. Mathe	ws String	ham	Tush	aus	Hanse	n Browr	า
Utah	Nelson	Hoffmar	п Аро	Pritchard	Alisa	Friel	R. Mathe	ws Reyno	olds	Tush	aus	Hanse	n Browr	า
Boise St.	Nelson	Hoffmar	1	Falslev	Alisa	Friel	R. Mathe		ham	Tush	aus	Hanse	n Browr	า
Hawai'i	Hill	Hoffmar	1	Mendenh		Friel	R. Mathe			Hans		Vaitai	Browr	
Utah St.	Hill	Hoffmar	1	Mendenh			R. Mathe			Hans		Vaitai	Browr	
Oregon St.	Nelson	Hoffmar	1	Wilson	Willian		R. Mathe			Hans		Vaitai	Browr	
Notre Dame	Nelson	Hoffmar	1	Mendenh			R. Mathe			Hans		Vaitai	Browr	
Georgia Tech	Nelson	Hoffmar	1	Wilson	Willian		R. Mathe			Tush		Vaitai	Browr	
Idaho	Nelson	Hoffmar	1	Mendenh			R. Mathe			Tush		Vaitai	Browr	
San Jose St.	Nelson	Hoffmar	. 15 5	Wilson	Willian		R. Mathe			Hans		Vaitai	Brown	
New Mexico St.	Lark	Hoffmar	п Аро	Pritchard	Willian	ns Friel	R. Mathe	ws Kafu		Hans	sen	Vaitai	Browr	1
DEFENSIV	DEFENSIVE STARTERS													
GAME	LE	NT	RE	SLB	MLB	BLB	WLB	FC	BC		FS		KAT	
Washington St.													D. Sorens	
Weber St.				S. Hadley										
Utah				S. Hadley										
Boise St.	Manumaleur	na Fuga	Tialavea	S. Hadley	Kaveinga	Ogletree	Van noy	Johnson	P. H	adley	San	npson	D. Sorens	en

Kaveinga

Kaveinga

Kaveinga

Kaveinga

Kaveinga

Kaveinga

Kaveinga

Tialavea S. Hadley Kaveinga Ogletree Van noy Johnson P. Hadley

Ogletree Van noy

Ogletree Van nov

Ogletree Van noy

Ogletree Van noy

#### 2012 BYLL SCORING DRIVES

Ansah

Ansah

Ansah

Ansah

Ansah

Ansah

Ansah

Fuga

Fuga

Fuga

Fuga

Fuga

Fuga

Fuga

Fuga

Tialavea S. Hadley

Tialavea S. Hadley

Tialavea S. Hadley

Tialavea S. Hadley Tialavea S. Hadley

S. Hadley

S. Hadley

Tialavea

Tialavea

Hawai'i

Utah St.

Idaho

4th

Oregon St.

Notre Dame

Georgia Tech

San Jose St.

New Mexico St. Ansah

2012	BYU SCORING D	DRIVES	
QTR	OPP.	SCORING PLAY	PLAYS-YDS-TOP
1st	Washington St.	Skyler Ridley 7 Yd Pass From Riley Nelson (Riley Stephenson Kick)	10-80-4:24
1st	Washington St.	Kaneakua Friel 18 Yd Pass From Taysom Hill (Riley Stephenson Kick)	10-71-2:37
2nd	Washington St.	Riley Stephenson 28 Yd	16-65-6:13
2nd	Washington St.	Kaneakua Friel 25 Yd Pass From Riley Nelson (Riley Stephenson Kick)	4-46-1:12
3rd	Washington St.	Riley Stephenson 21 Yd	4-6-1:12
3rd 1st	Washington St. Weber State	Riley Stephenson 31 Yd Cody Hoffman 37 Yd Pass From Riley Nelson (Riley Stephenson Kick)	12-66-6:04 9-90-3:37
2nd	Weber State	Taysom Hill 2 Yd Rush (Riley Stephenson Kick)	4-49-1:40
2nd	Weber State	Michael Alisa 8 Yd Rush (Riley Stephenson Kick)	8-72-3:47
3rd	Weber State	Kaneakua Friel 2 Yd Pass From James Lark (Riley Stephenson Kick)	3-42-1:03
3rd	Weber State	Riley Stephenson 33 Yd	11-50-4:29
4th	Weber State	James Lark 6 Yd Rush (Riley Stephenson Kick)	3-23-0:51
4th	Weber State	Taysom Hill 1 Yd Rush (Riley Stephenson Kick)	7-66-2:23
2nd	Utah	Cody Hoffman 10 Yd Pass From Riley Nelson (Riley Stephenson Kick)	4-33-1:38
4th	Utah	Jamaal Williams 7 Yd Rush (Riley Stephenson Kick)	8-75-2:14
4th	Utah	Kaneakua Friel 1 Yd Pass From Riley Nelson (Riley Stephenson Kick)	4-14-1:26
4th	Boise State	Taysom Hill 4 Yd Rush	11-95-4:26
1st	Hawai'i	Jamaal Williams 2 Yd Rush (Riley Stephenson Kick)	9-77-4:12
2nd	Hawai'i	Ross Apo 22 Yd Pass From Taysom Hill (Riley Stephenson Kick)	7-80-2:27
2nd	Hawai'i	Taysom Hill 68 Yd Rush	3-87-1:14
3rd	Hawai'i	Jamaal Williams 3 Yd Rush (Riley Stephenson Kick)	2-3-0:36
3rd	Hawai'i	Devin Mahina 12 Yd Pass From Taysom Hill (Riley Stephenson Kick)	6-70-2:25
3rd	Hawai'i	Paul Lasike 4 Yd Rush	6-23-3:03
4th	Hawai'i	Paul Lasike 1 Yd Rush (Justin Sorensen Kick)	11-72-5:58
2nd	Utah State	JD Falslev 3 Yd Pass From Taysom Hill	4-61-0:25
1st	Oregon State	Jamaal Williams 1 Yd Rush (Justin Sorensen Kick)	10-75-3:02
2nd	Oregon State	Devin Mahina 2 Yd Pass From Riley Nelson (Justin Sorensen Kick)	12-30-4:15
3rd	Oregon State	Jamaal Williams 2 Yd Rush (Justin Sorensen Kick)	9-75-3:36
4th	Oregon State	Justin Sorensen 35 Yd	10-69-3:00
2nd	Notre Dame Notre Dame	Cody Hoffman 6 Yd Pass From Riley Nelson (Justin Sorensen Kick)	8-56-3:34 4-30-1:28
2nd 1st	Georgia Tech	Kaneakua Friel 2 Yd Pass From Riley Nelson (Justin Sorensen Kick) Jamaal Williams 6 Yd Rush (Justin Sorensen Kick)	12-55-5:15
2nd	Georgia Tech	Jamaal Williams 1 Yd Rush (Justin Sorensen Kick)	4-58-1:16
2nd	Georgia Tech	Riley Nelson 10 Yd Rush (Justin Sorensen Kick)	2-21-0:46
2nd	Georgia Tech	Justin Sorensen 26 Yd	10-42-3:52
3rd	Georgia Tech	Jamaal Williams 1 Yd Rush (Justin Sorensen Kick)	2-2-0:38
4th	Georgia Tech	Jamaal Williams 39 Yd Pass From Riley Nelson (Justin Sorensen Kick)	3-43-0:22
4th	Georgia Tech	Justin Sorensen 26 Yd	11-40-6:20
1st	Idaho	Cody Hoffman 6 Yd Pass From Riley Nelson (Justin Sorensen Kick)	5-64-2:31
1st	Idaho	Jamaal Williams 9 Yd Rush (Justin Sorensen Kick)	2-62-0:32
1st	Idaho	Jamaal Williams 10 Yd Rush (Justin Sorensen Kick)	7-55-2:47
1st	Idaho	Spencer Hadley 2 Yd Fumb (Justin Sorensen Kick)	0-0-0:00
2nd	Idaho	Cody Hoffman 6 Yd Pass From Riley Nelson (Justin Sorensen Kick)	7-33-2:34
2nd	Idaho	Cody Hoffman 4 Yd Pass From Riley Nelson (Justin Sorensen Kick)	7-58-2:48
4th	Idaho	Cody Raymond 2 Yd Pass From James Lark (Justin Sorensen Kick)	8-42-3:10
4th	Idaho	Justin Sorensen 31 Yd	13-72-6:08
1st	San Jose State	Jamaal Williams 16 Yd Rush (Justin Sorensen Kick)	9-79-4:19
4th	San Jose State	David Foote 20 Yd Pass From Riley Nelson (Justin Sorensen Kick)	7-46-1:01
2nd	New Mexico St.	Cody Hoffman 5 Yd Pass From James Lark	12-73-5:20
2nd	New Mexico St.		7-36-3:05
2nd	New Mexico St.	Cody Hoffman 2 Yd Pass From James Lark (Justin Sorensen Kick)	8-66-1:02
3rd	New Mexico St.	Justin Sorensen 31 Yd	13-66-3:48
3rd	New Mexico St.	Cody Hoffman 31 Yd Pass From James Lark (Justin Sorensen Kick)	6-42-0:54
4th	New Mexico St.		12-40-4:43
4th	New Mexico St.	Cody Hoffman 64 Yd Pass From James Lark (Justin Sorensen Kick)	1-64-0:13

New Mexico St. Zed Mendenhall 1 Yd Rush (Justin Sorensen Kick)

Overall record Current streak 2011 home record Current streak	7-5 W1 5-1 W1
2011 road record Current streak	2-4 W1
2011 neutral record	0-0
Current streak	N/A
Day games	4-2
Current streak	W2
Night games	3-3
Current streak	L1
Friday games Current streak	2-0 W2
BYU wins toss	2-3
BYU loses toss	5-2
BYU scores first	5-0
Opp. scores first	2-5
BYU leads after 1Q	4-0
BYU trails after 1Q	1-5
Tied after 1Q BYU leads at half	2-0 7-1
BYU trails at half	0-2
Tied at the half	0-2
BYU leads after 3Q	7-1
BYU trails after 3Q	0-3
Tied after 3Q	0-1
BYU has more yards	7-2
Opp. has more yards BYU has more turnovers	0-3 0-5
Opp. has more turnovers	4-0
Turnovers are equal	3-0
BYU scores 24 or more	6-1
Opp. Scores 24 or more	0-2
BYU scores less than 24	1-4
Record in August Streak	1-0 W1
Record in September	2-2
Streak	W1
Record in October	2-2
Streak	W1
Record in November	2-1
Streak	W1
Record in December Streak	0-0 N/A
Vs. top-25 teams	0-3
Streak	L3
Vs. non-ranked teams	7-2
Streak	W1
On ESPN	3-1
On ESPN2	0-2
On ESPNU On ESPN3	1-0 1-0
On ABC	0-1
On NBC	0-1
On Fox Sports	1-0
On BYUtv	1-0

**2012 BYU SUPERLATIVES** 



**OFFENSIVE NOTES** 2012 BYU FOOTBALL

#### **BYU OFFENSE BY THE NUMBERS**

Cody Hoffman snatched five touchdown receptions against NMSU, setting a new BYU record. Hoffman's five receiving touchdowns give him 11 for the year and 28 for his career, No. 3 in school history and just two behind No. 1, Austin Collie.

Senior quarterback James Lark's six touchdown passes against the Aggies are the most touchdowns tossed by a player in his first career start at BYU. He is the 10th player in school history to throw six in a game. He quadrupled his career TD passes from 2 to 8.

Lark's 384 passing yards were the most since Max Hall threw for 389 against Colorado State in 2008. 384 passing yards are the most by a BYU quarterback in his first career

With 62 more yards vs. NMSU to give him 744 in 2012, freshman running back Jamaal Williams passed Ronney Jenkins for the most rushing yards by a true freshman at BYU. He is currently tied with Jenkins for most rushing scores by a true freshman (11).

Hoffman now has 1,134 receiving yards on the season with a career-best 182 vs. New Mexico State. He is BYU's first 1,000 yard receiver since 2008 (Collie/Pitta). His 1,134 yards are good for No. 18 nationally and is the sixth-best single-season mark in school history.

#### #13 | RILEY NELSON | QB | 6-0 | 199 | SR. | LOGAN, UTAH | UTAH STATE



• Named to 2012 Davey O'Brien and Maxwell Award Watch Lists

• Named 2012 team captain

- FBS Independent Co-Offensive Player of the Week (9/2)
- Set career high for a half with 244 passing yards vs. Weber St.
- Threw three touchdowns vs. Idaho
- 335 passing yards at San Jose State
- No. 3 all-time at BYU in career QB rushing yards with 845

С	AR	EΕ	RI	HIG	HS

Passing Yards	363, @Hawai'i (2011)
Att	51, twice
Comp	28, twice
Passing TD	3, six times
Rush Att	23, @TCU (2011)
Rush YDS	95, @Air Force (2010)
Rushing TD	1, six times

012 PASSING STATS RUSHING STATS															
GP	EFFIC	COMP	ATT	YDS	Y/A	PCT	LNG	INT	TD	ATT	YDS	Y/A	LNG	TD	
9	120.53	181	306	2.011	6.6	59.2	53	12	13	85	183	2.2	20	1	

#### #2 | CODY HOFFMAN | WR | 6-4 | 215 | JR. | CRESCENT CITY, CALIF. | DEL NORTE HS



- 2012 Sl.com All-America Honorable Mention
- 2012 Phil Steele All-Independent First Team
- No. 28 nationally in total receiving yards (1,134)
- Caught a pass in 31 straight games and 37 of 38 career games
- · Has seven 100-yard receiving games this year, 13 for career
- Set school record with 5 touchdowns vs. New Mexico State

**CAREER HIGHS** Receptions Receiving Yards 13, @San Jose St (2012) 182, @NMSU (2012) Receiving TD Long Reception 5 @NMSH (2012) 64, @NMSU (2012) All-Purpose Yards 277, Utah (2011)

TAX TAX					
2012 RECEIV	NG STATS			KICK RETUR	N STATS

GP	REC	YDS	Y/R	LNG	TD	KR	YDS	AVG	LNG	TD
12	90	1,134	12.6	64	11	3	72	24.0	34	0

#### #21 | JAMAAL WILLIAMS | RB | 6-0 | 190 | FR. | FONTANA, CALIF. | SUMMIT HS



GP

- Most rushing yards (744) by a true freshman at BYU
- Phil Steele All-Independent Second Team
- Most individual rushing yards in a single game for BYU since 2007
- Scored four touchdowns at Georgia Tech (3 rush/1 receiving)
- Phil Steele Midseason All-Independent 2nd Team
- First back-to-back 100-yard rushing game at BYU since 2009

Rushing Yards 155 , Hawai'i (2012) 49, Idaho (2012) Long Rush 3. @ Georgia Tech (2012) Rushina TD Receptions 7, @Notre Dame (2012) Receiving Yards 76. Oregon St. (2012) Receiving TD 1, @Georgia Tech (2012) Long Reception 39, @Georgia Tech (2012) (2012)

6, Washington St. (2012)

101, Washington St. (2012) 2, Washington St. (2012)

9, @NMSU (2012)

1, four times

27, two times

80, @Hawai'i (2011)

3, three times (2012) 53, Weber State (2012)

187, @NMSU (2012)

Long Reception 25, Washington St. (2012)

All-Purpose Yards 101, Washington St. (2012)

Rushing Attempts 28. @Georgia Tech (2012)

**CAREER HIGHS** 

CAREER HIGHS

CAREER HIGHS

Receptions

Receiving Yards

Long Reception

Receiving TD

Rushing Att.

Rushing Yards

All-Purpose Yards

Receptions

Receiving Yards

Receiving TD

SIAIS	RECEIVING STATS All-purpose Yards							Yards 1	85, Hawai'i (2
ATT	YDS	Y/A	LNG	TD	REC	YDS	Y/R	LNG	TD
151	744	4.9	49	11	25	288	11.5	39	1

#### **#82 | KANEAKUA FRIEL** | TE | 6-5 | 250 | JR. | KANEOHE, HAWAI'I | KAMEHAMEHA HS



- Phil Steele All-Independent Second Team
- College Football Performance Awards National Tight End of the Week (9/2)
- FBS Independent Player of the Week (9/2)
- Six receptions for 101 yards in season opener vs. Washington St.
- Second-most receiving touchdowns on the team (5)

#### 2012 RECEIVING STATS

GP	REC	YDS	Y/R	LNG	TD
12	30	308	10.3	25	5

#### #12 | JD FALSLEV | WR | 5-8 | 184 | JR. | LOGAN, UTAH | SKYVIEW HS



- Finished the 2012 season opener against WSU with five receptions for 55 vards
- Had one rush for 53 yards and one reception for six yards vs. Weber State
- · Career high 9 receptions for 68 yards at New Mexico State
- Career best 187 all-purpose yards at NMSU

2012 RUSHING STATS RECEIVING STATS											
GP	ATT	YDS	Y/A	LNG	TD	REC	YDS	Y/R	LNG	TD	
12	17	104	6.1	53	0	33	251	7.6	21	2	

#### 3rd Down Conversions . . . . . . . . . . . . . . . . . 45.08% (34)

BYU OFFENSE IN THE NCAA (as of 12/4)

Red Zone Conversions . . . . . . . . . . . . 80.0% (T-73) Tackles for Loss Allowed. . . . . . . . . 5.25 (T-45)

#### INDIVIDUAL

**TEAM** 

Total Offense ..... Riley Nelson, 243.78 (55) Total Passing Yards. . . . Riley Nelson, 2,011 (84) Passing Touchdowns . . . . . Riley Nelson,13 (78) Passing Yards/Game . . . . Riley Nelson, 223.4 (56) Pass Efficiency..........Riley Nelson, 120.53 (85) Receptions/Game . . . . Cody Hoffman, 7.50 (T-12) Receiving Yards/Game . . . Cody Hoffman, 94.50 (20) Total Receiving Yards . . Cody Hoffman, 1,124 (18) Receiving Touchdowns..Cody Hoffman, 11 (T-11) Rushing Yards . . . . . Jamaal Williams, 744 Rushing Touchdowns . .Jamaal Williams, 11 (T-45) All-Purpose Yards... Cody Hoffman, 1,206 (T-82) All-Purpose Yards/Game Cody Hoffman, 100.5 (T-97)

#### MAGIC NUMBERS RECORD UNDER MENDENHALL

Scores 24 points or more	5-8
Scores less than 24 points 8-	-21
Scores more than 30	9-3
Scores more than 40	1-2
Scores more than 50	2-1

#### OTHER OFFENSIVE PLAYERS TO WATCH

#### #1 Ross Apo, WR

Apo had three receptions for 55 yards, including a 43-yarder at Georgia Tech. Against Idaho, Apo snagged four balls for 70 yards, including a season-best 53-yard deep ball. He has 29 catches for 302 yards and one touchdown. Named to Phil Steele All-Independent Second Team.

#### #17 Skyler Ridley, WR

Ridley stepped up in the season opener with six receptions for 54 yards and one touchdown. The first catch of his career was a seven yard touchdown in the back of the end zone. Has 20 receptions for 206 yards and one touchdown.

#### #76 Braden Hansen, OL

A 2012 Outland and Lombardi Watch List honoree, Hansen started 47 consecutive games for BYU before missing the Georgia Tech game with a groin injury. Hansen was recently named to the Phil Steele All-Independent First Team. He returned to start at center the final two games of the regular season.

#### #75 Braden Brown, OL

A converted tight end, Brown is now a senior leader at offensive tackle on the line. Brown has started 38 consecutive games for BYU. He was recently named to the Phil Steele All-Independent Second Team.

#### #7 James Lark

BYU's senior backup, Lark seized his opportunity to start vs. New Mexico State, completing 34 of 50 passes for 384 yards and six touchdowns. He is the 10th Cougar to throw six touchdown passes in a game.

2012 BYU FOOTBALL OFFENSIVE NOTES

CHART TOPPERS
Quarterback Rushing Yards (Career)         1. Virgil Carter.       1,225         2. Steve Young.       1,084         3. Rilley Nelson.       845
Touchdown Passes (Career)         1. Ty Detmer
Passing Yards (Career)         1. Ty Detmer
100-yard receiving games (Season)         1. Austin Collie (2008)
100-yard receiving games (Career)         1. Austin Collie       17         2. Cody Hoffman       13
Receiving Yards (Career)         1. Austin Collie       3,255         4. Margin Hooks       2,841         5. Matt Bellini       2,635         6. Cody Hoffman       2,604
Receptions (Career)         221           1. Dennis Pitta         221           2. Margin Hooks         215           3. Phil Odle         204           4. Cody Hoffman         193
Receiving Touchdowns (Career)         1. Austin Collie       30         2. Eric Drage       29         3. Cody Hoffman       28
All-Purpose Yards (Career)         1. Curtis Brown       4,993         3. Harvey Unga.       4,540         4. Jamal Willis.       4,367         5. Cody Hoffman       3,938
Rushing Yards by a freshman (inc. redshirts)           1. Harvey Unga (2007)         1,227           2. Jamaal Williams (2012)         744
Rushing TD by a freshman (inc. redshirts)         1. Harvey Unga (2007)       13         2t. Jamaal Williams (2012)       11



#### THE BYU OFFENSE

- True freshman and 17-year old Jamaal Williams has been a huge part of the BYU offense. Williams is the school's leader in rushing yards by true freshman with 744 on the season. He is tied with Ronney Jenkins for the most rushing touchdowns (11) by a true freshman at BYU. He leads the team in total touchdowns with 12 and is second in all-purpose yardage with 1,032.
- Wideout Cody Hoffman leads BYU in receiving in 2012. Hoffman currently has 90 receptions for 1,134 yards and 11 touchdowns, all career highs. The junior picked up his seventh 100-yard receiving game of the season at New Mexico State with 12 receptions, a career best 182 yards and a school record five touchdowns. His 1,134 receiving yards are No. 18 nationally and 90 receptions are tied for No. 10. He is averaging 94.5 yards per game and 12.6 yards per reception. He has caught a pass in 31 straight games and in 37 of 38 career games.
- BYU is winning all four quarters. BYU has dominated the second quarter 129-27. The Cougars have a slight edge in the third quarter 60-53 and have outscored opponents 91-38 in the final frame. With the help of a 28-point output in the first quarter vs. Idaho, BYU is winning the first 15 minutes 70-58. The Cougars are outscoring opponents in a game by an average of 29.2 points to 14.7 points.
- Fifteen different players have scored touchdowns this year, tied for No. 10 nationally as BYU has been able to spread the ball around in 2012. Williams leads with 12, Hoffman has 11, Friel has five and Taysom Hill has four while the rest go Lasike (2), Mahina (2), Falslev (2) and then Lark, Alisa, Apo, Ridley, Raymond, Foote, Mendenhall and Nelson all with one each. Williams is the only player with both a rushing score and a receiving score.
- JD Falslev has been a versatile option for the Cougars in 2012. Falslev has returned kicks, punts, played running back, receiver and is the holder on field goals. On offense, Falslev is second on the team with 33 catches for 251 yards and two touchdowns. He also has 17 carries for 104 yards, including a 53-yard rush
- BYU has been a bigger risk taker in 2012, going for it on fourth down 28 times, compared to 14 in 2011. The Cougars are tied for No. 8 nationally, converting 71.43 percent of the time (20-28) on fourth down. In return, BYU is holding the ball for 32:18 minutes a game, No. 14 in the country.

	-		tes a game, No. 14 in the		(20-28) OH IOUITH GOWN.
OFFENSI	/E PLAYERS SEASON (2	2012)/CARE	ER HIGHS IN A GAME		
Rec. Rec. Yds Rec. TD Long Rec.	#1 ROSS APO WR 4, WSU/ 5, three times 70, Idaho/71, ISU '11 1, Hawai'i/2, two times 53, Idaho/same	Comp. Attempts Pass Yds	#13 RILEY NELSON QB 28, twice/same 51, twice/same 335, @SJSU/363, @ Hawai'i '11	Rushes Rush Yds Rush TD Long Rush	#33 PAUL LASIKE RB 12, Idaho/same 44, Idaho/same 2, Hawai'i/same 11, @NMSU/same
Rec. Rec. Yds Rec. TD	CODY HOFFMAN WR 13, @SJSU./same 182 @NMSU/same 5 @NMSU/same	Rushes Rush Yds Rush TD	3, Idaho/3, six times 53, Idaho/57, ISU '11 14, twice/23, @TCU '11 49, Idaho/95, @AF '10 1 @GT/1, six times	Rec. Yards Rec. TD Long Rec.	1, Hawai'i/same 25, Hawai'i/same 0/same 25, Hawai'i/same
Long Rec.	64 @NMSU/same	Long Rush	20, @Utah/32, @TCU '11	Rushes	ZED MENDENHALL FB 2 @NMSU/same
Comp. Attempts Pass Yds Pass TD Long Pass	#4 TAYSOM HILL QB 24, Utah State/same 36, Utah State/same 235, Utah State/same 2, Hawai'i/same 28, Utah State/same	Rec. Rec. Yds Rec. TD Long Rec.	7 SKYLER RIDLEY WR 6, WSU/ same 54, WSU/same 1, WSU/same 24, @GT/same	Rush TD Long Rush Rec.	3, @NMSU/same 1, @NMSU/1, two times 2, @NMSU/same 2, Hawai'i/twice 9, Hawai'i/12, @Utah '10 1, @NMSU/same
Rushes Rush Yds Rush TD	19, Utah State/same 143, Hawai'i/same 2, Weber St./same	Rec. Rec. Yds	B RICHARD WILSON TE 2, Oregon St./3, SJSU. '11 32, Weber St./66, SJSU '11	Long Rec.	8, Hawai'i/11, @Colo. St. '10 42 MICHAEL ALISA RB
Long Rush	68, Hawai'i/same	Rec. TD Long Rec.	0/1, SJSU. '11 32, Weber St./35, SJSU '11	Rushes Rush Yds Rush TD	17, @Boise St/20, @Oregon St. '11 56, @Utah/99, Idaho '11 1, Weber St. /1, 4 times
Rushes Rush Yds Rush TD Long Rush Rec. Rec. Yards	3, twice/same 12,@ GT/same 0/same 13, @GT/same 0/1, UCLA '09 0/3, UCLA '09	Rushes Rush Yds Rush TD Long Rush	JAMAAL WILLIAMS RB 28, @GT/same 155, Hawai'i/same 3, @GT/same 49, Idaho/same 7, @ Notre Dame/same	Long Rush Rec. Rec. Yards Rec. TD	1, Weber St./1, 4 times 21, Weber St./42, ISU '11 2, twice3, @Ole Miss '11 10, @Utah/28, @Ole Miss '11 0/1, @TCU '11 7, two times/26, @Ole Miss '11
Rec. TD Long Rec.	0/3, UCLA '09	Rec. Yards Rec. TD Long Rec.	, 0	Rec. Rec. Yds	2 KANEAKUA FRIEL TE 6, WSU/same 101, WSU/same
Rec. Rec. Yds	#12 JD FALSLEV WR 9, @NMSU/same 68, @NMSU/80, @	Rushes	#27 DAVID FOOTE RB 10, twice/same	Ü	2, WSU/same 25, WSU/same
	Hawai'i '11 1, two times/1, four times 21, WSU/27, two times 3, three times/same 53, Weber St./same 53, Weber St./same 0/same	Rush Yds  Rush TD  Long Rush  Rec.  Rec. Yards  Rec. TD  Long Rec.	52, @NMSU/61, @ Hawai'i '11 0/1, @Colorado St. '10 20, Hawai'l/56, @Hawai'i '11 3, Oregon St./same 33, @SJSU/same 1 @SJSU/same 20, @SJSU/31, UTEP '10	Rec. Yds Rec. TD Long Rec.	84 DEVIN MAHINA TE 2, Oregon St./2 four times 24, Oregon St./32 @Utah '10 1, twice/same 19, Oregon St./22 @Utah '10

**DEFENSIVE NOTES** 2012 BYU FOOTBALL

#### **BYU DEFENSE BY THE NUMBERS**

BYU has allowed more than 24 points only one time this season (42 vs. Oregon State). The last time BYU held all but one opponent to 24 or less points was in 1979. The Cougars are No. 5 in scoring defense, giving up an average of 14.7 points per game.

The Cougars finish the regular season as the No. 3 total defense. BYU has held its opponents to an average of 266.3 yards per game, the lowest since 1974 when the Cougars held offenses to an average of 261 yards.

BYU's defensive unit kept opposing offenses out of the end zone for 13 consecutive quarters during the season, not allowing an offensive touchdown and just three total points. The Cougars also held opponents to 11 scoreless halves

BYU's premier linebacker and CBSSports.com All-America Second Team honoree Kyle Van Noy continually brought pressure in the backfield during the regular season wracking up 18.5 tackles for loss and 11.5 sacks.

61.54

The percentage of time BYU opponents have scored inside the red zone. The mark is good for the No. 1 spot in the nation. Of offenses' 26 attempts in the red zone, the Cougars have held them to only 16 scores.

#### #3 | KYLE VAN NOY | LB | 6-3 | 235 | JR. | RENO, NV | MCQUEEN HS



CBSSports.com All-America Second Team

• AP All-America Third Team, Sl.com honorable mention

• Phil Steele All-America 3rd Team, All-Independent First Team

• Named to 2012 Lombardi and Nagurski Trophy Watch Lists

• Leads the team with 18.5 tackles for loss and 11.5 sacks

Recorded a career-high three sacks at NMSU

#### CAREER HIGHS

10, two times 9, vs. Idaho (2011) Solo 4, two times 5, vs. Tulsa (2011) Assisted Sacks 3, at New Mexico State (2012)

- 1	LUIZ DEI I	LITOITE OI	710												
	GP	SOLO	AST	TOT	TFL/YDS	SACK	YDS	INT	YDS	FF	FR	FRYD	QBH	PBU	BLKD
	12	32	13	45	18.5/110	11.5	86	1	9	5	0	0	8	5	1

#### #44 | BRANDON OGLETREE | LB | 5-11 | 228 | SR. | MCKINNEY, TEX. | MCKINNEY HS



Team captain

- Named to 2012 Lott Trophy Watch List
- Phil Steele All-Independent First Team
- Tied a career-high 2.5 tackles for loss against Boise State
- Two TFL, one PBU and one QBH and seven tackles vs. Hawai'i
- · Leads the No. 3 defense with 92 tackles

#### CAREER HIGHS

Tackles 12, at Utah (2012) 8, vs.San Jose St. (2011) Solo Assisted 9, at New Mexico State (2012)2.5 two times

0.5 at Colorado St. (2010)

GP	SOLO	AST	TOT	TFL/Y	SACK	YDS	INT	YDS	FF	FR	FRYD	QBH	PBU	BLKD
12	43	49	92	11.5/24	0.0	0	0	0	0	0	0	1	4	0

#### #2 | SPENCER HADLEY | LB | 6-1 | 227 | JR. | CONNELL, WASH. | CONNELL HS



Recorded a career-high two sacks against Weber State

- Had 10 tackles, two tackles for loss and 1.5 sacks against Utah
- Forced a fumble against Utah State and added 1.5 TFL
- Recovered a fumble and ran two yards for a TD vs. Idaho
- Ended the regular season with a team-high 2 fumble recoveries

• Phil Steele Midseason All-Independent Second Team

#### CAREER HIGHS

12, at Texas (2011) 7, at Texas (2011) Tackles Solo Assisted 5. at Texas (2011) 2, two times Sacks 2 vs. Weher State (2012)

#### 2012 DEEENSIVE STATS

GP	SOLO	AST	TOT	TFL/Y	SACK	YDS	INT	YDS	FF	FR	FRYD	QBH	PBU	BLKD
12	27	25	52	9/33	3.5	25	0	0	1	2	3	2	1	0

#### #7 | PRESTON HADLEY | DB | 6-0 | 200 | SR. | PLEASANT GROVE, UTAH | SNOW COLLEGE



2012 DEFENSIVE STATS

Phil Steele All-Independent Second Team

• Named FBS Independent Defensive Player of the Week for his performance against Hawai'i that included six tackles, two pass breakups, one sack and one forced fumble

 Recorded first interception as a Cougar right in front of the goal line to protect a score against Utah State

YDS

#### CAREER HIGHS

QBH

CAREER HIGHS

11, at OregSt (2011) Tackles Solo 6. vs. Utah State (2012) 6, vs.Weber State (2012) Assisted 1. five times Sacks 1,two times

PBU

BLKD

0

8, two times (2012)

4, two times (2012)

2. vs. Utah St. (2012)

6. at Boise State (2012)

3. vs. Utah State (2012)

#### 28 58 3/15 1.0 9 1 0 0 0 2

#### #47 | EZEKIEL ANSAH | DL/LB | 6-6 | 270 | SR. | ACCRA, GHANA| PRESBYTERIAN BOYS SCHOOL

YDS

FR

FRYD

Tackles

Assisted

Solo

TFI

Phil Steele All-Independent First Team

TFL/Y SACK

• Led defense against Boise State with a career-high eight tackles

• Against Utah State had a career-high three TFL and two sacks, also tacking on two quarterback hurries

Tied a career high with a team-leading eight tackles against GT

Solid contributor to No. 3 defense

TOT

2012 DEFI	ENSIVE ST	AIS												
GP	S0L0	AST	TOT	TFL/Y	SACK	YDS	INT	YDS	FF	FR	FRYD	QBH	PBU	BLKD
12	30	27	57	13/37	4.5	20	0	0	0	0	0	6	8	0

#### BYU DEFENSE IN THE NCAA (as of 12/4) **TEAM**

Iotal Detense
Passing Defense
Rushing Defense
Scoring Defense14.7 (5)
First Downs Allowed 14.8 (T-3)
3rd Down Conversions 27.71% (3)
4th Down Conversions
Red Zone Conversions 61.54% (1)
Sacks/Game 2.58 (T-22)
Tackles for Loss/Game 6.83 (T-24)

#### INDIVIDUAL

Interceptions	. Daniel Sorensen, 3 (T-62)
Int return yards	Jordan Johnson, 64 (T-71)
	. Kyle Van Noy, 11.5 (T-10)
Tackles for loss	. Kyle Van Noy, 18.5 (T-11)
	.Ezekiel Ansah, 13.0 (T-51)
	Jordan Johnson, 14 (T-27)
Fumbles Forced	Kyle Van Noy, 5 (T-4)

# MAGIC NUMBERS RECORD UNDER MENDENHALL

Allows 24 points or less 65-	8
Allows more than 24 points8-2	1

#### OTHER DEFENSIVE PLAYERS TO WATCH

#### #98, Romney Fuga, DL

Recently named to the 2012 Phil Steele All-Independent Second Team. Fuga helps stuff the run for the No. 2 rushing defense which ended the regular season allowing just 84.25 yards per game.

#### #6 Jordan Johnson, DB

Named to the Phil Steele All-Independent First Team. Johnson picked off a pass and returned it for 64 yards in the season opener. He continues to be a threat in the backfield, totaling a career-high six tackles, 1.0 TFL and two PBU against San Jose State.

#### #4 Uona Kaveinga, LB

Named to 2012 Butkus Award Watch List, Kaveinga is an asset to the No. 3 defensive unit. The senior recorded his first career interception in BYU's season opener. In the Cougars' next game against Weber State, the USC transfer recovered a fumble for 23 yards. At Georgia Tech, he posted a career-high 2.0 tackles for loss.

#### #9 Daniel Sorensen, DB

Named to the Phil Steele All-Independent First Team. Sorensen forced a fumble against Weber State and came up with the recovery before recording an interception against Hawai'i. He led the defense against Notre Dame with a career-high 10 tackles. Sorensen picked off the ball for his third interception this season at SJSU and rallied for a career-high six solo tackles.

#### #52 Russell Tialavea, DL

The 6-foot-3, 265 pounder returns to the Cougar squad after a mission for his senior season. Tialavea has blocked two PATs (Weber St., SJSU) and a field goal (Utah). He also recovered fumbles against Utah State and Idaho. Against SJSU, Tialavea recorded career highs in TFL (1.5), sacks (1.0) and total tackles (5).

#### #20 Craig Bills, DB

Bills earned letterman honors as a true freshman and saw action in all 13 games. After returning from a mission, Bills led the team with a careerhigh 10 tackles against SJSU.

#### #90 Bronson Kaufusi

The true freshman has already made a name for himself after returning home from a misson just before fall camp. Kaufusi had a career night against New Mexico State with career highs in TFL (2.0), sacks (1.5) total tackles (5) and assisted tackles (3).

2012 BYU FOOTBALL **DEFENSIVE NOTES** 

#### THE BYU DEFENSE

• BYU is No. 3 nationally in total defense. After returning seven starters from the No. 13 defensive unit in 2011, the Cougars continued to climb the nationally rankings during 2012, finishing the regular season No. 3 in the nation in total defense, ranking behind only Alabama and Florida State. BYU has help opponents to an average of 266.3 yards per game, the lowest since 1974 when the Cougars held offenses to an average of 261 yards. The powerhouse defense holds six top-10 defensive rankings, including the No. 1 red zone defense, allowing scores just 61.54 percent of the time.

- One of everything almost... again. After being the only Division I player to record a statistic in each of the major defensive categories in 2011, junior linebacker Kyle Van Noy is back at it again in 2012. After blocking a Georgia Tech punt to set up a BYU score, the 6-foot-3, 235 pounder only needs a fumble recovery to duplicate his 2011 feat. The Bednarik Award, Nagurski Trophy and Lombardi Award watchlist honoree was recently named to the CBSSports.com All-America Second Team, AP Third Team and is an SI.com honorable mention. Van Noy leads the No. 3 defensive unit in four categories, including tackles for loss (18.5), sacks (11.5), quarterback hurries (8) and forced fumbles (5) - a school record. The junior playmaker is T-4th nationally in forced fumbles, T-10th in sacks and T-11th in tackles for loss.
- Stopping the run is often a theme and BYU is pretty good at it. After finishing 2011 ranked No. 19 in rushing defense, BYU's run-stopping effort continues to be a trend in 2012. BYU held Washington State's offense to -5 total yards rushing, the second time in three years allowing a team to negative rushing yards. The Cougars have held four teams under 50 yards rushing. BYU is No. 2 nationally in rush defense, holding opponents to 84.25 rushing yards per game. The Cougars defense against the run held five teams to their season low in rushing yards when facing BYU.
- Ezekiel Ansah has come a long way since 2010 when he had to be taught how to put football pads on. The defensive lineman/linebacker hybrid had a break out game against Boise State, finishing with a career-high eight tackles and 2.5 tackles for loss, while picking up his first career sack. With a 6-foot-6, 270-pound frame, "Ziggy" also batted down a pass and snuffed out a 4th down attempt from Boise State. The former 200-meter track athlete improved on those numbers against Utah State, wreaking havoc in the backfield for the Aggies defense and setting career highs in tackles for loss (3) and sacks (2), and tacked on two quarterback hurries. Ansah has tallied 13 total tackles for loss, 4.5 sacks, 8 pass breakups and 6 quarterback hurries entering BYU's bowl game.
- Behind enemy lines. The Cougars have tallied at least 5.0 TFL in 11 of 12 games in 2012 with a season-best 11.0 TFL against Utah. The Cougars are coming off an 8 TFL performance against New Mexico State where Kyle Van Noy led the defensive attack with 3.0 TFL while four other players also made their mark. BYU is T-No. 24 nationally in TFL, averaging 6.83 per game with 82 total.
- Top dogs. Five of the team's top eight tacklers are seniors and will be playing in their last game for BYU in the Poinsettia Bowl. Senior linebacker Brandon Ogeltree is leading the No. 3 defense in tackles, solo tackles and assisted tackles. Ogeltree has 92 tackles on the season, giving him an average of almost eight tackles per game. Preston Hadley, Ezekiel Ansah, Uona Kaveinga, Romney Fuga and Russell Tialavea join Ogeltree as other top senior defenders.

#2 SPENCER HADLEY LB

#6 JORDAN JOHNSON DB


6, two times/same Tackles

3, @Utah/same Assisted

0/same Sacks

5, two times/same Solo

1.0, @ SJSU/same TFL



BYU's defense tries to get off the field as quick as they can by forcing three-and-outs. The Cougars are forcing a three-and-out on 40.2 percent of opponent drives, good for the fifth-best mark in the nation. BYU trails only Florida State, Alabama, Wisconsin and Florida in forcing more three-and-outs. The defense is also ranked No. 9 in three-and-outs per game, averaging five each contest.

#9 DANIEL SORENSEN S #55 EATHYN MANUMALEUNA DL

Tackles

Assisted

Solo

TFL

#### DEFENSIVE PLAYERS SEASON (2012)/CAREER HIGHS IN A GAME

Tackles	10, at Utah/12, @Texas '11	Tackles	10, @Notre Dame/same	Tackles	5, @Utah/6, Nevada '10
Solo	4, three times/7, @Texas '11	Solo	6, @ SJSU/same	Solo	3, Weber St./4, @Texas '11
Assisted	6, @Utah/5, @Texas '11	Assisted	6, @Notre Dame/same	Assisted	3, @Utah/6, Nevada '10
TFL	2.0, two times/same	TFL	1.0, Utah St./2, @Utah	TFL	2.5, Weber St./same
Sacks	2.0, Weber St./same		St. '08	Sacks	1.5, Weber State/same
		Sacks	0/1, @Utah St. '08		
	#3 KYLE VAN NOY LB		#20 CRAIG BILLS S	#90	BRONSON KAUFUSI DL
Tackles	8, @Utah/10, two times	Tackles	10, @ SJSU/same	Tackles	5, @NMSU/same
Solo	6, @ SJSU/9, Idaho '11	Solo	5, @ SJSU/same	Solo	2, two times/same
Assisted	3, two times/4, two times	Assisted	5, @ SJSU/same	Assisted	3, @NMSU/same
TFL	4.5, @Utah/5, vs. Tulsa '11	TFL	0/same	TFL	2.0, @NMSU/same
Sacks	3.0, @NMSU/same	Sacks	0/same	Sacks	1.5, @NMSU/same
	#4 UONA KAVEINGA LB		#32 MIKE HAGUE DB		#93 SIMOTE VEA DL
			#32 WIRE HAGUE DB		
Tackles	4.5, @BSU/8, Utah St. '11	Tackles	3, Weber St./same	Tackles	2, two timessame
Solo	3, two times/5, Utah St. '11	Solo	2, WSU/same	Solo	2, two times/same
Assisted	3, four times/4, two times	Assisted	2, Weber St./same	Assisted	0/2, Idaho '11
TFL	2, @Georgia Tech/same	TFL	0/same	TFL	0/1, two times
Sacks	0.5, Weber St./same	Sacks	0/same	Sacks	0/1, New Mexico St. '11



#### #5 ALANI FUA LB #44 BRANDON OGLETREE LB 2.


3, Hawaii/same	Tackles	12, @Utah/same
two times/same	Solo	7, @Utah/8, San Jose St '11
four times/same	Assisted	9, @NMSU/same
0/1, two times	TFL	2.5, @BSU/same
0/1, two times	Sacks	0/.5 @Colorado St. '10

#47 EZEKIEL ANSAH DL
8, two timessame

6, @BSU/same 4, three times/same 3.0, vs. Utah St./same 2.0, Utah St./same

# #52 RUSSELL TIALAVEA DL

#7 PRESTON HADLEY CB 9, Web.St./11, @OregSt '11 Tackles 5, @SJSU/same Tackles 6, Utah State/same Solo 2, Idaho/3, New Mexico '08 Assisted 6, Weber St./same Assisted 4, @ SJSU/same 1, three times/same TFL 1.5, @ SJSU/same Sacks 1, Hawaii/same Sacks 1.0, @ SJSU/same



#98 ROMNEY FUGA DL

7, @Utah/9, Colo. St. '09

4, @Georgia Tech/same

4, three times/6, Colo. St.

1, twice/2, Colo. St. '09

2012 BYU FOOTBALL **SPECIAL TEAMS NOTES** 

#### BYU SPECIAL TEAMS BY THE NUMBERS

Senior punter Riley Stephenson leads the nation in punts over 50 yards with 26. Stephenson has also booted 24 punts inside the 20-yard line, good for a second-place tie nationally.

Ray Guy Award semifinalist and All-American punter Riley Stephenson has the secondbest mark nationally in punting with an average distance of 47.31 yards.

The number of blocked kicks by BYU. Russell Tialavea blocked a PAT against SJSU for his third blocked kick this season. Other blocked kicks came from Kyle Van Noy (blocked punt against Georgia Tech) and David Foote (blocked punt in the season opener).

Kick returner JD Falslev is averaging 26.5 yards per return on his 10 kick returns since becoming the full-time returner. The junior's first three returns were for distances of 44, 43 and 42 yards. Falslev also leads the team in punt returns with a 9.6 yard average.

BYU special teams are helping to flip the field, holding a No. 2 ranking in net punting with a net punt average of 42.15 yards to finish the regular season.

#### #99 | RILEY STEPHENSON | P | 6-0 | 205 | SR. | ST. GEORGE, UTAH | PINE VIEW HS



Named to CBSSports.com All-America Second Team

• AP and SI.com All-America Second Team

• Named 2012 Ray Guy Award Semifinalist

- Phil Steele All-America Third Team, All-Independent First Team
- No. 2 in nation in punting average, No. 1 in punts over 50 yards and No. 2 in punts inside the 20

#### CAREER HIGHS

9, @Utah (2009) 377, @Utah (2009) Yards Punt Average 53.3, @UTEP (2010) 67, UCF (2011) Long Punt Punts inside 20 7. vs. Tulsa (2011) 5 at TCLL (2010) Punts 50+

2012 KI	CKOFF	STATS				FIELD GOAL STATS							PAT STATS							
GP	NO	YDS	AVG	TB	0B	0-19	20-29	30-39	40-49	50+	FGM	FGA	PCT	LNG	BLK	XPM	XPA	PCT	PTS	
12	8	480	60.0	0	1	0-0	2-3	2-3	0-0	0-0	4	6	66.7	33	0	16	19	84.2	28	

2012 PUNTING STATS

PUNT	YDS	AVG	LNG	IN20	50+	FC	TB	BLK
51	2413	47.3	61	24	26	9	5	0

#### #37 | JUSTIN SORENSEN | K | 6-2 | 232 | SR. | SOUTH JORDAN, UTAH | BINGHAM HS



2012 KICKOFF STATS

59 3686 62 5 25

- 2011 Phil Steele All-Independent First Team, FBS All-Independent honorable mention
- FBS Independent Special Teams Player of the Week (11/12)
- Made a perfect 61 of 61 PATs in his career
- Passed 10,000 career kickoff yards against Weber State
- Knocked in two field goals again Georgia Tech FIELD GOAL STATS

#### CAREER HIGHS

9, UCLA (2008) Kickoffs Kickoff Yards 604, UCLA (2008) 70.0, three times Kickoff Average Touchbacks 5, two times Field Goals Made 3. @Texas (2011) Field Goals Att 4, @Hawai'i (2011) Long Field Goal 46, Utah (2011)

PAT STATS NO YDS AVG TB OB 0-19 20-29 30-39 40-49 50+ FGM FGA PCT LNG BLK XPM XPA PCT PTS 0-0 2-4 3-5 0-2 0-0 5 11 45.5 35 2 926 40

#### #27 | DAVID FOOTE | KR/RB | 5-11 | 200 | SR. | ST. GEORGE, UTAH | PINE VIEW HS



2012 Special Teams Captain

2

- Returned first career kick against Georgia Tech for 19 yards
- Has recorded seven tackles (3 solo) on special teams
- Also fourth on team in rushing (190 yards)

#### **CAREER HIGHS**

Kick Returns 1, twice Kick Return Yards 19, @Georgia Tech (2012) Kick Return Avg 19, @Gerogia Tech (2012) Long Kick Return 19, @Georgia Tech (2012)

DEFENSIVE STATS	KICK RETURN STATS	RECEIVING STATS	RUSHING STATS

-																	-			
	GP	S0L0	AST	TOT	KR	YDS	AVG	LNG	TD	REC	YDS	Y/R	LNG	TD	ATT	YDS	Y/A	LONG	TD	
	10	3	4	7	2	35	17.5	19	0	10	105	10.5	20	1	39	190	4.9	28	0	1

#### **#12 | JD FALSLEV** | KR/PR/H/WR | 5-8 | 184 | JR. | LOGAN, UTAH | SK<u>Y</u>VIEW HS



- 2012 Phil Steele All-Independent First Team
- Ran for a season-high 42-yard punt return vs. New Mexico St.
- Averages 8.9 yards per punt return
- Returned three kicks against Georgia Tech for 42, 43 and 44 Collected 182 all-purpose yards against Georgia Tech followed

by a career-best187 all-purpose yards against New Mexico St.

#### CARFER HIGHS

4, UNLV (2010) 69. @TCU (2011) Punt Ret, Yards Punt Return Avg. 34.5, @TCU (2011) 1, @TCU, (2011) Punt Return TD Long Punt Return 67. @TCU (2011)

PUNT RETURN STATS

		,,,,,				1									
GP	REC	YDS	Y/R	LNG	TD	KR	YDS	AVG	LONG	TD	PR	YDS	AVG	LONG	TD
12	33	251	7.6	21	2	10	265	26.5	44	0	24	230	9.6	42	0

#### BYU SP. TEAMS IN THE NCAA (25 of 12/4) **TEAM**

Punt Returns 8.93 (T-59)
Kick Returns24.32 (21)
Punting Average
Net Punting
Kickoffs
Opponent Kick Returns
Opponent Punt Returns 6.60 (41)
Field Goal Percentage 52.9% (119)
Field Goals Made
PAT Kicking

#### INDIVIDUAL

PAT Kicking . . . . Justin Sorensen, 92.6% (T-98) Punting..... Riley Stephenson, 47.31 (2) Field Goal %..... Riley Stephenson, 66.7% Field Goals Made . . . . . . Justin Sorensen, 5 Punt Return Average . . . . . JD Falslev, 9.58 (36) Kick Return Average..... JD Falslev, 26.5 Total Punt Return Yards . . . JD Falslev, 230 (T-22) Total Kick Return Yards..........JD Falslev, 265 Kick Return TD......0 Punt Return TD ......0

#### OTHER SPECIAL TEAMERS

#### #96 Reed Hornung, DS

A distant relative of legendary utility player, Paul Hornung, Reed looks to cap off his senior year with another solid effort in 2012. Originally from Minnesota, Hornung came from Snow College and has handled all the snapping duties since his sophomore season. He has three tackles.

#### #2 Cody Hoffman, KR/WR

BYU's top offensive target is also a threat on special teams as BYU's single-season leader in kickoff returns (36) and kickoff return yards (879) in 2011. Hoffman recorded the first kickoff return for a touchdown by a BYU player since 1998, a 93yard return vs. UCF in 2011. The junior's 34 yards early this season against Weber State moved him to No. 4 in career kickoff return yards at BYU (1,293). Hoffman hasn't been needed in the return game since early this season.

#### SPECIAL TEAMS LOOK

With an emphasis on special teams, the 2011 squad adopted an "old school" Cougar logo to represent the special teams. The Cougar head with the cap became the face of the team, donning special teamers practice gear along with the special teams flag carried out each game by a selected special teams player.



#### **HEAD COACH/DEF. COORDINATOR BRONCO MENDENHALL**

YEARS AT BYU

Entering 8th year as head coach, 10th at BYU YEARS OVERALL

Entering 24th year

During his eight seasons as the head coach at Brigham Young University, Bronco Mendenhall has returned the Cougars to the ranks of the nation's top teams. Taking over a BYU program in 2005 that was coming off three losing seasons, Mendenhall has guided his teams to eight straight bowl invitations, two outright conference championships and regular national top-25 rankings. The Cougars finished their first season as a football independent in 2011 with a 10-3 record and No. 25 final ranking to finish nationally ranked for the fifth time in six seasons. The 2012 team boasts the No. 3 ranked defense in the nation, allowing 266.3 yards per game.

Under his leadership, BYU has earned a 73-29 (.716) record to date to rank No. 12 in total wins among all teams in the nation during that span. The Cougars have received eight straight bowl invitations for the first time since a string of 17 consecutive bowls invitations from 1978 through 1994. Mendenhall is the only coach in BYU football history that will take his first eight teams to a bowl game.

Mendenhall has led BYU to bowl wins in five of the last six seasons to become the first Cougar teams to ever win five bowls in a six-year span. Nationally, BYU is one of only seven programs to win five bowl games in the last six seasons. The Cougars have also won 10 or more games in five of the past six seasons and five of Mendenhall's first seven seasons overall. In fact, only four programs have had more 10-win seasons over that span.



	MEN	IDENHA	LL COACHING RECORD
	YEAR	RECORD	BOWL/RESULT
	2005	6-6	Las Vegas (L 35-28, Cal)
	2006	11-2	Las Vegas (W, 38-8, Oregon)
	2007	11-2	Las Vegas (W, 17-16, UCLA)
	2008	10-3	Las Vegas (L, 31-21, Arizona)
1	2009	11-2	Las Vegas (W, 44-20, No. 18 Oregon State)
	2010	7-6	New Mexico (W, 52-24, UTEP)
	2011	10-3	Armed Forces (W, 24-21, Tulsa)
t	2012	7-5	Poinsettia Bowl (Dec. 20, 5:00 p.m. PT)
ĺ	TOTAL	73-29	5-2 bowl record, won three straight

BYU's success under Mendenhall is also evident in the national rankings and NCAA statistics. BYU has finished ranked in the top 25 in the various national statistical categories 127 times in the past eight seasons (47 offense, 58 defense, 20 special teams, 2 misc.). The Cougars have achieved 78 top-15 statistical rankings, 58 top-10 rankings and 27 top-5 rankings in that span. The Cougars have also been ranked in the top-25 polls during each of the past six seasons and finished ranked No. 12 following the 2009 season -- the program's highest final ranking since finishing No. 5 in 1996.

Another hallmark of Mendenhall's program has been the emphasis on balance and priorities in the many other facets of life outside of football. Reflecting that emphasis, BYU consistently received the most academic allconference honorees each season as a conference member is tied for third nationally for Academic All-America recipients over Mendenhall's seven seasons at the helm. Seven Cougar student-athletes have been named ESPN Academic All-Americans in that span. Among all FBS schools only Penn State and Nebraska have had more during that period.

He began his coaching career as a graduate assistant at his alma mater, Oregon State. He later coached at Snow College, Northern Arizona, became the youngest defensive coordinator in the Pac-10 at Oregon State and went to Louisiana Tech and New Mexico before coming to BYU as a defensive coordinator in 2003.

Hailing from Alpine, Utah, Mendenhall is married to Holly Johnston of Missoula, Mont. They have three sons, Cutter, Breaker and Raeder.

#### COACHING EXPERIENCE

Brigham Young (2003-present) Head coach (2005-present) Defensive Coordinator (2003-04)

New Mexico (1998-2002) Assistant Head Coach (2002) Defensive Coordinator; Secondary (1998-2002)

Louisiana Tech (1997) Secondary

Oregon State (1995-96) Defensive Coordinator; Secondary (1996) Defensive Line (1995)

Northern Arizona (1993-94) Co-Defensive Coordinator; Secondary (1994) Secondary (1993)

Snow College (1991-92) Defensive Coordinator; Secondary

Oregon State (1989-90) Graduate Assistant; Defensive Line

#### PLAYING CAREER

Two-year starter at Oregon State (1986-87); Played safety and linebacker; Team Captain ('87); Leo Gribkoff Memorial Award ('87) given to the most inspirational player; played at Snow College JC (1984-85) and was a Gridwire All-American; Team Captain; NJCAA National Champions (11-0); played at American Fork H.S. (1980-83)

#### **EDUCATION**

American Fork High School (1984) Oregon State (1988; B.S., Phys. Ed.) Oregon State (1990; Masters of Education, Exercise Physiology)

# **HOMETOWN**

Alpine, Utah

#### PERSONAL/FAMILY

Married to Holly Johnston of Missoula, Mont. They have three sons, Cutter, Breaker and Raeder. His older brother, Mat, played football at BYU from 1975-79, before spending four years in the NFL with the Washington Redskins, Another brother, Marty, was a former Mr. Utah bodybuilder. Mendenhall's father, Paul, was a defensive end at BYU from 1953-54.

#### **BYU OFFENSIVE STAFF**

Off. coord./QBs **Brandon Doman (Field)** 2011-present BYU offensive coordinator and quarterback coach; 2005-10 quarterbacks coach

#### Asst. Head Coach/TE Lance Reynolds (Booth)

2011-present BYU assistant head coach and tight ends coach; 2004-10 BYU assistant head coach and running backs coach; 2001-03 BYU assistant head coach and offensive line; 2000 BYU assistant head coach, offensive coordinator; and running backs coach; 1985-99 BYU running backs coach; 1983-84 BYU junior varsity coordinator; 1982 Ricks College assistant head coach and offensive coordinator; 1981 Snow College assistant head coach, offensive coordinator and running backs; 1979-80 BYU graduate assistant.

#### RB/Recruiting Joe Dupaix (Field)

2011-present BYU running backs coach and recruiting coordinator; 2008-10 US Naval Academy slotbacks coach; 2004-07 Cal Poly offensive coordinator and quarterbacks coach: 2001-03 Cal Poly quarterbacks coach: 1999-00 Riverton (UT) High assistant coach; 1998-99 Univ. of Missouri-Rolla quarterbacks and receivers coach.

#### Offensive line Mark Weber (Field)

2007-present BYU offensive line coach; 2006 North Carolina offensive line coach: 2004-2005 Fresno State offensive line coach; 1997-2003 UCLA offensive line coach; 1994-1996 UNLV assistant head coach and offensive line coach: 1993 Nevada assistant head coach and offensive line coach; 1991 Missouri Western State College defensive line coach; 1987-1990 Oregon State offensive line coach; 1985-1986 West Texas State; 1983-1984 Eastern New Mexico; 1982 Snow College; 1980-1981 Idaho State graduate assistant; 1979 Los Angeles Valley College assistant.

Wide receivers Ben Cahoon (Field) 2011-present BYU wide receivers coach

Grad. Asst. (Offense) Kelly Bills (Booth) Grad. Asst. (Offense) **Andrew George (Booth)** 

#### **BYU DEFENSIVE STAFF**

#### **Defensive Line**

Steve Kaufusi (Field)

2002-present BYU defensive line coach: 1997-01 Utah defensive ends coach; 1995-96 Utah defensive line coach; 1994 Utah graduate assistant.

#### Inside Linebackers Paul Tidwell (Field)

2011-present BYU inside linebackers coach; 2005-10 BYU inside linebackers/recruiting coordinator; 2004 BYU special teams coordinator; 2002-03 BYU running backs/special teams coordinator; 2000-01 BYU running backs/recruiting coordinator: 1999-00 Louisiana Tech tight ends and special teams coach; 1998 Louisiana Tech defensive backs coach; 1995-97 Eastern Arizona Junior College head coach; 1988-94 Snow College head coach; 1984-87 Snow College defensive coordinator; 1979-83 North Sanpete (Mt. Pleasant, UT) head coach; 1978 Richfield High (Richfield, UT) head coach.

#### Outside Linebackers Kelly Poppinga (Booth)

2011-present BYU outside linebackers coach; 2010 BYU defensive graduate assistant and interim outside linebacker coach; 2009 BYU defensive intern.

#### Secondary/SP Teams Nick Howell (Field)

2011-present BYU secondary coach and special teams coach: 2010 BYU outside linebackers coach: 2008-09 BYU defensive graduate assistant; 2007 BYU defensive intern; 2004-06 Ben Lomond High (Ogden, UT) head coach; 2003 Weber High (North Ogden, UT) defensive coordinator; 2002 Sky View High (Smithfield, UT) defensive line coach.

Grad. Asst. (Defense) Grad. Asst. (Defense)

Jason Walker (Booth) Jason Kaufusi (Booth) 2012 BYU FOOTBALL BYU BOWL HISTORY

# BYU BOWL HISTORY - BYU STATISTICS (records in bold)

SEASON	BOWL	OPPONENT	RESULT	RUSH ATT	RUSH YDS	RUSH TD	PASS ATT	PASS COMP	PASS YDS	PASS TD	INT	TOTAL YDS
1974	FIESTA	OKLAHOMA STATE	L 16-6	36	130	0	31	15	181	0	3	311
1976	TANGERINE	OKLAHOMA STATE	L 49-21	26	46	1	34	23	209	1	4	255
1978	HOLIDAY	NAVY	L 23-16	33	74	1	34	16	181	1	2	255
1979	HOLIDAY	INDIANA	L 38-37	30	140	2	43	28	380	2	3	520
1980	HOLIDAY	SMU	W 46-45	24	-2	2	49	32	446	4	1	444
1981	HOLIDAY	WASHINGTON ST	W 38-36	32	69	1	44	28	368	3	0	437
1982	HOLIDAY	OHIO STATE	L 47-17	18	60	0	46	28	352	2	1	412
1983	HOLIDAY	MISSOURI	W 21-17	25	106	1	37	25	328	2	3	434
1984	HOLIDAY	MICHIGAN	W 23-17	27	112	1	49	35	371	2	3	483
1985	CITRUS	OHIO STATE	L 10-7	22	88	0	50	26	261	1	4	349
1986	FREEDOM	UCLA	L 31-10	43	73	1	43	25	221	0	3	294
1987	ALL-AMERICAN	VIRGINIA	L 22-16	26	95	1	61	37	394	1	1	489
1988	FREEDOM	COLORADO	W 20-17	42	152	0	28	15	168	2	1	322
1989	HOLIDAY	PENN STATE	L50-39	23	75	3	59	42	576	2	2	651
1990	HOLIDAY	TEXAS A&M	L 65-14	21	-12	0	32	15	197	2	1	185
1991	HOLIDAY	IOWA	T 13-13	33	80	0	44	29	350	2	1	430
1992	ALOHA	KANSAS	L 23-20	32	142	1	31	15	262	1	1	318
1993	HOLIDAY	OHIO STATE	L 28-21	25	50	0	44	25	389	3	1	439
1994	COPPER	OKLAHOMA	W 31-6	33	71	0	46	32	485	4	0	556
1996	COTTON	KANSAS STATE	W 19-15	36	59	0	36	21	291	2	1	350
1998	LIBERTY	TULANE	L41-27	25	54	2	44	27	267	2	1	321
1999	MOTOR CITY	MARSHALL	L21-3	30	-16	0	29	16	220	0	1	204
2001	LIBERTY	LOUISVILLE	L 28-10	32	84	1	38	18	192	0	3	276
2005	LAS VEGAS	CALIFORNIA	L35-28	27	94	1	53	35	352	3	2	446
2006	LAS VEGAS	OREGON	W 38-8	31	173	3	47	28	375	2	2	548
2007	LAS VEGAS	UCLA	W 17-16	28	34	0	35	21	231	2	1	265
2008	LAS VEGAS	ARIZONA	L31-21	32	116	2	46	30	328	1	1	444
2009	LAS VEGAS	OREGON STATE	W 44-20	35	116	2	30	19	192	3	0	308
2010	NEW MEXICO	UTEP	W 52-24	50	219	3	36	26	295	4	2	514
2011	ARMED FORCES	TULSA	W 24-21	40	94	1	40	17	250	3	2	344
TOTAL	30 GAMES	26 OPPONENTS	12-17-1	889	2,446	30	1,204	728	8,881	57	50	11,337

## BYU BOWL HISTORY - OPPONENT STATISTICS (records in bold)

SEASON	BOWL	OPPONENT	RESULT	RUSH ATT	RUSH YDS	RUSH TD	PASS ATT	PASS COMP	PASS YDS	PASS TD	INT	TOTAL YDS
1974	FIESTA	OKLAHOMA STATE	L 16-6	55	180	1	18	7	77	1	0	257
1976	TANGERINE	OKLAHOMA STATE	L 49-21	70	375	6	10	3	38	0	0	413
1978	HOLIDAY	NAVY	L 23-16	58	214	1	14	8	138	1	0	352
1979	HOLIDAY	INDIANA	L 38-37	59	183	3	30	11	171	1	1	354
1980	HOLIDAY	SMU	W 46-45	66	393	4	11	6	53	1	0	446
1981	HOLIDAY	WASHINGTON ST	W 38-36	53	245	5	25	8	106	0	2	351
1982	HOLIDAY	OHIO STATE	L 47-17	66	329	6	19	11	132	0	0	461
1983	HOLIDAY	MISSOURI	W 21-17	64	266	2	16	7	86	0	2	352
1984	HOLIDAY	MICHIGAN	W 23-17	49	120	1	15	7	82	1	1	202
1985	CITRUS	OHIO STATE	L 10-7	42	133	0	36	19	196	0	0	329
1986	FREEDOM	UCLA	L 31-10	49	423	3	21	8	95	1	1	518
1987	ALL-AMERICAN	VIRGINIA	L 22-16	43	187	2	19	10	162	1	2	349
1988	FREEDOM	COLORADO	W 20-17	60	273	2	16	5	64	0	2	337
1989	HOLIDAY	PENN STATE	L50-39	54	249	3	21	11	215	2	1	464
1990	HOLIDAY	TEXAS A&M	L 65-14	64	356	5	18	16	324	3	0	680
1991	HOLIDAY	IOWA	T 13-13	35	125	2	28	19	221	0	1	346
1992	ALOHA	KANSAS	L 23-20	50	169	1	24	12	200	1	0	369
1993	HOLIDAY	OHIO STATE	L 28-21	56	330	3	13	6	61	0	0	391
1994	COPPER	OKLAHOMA	W 31-6	33	72	1	30	13	163	0	1	235
1996	COTTON	KANSAS STATE	W 19-15	32	41	0	28	14	233	2	2	274
1998	LIBERTY	TULANE	L41-27	41	252	2	38	23	276	2	0	528
1999	MOTOR CITY	MARSHALL	L21-3	31	147	2	28	17	207	0	1	354
2001	LIBERTY	LOUISVILLE	L 28-10	37	58	1	28	19	228	3	1	286
2005	LAS VEGAS	CALIFORNIA	L 35-28	43	241	3	23	16	228	2	0	469
2006	LAS VEGAS	OREGON	W 38-8	30	94	0	34	16	166	1	2	260
2007	LAS VEGAS	UCLA	W 17-16	47	162	0	29	11	154	1	0	316
2008	LAS VEGAS	ARIZONA	L31-21	28	91	2	35	24	325	2	0	416
2009	LAS VEGAS	OREGON STATE	W 44-20	27	88	2	47	22	217	1	1	305
2010	NEW MEXICO	UTEP	W 52-24	22	-12	0	33	14	245	3	3	233
2011	ARMED FORCES	TULSA	W 24-21	27	37	0	32	18	235	3	0	272
TOTAL	30 GAMES	26 OPPONENTS	12-17-1	1,344	5,659	63	710	370	4,944	33	24	10,331

2012 BYU FOOTBALL **BOWL RECORDS/NOTES** 

#### **BYU BOWL RECORDS**

Most Points Scored by both teams Game 91, BYU (46) vs S. Methodist (45), Holiday Bowl 1980 First Half 44, Texas A & M (37) vs BYU (7), Holiday Bowl 1990 44, Penn St. (38) vs BYU (26), Holiday Bowl 1989 28\*, Indiana (14) vs BYU (14), Holiday Bowl 1979 35, Oklahoma St. (21) vs BYU (14), Tangerine Bowl 1976 30, BYU (13) vs Penn St. (17), Holiday Bowl 1989 34, BYU (27) vs Southern Methodist (7), Holiday Bowl 1980 Second Half 1st Quarter 2nd Quarter 3rd Quarter 4th Quarter

34, BYU (13) vs Penn St. (21), Holiday Bowl 1989

Fewest Points Scored by both teams

Game 17, Ohio State (10) vs BYU (7), Florida Citrus Bowl 1985

First Half 10, BYU (7) vs Ohio State (3), Florida Citrus Bowl 1985

10, BYU (3) vs UCLA (7), Freedom Bowl 1986

10, BYU (3) vs Marshall (7), Motor City Bowl 1999 Second Half 3, BYU (0) vs UCLA (3), Las Vegas Bowl 2007 1st Quarter 0, BYU vs Michigan, Holiday Bowl 1984

0, BYU vs Ohio State, Florida Citrus Bowl 1985 0, UCLA vs BYU, Freedom Bowl 1986 0, BYU vs Iowa, Holiday Bowl 1991 2nd Quarter

3rd Quarter 0, BYU vs UCLA, Las Vegas Bowl

4th Quarter 0, Oklahoma State vs BYU, Tangerine Bowl 1976

0, BYU vs Ohio State, Florida Citrus Bowl 1985 0, Ohio State vs BYU, Holiday Bowl 1993

Biggest Point Difference in a Win

BYU 30, vs Oregon (38-8), Las Vegas Bowl 2006 (OPP.) 51, Texas A&M (65-14), Holiday Bowl 1990

Smallest Point Difference in a Win

1, vs SMU (46-45), Holiday Bowl 1980 1, vs UCLA (17-16), Las Vegas Bowl, 2007 BYU (OPP) 1, Indiana (38-37), Holiday Bowl 1979

Most Touchdowns Scored (GAME)

7, vs UTEP, New Mexico Bowl 2010 7, vs SMU, Holiday Bowl 1980 BYU (OPP.) 9\*, Texas A&M, Holiday Bowl 1990

Most PATs Scored (GAME)

BYU 7, UTEP, New Mexico Bowl, 2010 (OPP.) 9, Texas A&M, Holiday Bowl 1990

MOST PATS ATTEMPTED (GAME)

BYU 7, UTEP, New Mexico Bowl, 2010 (OPP.) 9, Texas A&M, Holiday Bowl 1990

Most 2 point PATs Scored (GAME)

BYU 1, vs Southern Methodist, Holiday Bowl 1980 (OPP.) 2, Washington State, Holiday Bowl 1981

All-Time 2 POINT PATS versus One Opponent

1, vs Southern Methodist, Holiday Bowl 1980

All-Time 2 POINT PATS One Opponent versus BYU 2, Washington State, Holiday Bowl 1981

Most Safeties Scored (GAME)

1, versus Kansas State, Cotton Bowl 1996 (OPP.) 1, Southern Methodist, Holiday Bowl 1980 1, Texas A&M, Holiday Bowl 1990

1, Kansas, Aloha Bowl 1992

#### INDIVIDUAL TOTAL OFFENSE

Most Total Yards

BYU 594\* (18 yards rushing, 576 yards passing), Ty Detmer,

vs Penn St., Holiday Bowl 1989 385 (109 yds run, 276 yds pass), Shaun King, Tulane, Liberty Bowl (OPP.)

Career

1,331 (-44 yds run, 1,375 pass), Ty Detmer, Freedom Bowl V, Holiday Bowls XII, XIII, XIV, 1988-91 BYU

385 (109 yds run, 276 yds pass), Shaun King, Tulane, Liberty Bowl

Most Plays Game

(OPP.)

68 (7 runs, 61 pass), Sean Covey, vs UVA, All-American Bowl, 1987 54 (16 run, 38 pass), Shaun King, Tulane, Liberty Bowl 1998 RYU (OPP.)

Career

BYU 171 (24 rushes, 147 pass attempts), Ty Detmer,

vs Colorado, Freedom Bowl 1988; (4 rushes, 21 pass atts) vs Penn St., Holiday Bowl 1989; (8 rushes, 59 pass atts) vs Texas A & M, Holiday Bowl 1990; (4 rushes, 23 pass atts) vs Iowa, Holiday Bowl 1991; (8 rushes, 44 pass atts)

#### INDIVIDUAL RUSHING

Most Rushes

Game

24, Harvey Unga, vs. Oregon St., Las Vegas Bowl 2009 39, Raymont Harris, Ohio St., Holiday Bowl 1993 BYU (OPP.)

Career BYU

58, Harvey Unga, vs. UCLA, Las Vegas Bowl 2007 (17) vs Arizona, Las Vegas Bowl 2008 (17) vs Oregon State, Las Vegas Bowl 2009 (24)

(OPP.) 39, Raymont Harris, Ohio St., Holiday Bowl 1993

Most Yards Rushing

Game

BYU 120, Curtis Brown vs Oregon, Las Vegas Bowl 2006 266, Gaston Green, UCLA, Freedom Bowl 1986 (OPP.)

Career BYU

163, Harvey Unga, vs. UCLA, Las Vegas Bowl 2007 (16) vs Arizona, Las Vegas Bowl 2008 (71) vs Oregon State, Las Vegas Bowl 2009 (76)

Fewest Yards Rushing (minimum 5 rushes)

Game

BYU -38 (7 rushes), Mike Young, vs UCLA, Freedom Bowl 1986 (OPP.) -68 (7 rushes), Bob Zurbrugg, Michigan, Holiday Bowl 1984

Career BYU

-44 (24 rushes), Ty Detmer, vs Colorado, Freedom Bowl 1988 (-10/4); vs Penn State, Holiday Bowl 1989 (18/8); vs Texas A & M, Holiday Bowl 1990 (-27/4);

vs Iowa, Holiday Bowl 1991 (-25/8)

Best Rushing Average

Game (minimum 5 rushes)
BYU 10.33 (6/62), Kalin Hall vs Kansas, Aloha Bowl 1992
(OPP.) 20.8 (5/104), Marcus Greenwood, UCLA, Freedom Bowl 1986

Career (minimum 9 rushes)

9.44 (9/85), Matt Bellini vs Virginia, All-American Bowl 1987 (1/7) BYU

vs Colorado, Freedom Bowl 1985 (8/78)

(OPP.) 9.92 (12/119), Bucky Richardson, Texas A & M, Holiday Bowl 1990

Most Touchdowns Scored Rushing

Game

BYU 2, Scott Phillips vs Southern Methodist, Holiday Bowl 1980

2, Ty Detmer vs Penn St., Holiday Bowl 1989

2, Curtis Brown vs Oregon. Las Vegas Bowl 2006 4, Terry Miller, Oklahoma St., Tangerine Bowl 1976

(OPP.)

Career

2, Scott Phillips vs Southern Methodist, Holiday Bowl 1980

2, Fred Whittingham Jr. vs Virginia, All American Bow 1987 (1);

vs Penn St., Holiday Bowl 1989 (1)

2, Ty Detmer vs Penn St., Holiday Bowl 1989

2, Curtis Brown vs Oregon. Las Vegas Bowl 2006

Most 2 pt. PATs Scored Rushing

Game & Career

HAS NOT HAPPENED RYU (OPP.)

1, Ricky Turner, Washington St., Holiday Bowl 1981 1, Chip Hilleary, Kansas, Aloha Bowl 1992 1, Mike Lawrence, Kansas St., Cotton Bowl 1996

Longest Run from Scrimmage

47, Curtis Brown vs Oregon, Las Vegas Bowl 2006 (OPP.) 87, Doug Chapman, Marshall, Motor City Bowl 1999

Longest Scoring Run from Scrimmage

BYU 29, Jamal Willis vs Kansas, Aloha Bowl 1992 (OPP.) 87, Doug Chapman, Marshall, Motor City Bowl 1999

\*NCAA RECORD

#### **BYU BOWL NOTES**

- BYU has been to 31 bowls, including this years Poinsettia Bowl
- · BYU has won 12 bowl games in school history, including five of the last six and three in a row
- Only USC (49), UCLA (32) and Washington (32) have more bowl appearances than BYU (31) among teams west of Texas.
- In 1984, BYU defeated Michigan in the Holiday Bowl held in San Diego to become that year's National Champion.
- BYU quarterback Ty Detmer holds NCAA bowl records for most total yards in a game (594) and most passing yards in a game (576) against Penn State in the 1989 Holiday Bowl

2012 BYU FOOTBALL **BOWL RECORDS/NOTES** 

#### BYU BOWL RECORDS

INDIVIDUAL PASSING

Most Yards Passing

Game

**BYU** 576\*, Ty Detmer, vs Penn St., Holiday Bowl 1989 (OPP.) 276, Shaun King, Tulane, Liberty Bowl 1998

Career

BYU 1,175, Ty Detmer vs Colorado, Freedom Bowl 1988 (129)

vs Penn State, Holiday Bowl 1989 (576) vs Texas A & M, Holiday Bowl 1990 (120) vs Iowa, Holiday Bowl 1991 (350)

Most Touchdown Passes

Game BYU

4, Jake Heaps, vs UTEP, New Mexico Bowl 2010

4, Jim McMahon, vs Southern Methodist, Holiday Bowl 1980

4, John Walsh, vs Oklahoma, Copper Bowl 1994 3, G.J. Kinne, Tulsa, Armed Forces Bowl 2011 3, Trevor Vittatoe, UTEP, New Mexico Bowl 2010 (OPP.)

3, Dave Ragone, Louisville, Liberty Bowl 2001

Caree

BYU 8, Jim McMahon, vs Navy (1), SMU (4), WSU (3)

Fewest Yards Passing (completions/minimum 3 attempts)

Game

39 (4/10), Sean Covey vs Colorado, Freedom Bowl 1988 16 (2/4), Scott Burk, Oklahoma St., Fiesta Bowl 1974 BYU (OPP.)

Career

43. (4/5), Gary Sheide vs Oklahoma St., Fiesta Bowl 1974 BYU

Most Passes Attempted

Game

BYU 61\*, Sean Covey, vs Virginia, All American Bowl 1987

(OPP.) 38, Shaun King, Tulane, Liberty Bowl 1998

Career

BYU 143, Ty Detmer vs Colorado, Freedom Bowl 1988 (17)

vs Penn State, Holiday Bowl 1989 (59) vs Texas A&M, Holiday Bowl 1990 (23) vs Iowa, Holiday Bowl 1991 (44)

Fewest Passes Attempted

Game (minimum 3 attempts)

5, Gary Sheide vs Oklahoma St., Fiesta Bowl 1974 (OPP.) 4, Scott Burk, Oklahoma St., Fiesta Bowl 1974

Career (minimum 5 attempts)

5, Gary Sheide vs Oklahoma St., Fiesta Bowl 1974 9, Marion Adler, Missouri, Holiday Bowl 1983 **BYU** (OPP.)

9, Charlie Weatherbie, Oklahoma St., Tangerine Bowl 1976

Most Passes Completed

Game

42\*, Ty Detmer vs Penn State, Holiday Bowl 1989 **BYU** (OPP.)

23, Shaun King, Tulane, Liberty Bowl 1998

Caree

BYU 93, Ty Detmer vs Colorado, Freedom Bowl 1988 (11)

vs Penn State, Holiday Bowl 1989 (42) vs Texas A & M, Holiday Bowl 1990 (11) vs Iowa, Holiday Bowl 1991 (29)

Fewest Passes Completed by a Starter

Game (minimum 3 attempts)

BYU 4 (4/5), Gary Sheide vs Oklahoma St., Fiesta Bowl 1974

4 (4/10), Sean Covey vs Colorado, Freedom Bowl 1988 2 (2/9), Charlie Weatherbie, Okla. St., Tangerine Bowl 1976 (OPP.)

Career (minimum 5 attempts)

BYU 4 (4/5), Gary Sheide vs Oklahoma St., Fiesta Bowl 1974

(OPP.) 3 (3/9), Marion Adler, Missouri, Holiday Bowl 1983

Most Pass Interceptions Thrown

Game

(OPP.)

BYU 4, Gifford Nielsen vs Oklahoma St., Tangerine Bowl 1976

4, Robbie Bosco vs Ohio St., Florida Citrus Bowl 1985 2, Clete Casper, Washington St., Holiday Bowl 1981;

2, Scott Secules, Virginia, All American Bowl 1987;

2, Brian Kavanaugh, Kansas State, Cotton Bowl 1996

Career BYU

7, Robbie Bosco, vs Michigan, Holiday Bowl 1984 (3)

vs Ohio State, Florida Citrus Bowl 1985 (4)

Best Completion Percentage (minimum of 8 attempts)

Game

73.5% (25-34), Jake Heaps, vs. UTEP, New Mexico Bowl 2010 BYU 81.8% (9/11), Bucky Richardson, Texas A&M, Holiday Bowl 1990 (OPP.)

Career BYU

67.6% (23/34), Gifford Nielsen vs Okla. St., Tangerine Bowl 1976

Worst Completion Percentage (minimum of 8 attempts)

Game

BYU 40% (4/10), Sean Covey vs Colorado, Freedom Bowl 1988 22.2% (2/9), Charlie Weatherbie, Okla. St., Tangerine Bowl 1976 22.2% (2/9), Ricky Turner, Wash. St., Holiday Bowl 1981 (OPP.)

Career

BYU 42.3% (11/26), Mark Giles vs Okla. St., Fiesta Bowl 1974

Most Combined Pass Attempts (2 opposing starting quarterbacks) 85, Robbie Bosco (50) BYU vs Jim Karsatos (35) Ohio St., Florida Citrus Bowl 1985

Most Combined Pass Completions (2 opposing starting quarterbacks) 52, Ty Detmer (42) BYU vs Tony Sacca (10) Penn St., Holiday Bowl 1989 51, John Beck (35) BYU vs. Steve Levy (16) Cal, Las Vegas Bowl 2005

Fewest Combined Pass Attempts (2 opposing starting quarterbacks) 9, Gary Sheide (5) BYU vs Scott Burk (4) Oklahoma St., Fiesta Bowl 1974

Fewest Combined Pass Completions (2 opposing starting quarterbacks) 8, Gary Sheide (4) BYU vs Scott Burk (4) Okla. St., Fiesta Bowl 1974

8, Sean Covey (4) BYU vs Sal Aunese (4) Colorado, Freedom Bowl 1988

Best Interception Avoidance

Game BYU

0 interceptions (45 atts), John Walsh vs Oklahoma, Copper Bowl 1994 0 interceptions (43 atts), Jim McMahon vs. Wash. St. Holiday Bowl

1981 (OPP.)

0 interceptions with 38 atts, Shaun King, Tulane, Liberty Bowl 1998

Career BYU

0 interceptions with 12 atts, Mike Young vs UCLA, Freedom Bowl 1986

INDIVIDUAL RECEIVING

Most Passes Caught

Game RYLL

12, Nathan Meikle vs. Cal, Las Vegas Bowl 2005 7, Jon Filloon, Iowa, Holiday Bowl 1991 (OPP.)

7, Kevin Lockett, Kansas State, Cotton Bowl 1996

Career

BYU 24, Matt Bellini vs Virginia, All American Bowl 1987 (9);

vs Colorado, Freedom Bowl 1988 (4); vs Penn St., Holiday Bowl 1989 (10); vs Texas A & M, Holiday Bowl 1990 (1)

Most Touchdown Passes Caught

Game BYU

3, Cody Hoffman vs. Tulsa, Armed Forces Bowl 2011, vs. UTEP, New Mexico Bowl 2010

3, Clay Brown vs SMU, Holiday Bowl 1980

3, Kris Adams, UTEP, New Mexico Bowl 2010 (OPP.)

Career BYU

6, Cody Hoffman, vs. UTEP, New Mexico Bowl 2010 (3 TD), vs. Tulsa,

Armed Forces Bowl 2011 (3 TD)

Longest Pass Play
BYU 67, Margin Hooks, vs Marshall, 2nd quarter, Motor City Bowl 1999 (OPP.)

74, Rodney Harris, Kansas, 1st quarter, Aloha Bowl 1992

Longest Pass from Scrimmage Without Scoring

67, Margin Hooks, vs Marshall, 2nd quarter, Motor City Bowl 1999 55, Cornelius Patterson, Texas A & M, 2nd qtr, Holiday Bowl 1990 BYU (OPP.)

Longest Scoring Pass from Scrimmage

BYU 64, Clay Brown, vs SMU, 1st qtr, Holiday Bowl 1980 (OPP.)

74, Rodney Harris, Kansas, 1st quarter, Aloha Bowl 1992

\*NCAA RECORD

#### **BYU BOWL NOTES**

- BYU linebacker Shay Muirbrook holds the NCAA bowl record for most sacks and most tackles-for-loss after earning 6 sacks against Kansas State in the 1996 Cotton Bowl.
- College Football Hall of Fame head coach LaVell Edwards is tied for fifth on the list of all-time bowl apperances with 22 in 29 seasons, all with BYU.
- BYU's 13-13 tie with lowa in the 1991 Holiday Bowl was the last tie to ever occur in a bowl game.
- BYU's only New Year's Day bowl game was in 1996 when the Cougars defeated Kansas State 19-15 in the Cotton Bowl. The Cougars won an NCAA-best 14 games and finished the season ranked No. 5 in the nation.

2012 BYU FOOTBALL **BOWL RECORDS/NOTES** 

#### **BYU BOWL RECORDS**

PASS INTERCEPTIONS

Most Pass Interceptions

BYU

2, Andrew Rich, vs. UTEP, New Mexico Bowl 2010

2, Justin Robinson vs Oregon, Las Vegas Bowl 2006 2, Dexter McCoil, Tulsa, Armed Forces Bowl 2011 2, Larry Kolic, Ohio State, Florida Citrus Bowl 1985 (OPP.)

2, Sherrod Rainge, Penn State, Holiday Bowl 1989

Career BYU

2, Andrew Rich, vs. UTEP, New Mexico Bowl 2010 2, Tony Crutchfield vs Penn St., Holiday Bowl 1989;

2, Justin Robinson vs Oregon, Las Vegas Bowl 2006

vs Iowa, Holiday Bowl 1991

Most Yards Interception Returns

BYU 35, Tom Holmoe (1 return) vs Wash. St., 3rd quarter, Holiday Bowl 1981 (regular play) 79 (1 return), Michael Jordan, Tulane, Liberty Bowl 1998 (conversion play ) 102 (1 return for 2 pt. conv.), Andre Collins, Penn (OPP.)

St., Holiday Bowl 1989

Longest Interception Return & Return for a score

35 yards, Tom Holmoe vs Wash. St., 3rd qtr, Holiday Bowl 1981 (regular play) 79 (1 return), Michael Jordan, Tulane, Liberty Bowl 1998 (OPP.) (conversion play) 102 yards for 2 pt. conversion, Andre Collins, Penn St.,

Holiday Bowl 1989

**PUNTING** 

Most Punts Game

9, Pat Thompson vs UCLA, Freedom Bowl 1986 **BYU** 

five tied with 8, last: K. Fitzpatrick, Tulsa, Armed Forces Bowl 2011 (OPP.)

Career

BYU 14, Pat Thompson vs. UCLA, Freedom Bowl 1986 (9);

vs. Virginia, All American Bowl 1987 (1); and vs. Colorado, Freedom Bowl 1988 (4)

(OPP.) 12, Cliff Parsley, Fiesta Bowl 1974 (7) & Tangerine Bowl 1976 (5)

Fewest Punts

BYU 1, Lee Johnson vs Michigan, Holiday Bowl VII, 1984

1, Pat Thompson vs Virginia, All American Bowl XI, 1987 1, Earl Kauffman vs Penn State, Holiday Bowl XII, 1989 1, Joe Herrick vs Kansas, Aloha Bowl XI, 1992 1, Sean Wilson, Texas A&M, Holiday Bowl XIII, 1990

(OPP.) Career

BYU 1. Joe Herrick vs Kansas, Aloha Bowl XI, 1992

Best Punting Average

Game

53.3 (3 punts), Riley Stephenson, vs. UTEP, New Mexico Bowl 2010 (OPP.) 50.5 (2 punts), Don LaBomme, Wash. St., Holiday Bowl IV, 1981

Career (more than 2 punts)

48.0 (3 punts), Brad Hunter vs Kansas, Aloha Bowl XI, 1992 BYU (> 1 punt) 48.29 (7 punts), Jesse Sowards vs Marshall, Motor City Bowl, 1999

Longest punt

BYÜ 60, Riley Stephenson, vs. Oregon State, Las Vegas Bowl 2009, vs. UTEP,

New Mexico Bowl 2010

60. Jesse Sowards, vs Marshall, 3rd quarter, Motor City Bowl, 1999

(OPP.) 56, Dan Eichloff, Kansas, 1st quarter, Aloha Bowl XI, 1992

KICKOFF RETURNS

Most Kickoff Returns

Game

**BYU** 7\*, Homer Jones, vs Indiana, Holiday Bowl 1979 5, O. J. McDuffie, Penn State, Holiday Bowl 1989 (OPP.) 5, J. Stewart, Oregon, Las Vegas Bowl, 2006

Career

**BYU** 11, Stacey Corley vs Colorado, Freedom Bowl 1988 (1); vs Penn St., Holiday Bowl 1989 (5); vs Texas A & M, Holiday Bowl 1990 (5)

Most Yards Game

> BYU 220 (6 returns), Mike Rigell, vs Tulane, Liberty Bowl 1998 128 (5 returns), O. J. McDuffie, Penn State, Holiday Bowl 1989 (OPP.)

Career

220 (6 returns), Mike Rigell, vs Tulane, Liberty Bowl 1998 BYU

Fewest Yards

Game

BYU -3 (1 return), Vai Sikahema vs Michigan, Holiday Bowl 1984 OPPONENT 0 (1 return), Kevin Richardson, Ohio State, Holiday Bowl 1982 0 (1 return), Shane Garrett, Texas A & M, Holiday Bowl 1990

Career

BYU 1 (1 return), Danny Plater vs Navy, Holiday Bowl 1978

Longest Kickoff Return Without Scoring

79, Mike Rigell vs Tulane, Liberty Bowl 1998 RYLL (OPP.) 54, Maurice Douglas, Kansas, Áloha Bowl 1992

Longest Kickoff Return for Score

102 yds, Dave Lowry vs Okla. St., 3rd qtr, Tangerine Bowl 1976

(OPP.) HAS NOT HAPPENÉD

Shortest Kickoff Return

-3 yards, Vai Sikahema vs Michigan, 3rd qtr, Holiday Bowl 1984 0 yards, Kevin Richardson, Ohio St., 4th qtr, Holiday Bowl 1982 0 yards, Shane Garrett, Texas A&M, 1st qtr, Holiday Bowl 1990 BYU (OPP.)

Shortest Kickoff Return for Score

94 yards, Hema Heimuli vs Kansas, 1st qtr, Aloha Bowl 1992 HAS NOT HAPPENED BYU

(OPP.)

FIELD GOALS

Longest Field Goal

RYLL 43 yards, Mark Uselman vs Okla. St., 1st qtr, Fiesta Bowl 1974

(OPP.) 52, Kai Forbath, UCLA, 4th qtr, Las Vegas Bowl 2007

Shortest Field Goal

BYU 20, Kurt Gunther vs Wash. St., 2nd qtr, Holiday Bowl 1981

20, Leonard Chitty vs Virginia, 1st qtr, All American Bowl 1987 20, Jason Chaffetz vs Penn St., 1st qtr, Holiday Bowl 1989

(OPP.) 19, Pat Blottiaux, Colorado, 4th qtr, Freedom Bowl 1988

**FUMBLES** 

Longest Fumble Return for Score

BYU 34, Matt Bauman, Oregon St., 1st qtr, Las Vegas Bowl 2009 (OPP.) 53, Gary Brown, Penn St., 4th qtr, Holiday Bowl 1989

DEFENSIVE SACKS

Most Sacks

Game

BYU 6, Shay Muirbrook vs Kansas St., Cotton Bowl 1996

3, Josh Arnold vs Iowa, Holiday Bowl 1991

3, Setema Gali vs Marshall, Motor City Bowl 1999

4, Bobby Bell, Missouri, Holiday Bowl 1983

(OPP.) Career

BYU 6, Shay Muirbrook vs Kansas St., Cotton Bowl 1996

Josh Arnold vs Iowa, Holiday Bowl 1991

3, Setema Gali vs Marshall, Motor City Bowl 1999

Most Sack Yards

Game

BYU 33 (3 sacks), Josh Arnold vs Iowa, Holiday Bowl 1991 (OPP.)

39 (2 sacks), Quentin Coryatt, Texas A & M, Holiday Bowl 1990

Career BYU

33 (3 sacks), Josh Arnold vs Iowa, Holiday Bowl 1991

Best Average Yardage Per Sack

Game

BYU 14.5 (2 sacks), Leon White vs Michigan, Holiday Bowl 1984 (OPP.) 19.5 (2/39), Quentin Coryatt, Texas A & M, Holiday Bowl 1990

Career

BYU 14.5 (2 sacks), Leon White vs Michigan, Holiday Bowl 1984

\*NCAA RECORD

#### **BYU BOWL NOTES**

- The Poinsettia Bowl is the 15th different bowl in which BYU has competed.
- Of BYU's 31 bowl appearances, 39 percent, including the 2012 Poinsettia Bowl, will have taken place in San Diego.
- Current wide receiver Cody Hoffman has been a bowl machine for the Cougars, catching three touchdowns in each of his two bowl games. His three touchdowns in a game ties the school bowl record and he holds the program record for total bowl touchdown receptions with six.
- BYU has produced some of the greatest bowl moments in history and had another in last year's Armed Forces Bowl. With 11 seconds remaining quarterback Riley Nelson faked a spike to stop the clock and instead threw to Hoffman in the end zone for a 2-yard touchdown to beat Tulsa 24-21. The play was later known as "Red Alert" among Cougar Nation.

TEAM OFFENSE

SCORED 70 POINTS OR MORE:

BYU: 2001, Tulane (W, 70-35) Opp: 2001, Hawai'i (L, 72-45)

SCORED 60 POINTS OR MORE:

BYU: 2005, vs. Air Force (W, 62-41) Opp: 2001, Hawaii (L, 72-45)

SCORED 50 POINTS OR MORE:

BYU: 2012, at New Mexico State (W, 50-14) Opp: 2011, vs. Utah (L, 54-10)

SCORED DOUBLE-DIGITS EVERY QUARTER:

BYU: 2009, 10, 14, 21, 14 at UNLV (W, 59-21) Opp: 2007, 14, 17, 14, 10 at Tulsa (L, 47-55)

DID NOT SCORE A TOUCHDOWN:

BYU: 2010, at TCU (L, 3-31) Opp: 2012, vs. Utah State (W, 6-3)

**TOTAL OFFENSE 600 YARDS OR MORE:** BYU: 2009, 611 at UNLV (W, 59-21) Opp: 2001, 646 vs. Hawaîi (L, 72-45)

TOTAL OFFENSE 500 YARDS OR MORE:

BYU: 2012, 520 at New Mexico State (W, 50-14) Opp: 2009, 512 vs. Florida State (L, 28-54)

TOTAL OFFENSE 200 YARDS OR LESS:

BYU: 2012, 200 at Boise State (L, 7-6) Opp: 2012, 157 at Georgia Tech (W, 41-17)

PASSING 500 YARDS OR MORE:

BYU: 2007, 537 at Tulsa (L, 47-55) Opp: 2001, 543 at Hawaii (L, 45-72)

PASSING 400 YARDS OR MORE:

BYU: 2008, 486 vs. Northern Iowa (W, 41-17) Opp: 2007, 490 at Tulsa (L, 47-55)

PASSING 300 YARDS OR MORE:

BYU: 2012, 384 at New Mexico State (W, 50-14) Opp: 2012, 305 at San Jose State (L, 20-14)

PASSING 100 YARDS OR LESS:

BYU: 2012, 61 at Boise State (L, 7-6) Opp: 2012, 40 at Georgia Tech (W, 41-17)

PASSING 50 YARDS OR LESS:

BYU: 2003, 41 vs. Utah (L, 3-0) Opp: 2012, 40 at Georgia Tech (W, 41-17)

PASSING 10 COMPLETIONS OR LESS:

BYU: 2012, 8 at Boise State (L, 7-6) Opp: 2012, 4 at Georgia Tech (W, 41-17)

PASSING 5 TOUCHDOWNS OR MORE:

BYU: 2012, 6 at New Mexico State (W, 50-14) Opp: 2008, 5 at Utah (L, 48-24)

**RUSHING 300 YARDS OR MORE:** 

BYU: 2012, 396 vs. Hawaii (W, 47-0) Opp: 2010, 409 at Air Force (L, 14-35)

RUSHING 200 YARDS OR MORE:

BYU: 2012, 252 vs. Idaho (W, 52-13) Opp: 2012, 270 at Notre Dame (L, 17-14)

RUSHING 100 YARDS OR LESS:

BYU: 2012, 87 at San Jose State (L, 20-14) Opp: 2012, 29 at New Mexico State (W, 50-14)

**RUSHING 50 YARDS OR LESS:**BYU: 2011, 11 vs. Utah (L, 54-10)
Opp: 2012, 29 at New Mexico State (W, 50-14)

RUSHING ZERO YARDS OR LESS:

Opp: 2012, minus-5 vs. WSU (W, 30-6)

**RUSHING 60 ATTEMPTS OR MORE:** 

BYU: 2010, 62 vs. San Diego State, (W, 24-21) Opp: 2010, 65 at Air Force (L, 14-35)

RUSHING 50 ATTEMPTS OR MORE:

BYU: 2012, 54 vs. Hawaii (W, 47-0) Opp: 2010, 59 at Utah State (L, 16-31)

RUSHING 4 TOUCHDOWNS OR MORE:

BYU: 2012, 4 at Georgia Tech (W, 41-17) Opp: 2010, 4 vs. Air Force (L, 14-35)

FIRST DOWNS 30 OR MORE:

BYU: 2012, 30 vs. Hawaii (W, 47-0) Opp: 2005, 51 vs. TCU (L, 50-51 OT)

FIRST DOWNS 10 OR LESS:

BYU: 2010, 10 at TCU (L, 3-31) Opp: 2012, 10 at New Mexico State (W, 50-14)

THIRD-DOWN CONVERSION 70% OR MORE:

BYU: 2011, 71% (10/14) vs. New Mexico St (W, 42-7) Opp: 2005, 78% (7/9) at Wyoming (W, 35-21)

THIRD-DOWN CONVERSION 75% OR MORE:

BYU: 2011, 79% (11/14) at Oregon State (W, 38-28) Opp: 2005, 78% (7/9) at Wyoming (W, 35-21)

THIRD-DOWN CONVERSION 80% OR MORE:

BYU: 2010, 92% (12/13) vs. Colorado State (W, 49-10)

THIRD-DOWN CONVERSION 90% OR MORE: BYU: 2010, 92% (12/13) vs. Colorado State (W, 49-10)

INDIVIDUAL OFFENSE

ALL-PURPOSE 200 YARDS OR MORE:

BYU: 2011, C. Hoffman 234 vs. TCU (L, 38-28) Opp: 2011, J. Poyer 222 at Oregon State (W, 38-28)

ALL-PURPOSE 300 YARDS OR MORE:

BYU: 2007, A. Collie 366 at Tulsa (L, 47-55)

ALL-PURPOSE 2 PLAYERS 100 YARDS OR MORE:

BYU: 2012, JD Falslev 187, C. Hoffman 182 at New Mexico State (W, 50-14)

Opp: 2012, Riddick 143, C. Wood 114 at Notre Dame (L, 17-14)

ALL-PURPOSE 3 PLAYERS 100 YARDS OR MORE:

BYU: 2012, C. Hoffman 155, J. Williams 112, JD Falslev 112 at San Jose State (L, 2-14)

TOUCHDOWNS SCORED 4 OR MORE IN A QUARTER:

BYU: 1952, D. Felt (4 rushing) at San Jose State (L, 44-27) NCAA Record

TOUCHDOWNS SCORED 4 OR MORE IN A HALF: BYU: 2010, L. Ashworth (4 receiving) at CSU (W, 49-10)\*

INDIVIDUAL PASSING PASSING 600 YARDS OR MORE:

BYU: 1993, J. Walsh 619 at Utah State (L, 56-58) Opp: Never

PASSING 500 YARDS OR MORE:

BYU: 2007, M. Hall 537 yds at Tulsa (L, 55-47) Opp: 2001, N. Rolovich 543 Hawaîi (L, 72-45)

PASSING 400 YARDS OR MORE:

BYU: 2008, M. Hall 486 vs. Northern Iowa (W, 41-17) Opp: 2007, P. Smith 454 at Tulsa (L, 55-47)

PASSING NO TOUCHDOWNS:

BYU: 2012, R. Nelson/T. Hill at Boise State (L, 7-6) Opp: 2012, V. Lee/T. Washington at Georgia Tech (W,

PASSING 25 COMPLETIONS OR MORE:

BYU: 2012, J. Lark 34 at New Mexico State (W, 50-14) Opp: 2012, D. Fales 25 at San Jose State (L, 20-14)

PASSING 30 COMPLETIONS OR MORE:

BYU: 2012, J. Lark 34 at New Mexico State (W, 50-14) Opp: 2012, J. Tuel 30 vs WSU (W, 30-6)

PASSING 40 COMPLETIONS OR MORE:

BYU: 2005, J. Beck 41 vs. Boston College (L, 3-20)

PASSING 50 ATTEMPTS OR MORE:

BYU: 2012, J. Lark 50 at New Mexico State (W, 50-14) Opp: 2009, G. Stucker 50 at Colorado State (W, 42-23)

PASSING 3 TOUCHDOWNS OR MORE:

BYU: 2012, J. Lark 6 at New Mexico State (W, 50-14) Opp: 2012, D. Fales 3 at San Jose State (L, 20-14)

PASSING 4 TOUCHDOWNS OR MORE:

BYU: 2012, J. Lark 6 at New Mexico State (W, 50-14) Opp: 2010, A. Dalton 4 at TCU (L, 3-31)

PASSING 5 TOUCHDOWNS OR MORE:

BYU: 2012, J. Lark 6 at New Mexico State (W, 50-14)

PASSING 6 TOUCHDOWNS OR MORE:

BYU: 2012, J. Lark 6 at New Mexico State (W, 50-14)

PASSING 7 TOUCHDOWNS OR MORE:

BYU: 2008, M. Hall 7 vs. UCLA (W, 59-0)

INDIVIDUAL RECEIVING

RECEIVING 150 YARDS OR MORE: BYU: 2012, C. Hoffman 182 at New Mexico State (W, 50-14)

Opp: 2012, B. Cooks 173 vs. Oregon State (L, 42-24)

RECEIVING 200 YARDS OR MORE:

BYU: 2008. D. Pitta 213 vs. Northern Iowa (W. 41-17)

RECEIVING 10 RECEPTIONS OR MORE:

BYU: 2012, C. Hoffman 12 at New Mexico State (W, 50-14) Opp: 2011, R. Rumble 10 vs. Idaho State (W. 56-3)

RECEIVING 15 RECEPTIONS OR MORE:

BYU: 1973, J. Miller 22 vs. New Mexico (W, 56-21)

10 RECEIVERS WITH AT LEAST 1 CATCH:

BYU: 2012, 10 vs. Idaho (W, 52-13) Opp: 2012, 11 at Utah (L, 24-21)

RECEIVING 3 TOUCHDOWNS OR MORE:

BYU: 2012, C. Hoffman 5 at New Mexico State (W, 50-14) Opp: 2007, C. Heinz 3 at Tulsa (L, 55-47)

RECEIVING 4 TOUCHDOWNS OR MORE: BYU: 2012 C. Hoffman 5 at New Mexico State (W. 50-14).

RECEIVING 50-YARD TOUCHDOWN OR MORE: BYU: 2012, C. Hoffman 64 from J. Lark at New Mexico

State (W. 50-14) Opp: 2012, K. Bateman 67 from A. Manley at New Mexico State (W, 50-14)

RECEIVING 70-YARD TOUCHDOWN OR MORE:

BYU: 2009, M. Jacobson 79 at Wyoming (W, 52-0) Opp: 2011, T. Davis 79 at Hawaii (W, 41-20)

INDIVIDUAL RUSHING

RUSHING 20 CARRIES OR MORE:

BYU: 2012, J. Williams 28 at Georgia Tech (W, 41-17) Opp: 2012, D.J. Harper 31 at Boise State (L, 7-6)

RUSHING 30 CARRIES OR MORE:

BYU: 2005, C. Brown 31 vs. Colorado State (W, 24-14) Opp: 2012, D.J. Harper 31 at Boise State (L, 7-6)

**RUSHING 35 CARRIES OR MORE:** 

BYU: 1976, J. Blanc 36 vs. Wyoming (L, 29-34) Opp: 2003, J. Jones 35 at Notre Dame (L, 33-14)

RUSHING 100 YARDS OR MORE:

BYU: 2012, J. Williams 104 vs. Idaho (W, 52-13) Opp: 2012, Riddick 143, C. Wood 114 at Notre Dame (L,

RUSHING 150 YARDS OR MORE:

BYU: 2012, J. Williams 155 vs. Hawaii (W, 47-0) Opp: 2011, J. White 174 vs. Utah (L, 54-10)

RUSHING 200 YARDS OR MORE:

BYU: 2005, C. Brown 219 vs. Air Force (W, 62-41) Opp: 2001, H. Childs 237 vs. Colorado State (W, 56-34)

**RUSHING TWO 100-YARD RUSHERS:** 

BYU: 2012, J. Williams 155, T. Hill 143 vs. Hawaii (W, 47-0)

Opp: 2012, Riddick 143, C. Wood 114 at Notre Dame (L, 17-14)

**BUSHING THREE 100-YARD BUSHERS:** 

BYU: 2001, L. Staley 142, B. Doman 116, B. McDonald 110; vs. Tulane (W, 70-35)

RUSHING 5 TOUCHDOWNS OR MORE:

BYU: 2001, L. Staley 5 vs. Colorado State (W, 56-34)

RUSHING 4 TOUCHDOWNS OR MORE: BYU: 2005, C. Brown 4 vs. Air Force (W, 62-41) Opp: 2002, C. Harridge 4 Air Force (L, 52-9)

RUSHING 3 TOUCHDOWNS OR MORE:

BYU: 2012, J. Williams 3 at Georgia Tech (W, 41-17) Opp: 2011, J. White 3 vs. Utah (L, 54-10)

RUSHING 50-YARD TOUCHDOWN OR MORE:

BYU: 2009, H. Unga 52 yards at UNLV (W, 59-21) Opp: 2011, P. McCarty 82 yards vs. Idaho (W, 42-7)

RUSHING 70-YARD TOUCHDOWN OR MORE:

BYU: 2006, M. Hague 87 yards vs. UNLV (W, 52-7) Opp: 2011, P. McCarty 82 yards vs. Idaho (W, 42-7)

#### TEAM DEFENSE

TACKLES 90 OR MORE:

BYU: 2009, vs. Air Force 110 (W, 38-21) Opp: 2012, at New Mexico 93 (W, 50-14)

#### TACKLES 100 OR MORE:

BYU: 2009, vs. Air Force 110 (W, 38-21) Opp: 2010, vs. San Diego State 101 (W, 24-21)

#### TACKLES 3 WITH DOUBLE-DIGITS:

BYU: 2010, Hunter 13, Wagner 10, Uale 10 at Utah State (L, 16-31)

Opp: 2012, Brady 14, Vigil 10, Fackrell 10 vs. Utah Stsate (W, 6-3)

#### TACKLES 4 WITH DOUBLE-DIGITS:

BYU: 2009, Denney 13, Johnson 11, Doman 11, Jorgensen 10 vs. Air Force (W, 38-21) Opp: 2008, Lloyd 11, Harris 10, Thompson 10, Mahoney 10 vs. Northern Iowa (W, 41-17)

**SACKS 5 OR MORE:**BYU: 2012, 5 at New Mexico State (50-14)
Opp: 2010, 8 at Florida State (L, 10-34)

#### TURNOVERS CAUSED 4 OR MORE:

BYU: 2012, 5 vs. Idaho (W, 52-13) Opp: 2012, 4 at San Jose State (L, 20-14)

#### TURNOVERS CAUSED 6 OR MORE:

BYU: 2008, 6 vs. Wyoming (W, 44-0) Opp: 2011, 7 vs. Utah (L, 54-10)

#### INTERCEPTIONS 4 OR MORE:

BYU: 2006, 4 vs. UNLV (W, 52-7) Opp: 2008, 5 at Utah (L, 24-48)

#### FUMBLES RECOVERED 3 OR MORE:

BYU: 2012, 3 vs. Idaho (W, 52-13) Opp: 2011, 6 vs. Utah (L, 54-10)

#### FUMBLES RECOVERED 5 OR MORE:

Opp: 2011, 6 vs. Utah (L, 54-10)

#### **FUMBLES FORCED 5 OR MORE:**

BYU: 2008, 5 vs. Northern Iowa (W, 41-17) Opp: 2011, 7 vs. Utah (L, 54-10)

#### SAFETY WAS SCORED:

BYU: 2011, vs. San Jose State (W, 29-16) Opp: 2004, at Boise State (L, 28-27)

#### INDIVIDUAL DEFENSE

TACKLES 15 OR MORE:
BYU: 2008, K. Fowler 15 vs. Arizona (L, 21-31)
Opp: 2012, K. Smith 19 at San Jose State (L, 20-14)

#### TACKLES FOR LOSS 4 OR MORE:

BYU: 2012, K. Van Noy 4.5 at Utah (L, 24-21) Opp: 2009, G. McCoy 4 vs. Oklahoma (W, 14-13)

#### SACKS 2 OR MORE:

BYU: 2012, K. Van Noy 3 at New Mexico State (W,

Opp: 2012, D. Tuitupou 2 at San Jose State (L, 20-14)

**SACKS 3 OR MORE:**BYU: 2007, J. Jorgensen 3 vs. Colo. St. (W, 35-16)
Opp: 2008, J. Hughes 4 at TCU (L, 7-32)

#### SACKS 4 OR MORE:

BYU: 1999, S. Gali 4 vs. New Mexico (W, 31-7) Opp: 2008, J. Hughes 4 vs. TCU (L, 32-7)

#### INTERCEPTION RETURNED FOR A TD:

BYU: 2011, D. Sorensen vs. Idaho State (W, 56-3) Opp: 2012, I. Johnson at Georgia Tech (W, 41-17)

INTERCEPTIONS 2 OR MORE: BYU: 2010, A. Rich vs. UTEP (W, 52-24) Opp: 2008, J. Dale at Utah (L, 24-48)

#### INTERCEPTIONS 3 OR MORE:

BYU: 2000, T. Smith vs. Wyoming (W, 19-7)

#### FUMBLE WAS RETURNED FOR A TD:

BYU: 2012, S. Hadley vs. Idaho (W, 52-13) Opp: 2012, M. Lee at Utah (L, 24-21)

#### FUMBLE FORCED 2 OR MORE:

BYU: 2011, B. Ogletree 2 vs. Oregon St (W, 38-28) Opp: 2012, K. Smith 2 at San Jose State (L, 20-14)

#### FUMBLE RECOVERIES 3 OR MORE:

BYU: 2005, J. Luettgerodt at Wyoming (W, 35-21)

#### **SPECIAL TEAMS**

SCORED 15 OR MORE POINTS KICKING:

BYU: 1999, O. Pochman 17 at UNLV (W, 29-0) Opp: 2009, J. Phillips 15 vs. Utah (W, 26-23)

#### FIELD GOAL 40 YARDS OR MORE:

BYU: 2011, J. Sorensen 44 vs. TCU (L, 38-28) Opp: 2012, C. Petersen 48 at Utah (L, 24-21)

#### FIELD GOAL 50 YARDS OR MORE:

BYU: 2006, J. McLaughlin 53 at Air Force (W, 33-14) Opp: 2010, D. Warren 52 vs. UTEP (W, 52-24)

FIELD GOAL WAS BLOCKED: BYU: 2012, R. Tialavea at Utah (L, 24-21) Opp: 2012, P. Piukala vs. Utah State (W, 6-3)

#### FIELD GOAL BLOCKED FOR A TOUCHDOWN:

BYU: 2001, R. Denney at SDSU (W, 59-21)

**FIELD GOALS 4 OR MORE CONVERTED:**BYU: 2000, O. Pochman 4 at Utah (W, 34-27)
Opp: 2009, J. Phillips 5 vs. Utah (W, 26-23)

#### FIELD GOAL GAME-WINNING:

BYU: 2001, at Mississippi State (W, 41-38) Opp: 2006, at Arizona (L, 16-13)

#### PAT 10 OR MORE CONVERTED:

BYU: 2001, M. Payne 10 vs. Tulane (W, 70-35)

**BLOCKED A PAT:**BYU: 2012, R. Tiavalea at San Jose State (L, 20-14)
Opp: 2012, B. Yap vs. Hawaii (W, 47-0)

#### TWO-POINT PAT WAS CONVERTED:

BYU: 2011, R. Nelson vs. TCU (L, 38-28) Opp: 2009, D. Reed vs. Utah (W, 26-23)

#### KICKOFF RETURN TEAM 150 YARDS OR MORE:

BYU: 2011, 167 vs. TCU (L, 38-28) Opp: 2012, 182 at Georgia Tech (W, 41-17)

#### KICKOFF RETURN 100 TOTAL YARDS OR MORE:

BYU: 2012, JD Falslev 129 at Georgia Tech (W, 41-17) Opp: 2012, J. Golden 174 at Georgia Tech (W, 41-17)

#### KICKOFF RETURN 50 YARDS OR MORE:

BYU: 2011, C. Hoffman 52 vs. TCU (L, 38-28) Opp: 2012, J. Golden 97 at Georgia Tech (W, 41-17)

KICKOFF RETURN 100 YARDS: BYU: 1996, J. Dye vs. UTEP (W, 40-18)

#### KICKOFF RETURN FOR A TOUCHDOWN:

BYU: 2011, C. Hoffman vs. UCF, 93 yards (W, 24-17) Opp: 2012, J. Golden at Georgia Tech, 97 yards (W,

#### PUNT RETURN TEAM 100 YARDS OR MORE:

BYU: 2006, 108 vs. Wyoming (W, 55-7)

**PUNT RETURN FOR A TD:**BYU: 2011, J. Falslev vs. TCU (L, 38-28)
Opp: 2001, C. Owens at Hawaii (L, 72-45)

#### PUNT WAS BLOCKED:

BYU: 2012, by K. Van Noy at Georgia Tech (W, 41-17) Opp: 2006, by C. Tennial vs. Tulsa (W, 49-24)

#### PUNT BLOCKED FOR A TOUCHDOWN:

BYU: 2004, by G. Lovely at Air Force (W, 41-24) Opp: 2005, by C. Wells, TD by G. Rybak vs. Air Force (W, 62-41)

#### PUNT 60 YARDS OR MORE:

BYU: 2012, R. Stephenson 60 at San Jose State (L, 20-14)

Opp: 2012, A. Dunnachie 60 vs. Hawaii (W, 47-0)

#### PUNT 70 YARDS OR MORE:

BYU: 2007, C. Santiago 75 vs. New Mexico (W, 31-24) Opp: 2011, T. Campbell 73 at Ole Miss (W, 14-13)

#### PUNT AVERAGE 50 OR MORE (min. 3):

BYU: 2012, R. Stephenson 50.0 at San Jose State (L, 20-14)

#### Opp: 2011, T. Campbell 56.8 at Ole Miss (W, 14-13)

DID NOT PUNT DURING ENTIRE GAME: BYU: 2011, vs. San Jose State (W, 29-16)

#### GENERAL

#### DEFEATED A RANKED OPPONENT:

BYU: 2009, vs. No. 18 Oregon State (W, 44-20) Opp: 2012 at Utah (L, 24-21)

#### THE LAST TIME OVERTIME WAS PLAYED:

BYU: 2009, vs. Utah (W, 26-23)

**TEAM WAS AHEAD AT HALF AND LOST:**BYU: 2012, at Notre Dame (ahead 14-7, lost 17-14)
Opp: 2011, vs. Tulsa (ahead 14-10, lost 24-21)

#### SHUTOUT BY OPPONENT IN FIRST HALF:

BYU: 2012, at Boise State (L, 7-6) Opp: 2012, vs. Hawaii (W, 47-0)

#### SHUTOUT BY OPPONENT IN SECOND HALF:

BYU: 2012, at Notre Dame (L, 17-14) Opp: 2012, at San Jose State (L, 20-14)

#### SHUTOUT BY OPPONENT:

BYU: 2003, vs. Utah (L, 3-0) Opp: 2012, vs. Hawaii (W, 47-0)

#### PENALTIES 10 OR MORE:

BYU: 2012, 12 at Utah (L, 24-21) Opp: 2012, 10 at Utah (L, 24-21)

**PENALTY YARDS 100 OR MORE:**BYU: 2012, 10-112 vs. WSU (W, 30-6)
Opp: 2012, 10-112 at Utah (L, 24-21)

#### PENALTIES 1 OR LESS:


BYU: 2010, vs. Nevada (L, 13-27) Opp: 2011, vs. Tulsa (W, 24-21)

#### NO TURNOVERS:

BYU: 2012 at New Mexico State (W, 50-14) Opp: 2012 at New Mexico State (W, 50-14)

#### TIME OF POSSESSION 40 MINUTES OR MORE:

BYU: 2010, 45:01 vs. San Diego State (W, 24-21)





2012 BYU FOOTBALL **GAME-BY-GAME** 

# Box Score (Final) The Automated ScoreBook Washington State vs BYU Cougars (Aug 30, 2012 at Provo, UT)

Score by Quarters	1	2	3	4	Total
Washington State	0	6	0	0	6
BYLL Cougars	7	17	6	0	30

Qtr	Time	Scoring play	

Scoring play
BYU - RIDLEY, Skyler 7 yd pass from NELSON, Riley (STEPHENSON, Ril kick), 10-80 4:24
BYU - FRIEL, Kaneakua 18 yd pass from HILL, Taysom (STEPHENSON, Ril kick), 10-71 2:37
WSU - Furney, Andrew 47 yd field goal, 10-57 2:39
BYU - STEPHENSON, Ril 28 yd field goal, 16-65 6:13
BYU - FRIEL, Kaneakua 25 yd pass from NELSON, Riley (STEPHENSON, Ril kick), 4-46 1:12
WSU - Furney, Andrew 41 yd field goal, 5-53 1:38
BYU - STEPHENSON, Ril 21 yd field goal, 4-6 1:12
BYU - STEPHENSON, Ril 31 yd field goal, 12-66 6:04

	WSU	BYU
FIRST DOWNS	18	24
RUSHES-YARDS (NET)	165	41-123
PASSING YDS (NET)	229	303
Passes Att-Comp-Int	45-30-2	37-26-0
TOTAL OFFENSE PLAYS-YARDS	61-224	78-426
Fumble Returns-Yards	0-0	0-0
Punt Returns-Yards	1-17	0-0
Kickoff Returns-Yards	6-140	0-0
Interception Returns-Yards	0-0	2-64
Punts (Number-Avg)	6-27.3	2-49.0
Fumbles-Lost	0-0	0-0
Penalties-Yards	8-73	10-112
Possession Time	26:09	33:51
Third-Down Conversions	5 of 15	10 of 17
Fourth-Down Conversions	1 of 1	1 of 1
Red-Zone Scores-Chances	0-1	5-6
Sacks By: Number-Yards	2-16	3-22

RUSHING: Washington State-Winston, Carl 4-7; Caldwell, T. 4-4; Brooks, Leon 2-2; Tuel, Jeff 6-minus 18. BYU Cougars-ALISA, Michael 13-54; FOOTE, David 4-26; NELSON, Ribey 12-18; WILLIAMS, Jamaa 6-15; FALSLEV, JD 2-7; HILL, Taysom 2-6; PRITCHARD, Iona 1-minus 1; TEAM 1-minus 2.

PASSING: Washington State-Tuel, Jeff 30-45-2-229. BYU Cougars-NELSON, Riley 25-36-0-285; HILL, Taysom 1-1-0-18.

RECEIVING: Washington State-Galvin, Rickey 6-38; Myers, Isiah 5-50; Wilson, Marq. 4-61; Marks, Gabe 3-16; Simone, Gino 3-10; Brooks, Leon 3-minus 2; Williams, Dom. 2-25; Bartolone, B. 1-22; Winston, Carl 1-5; Lintz, Andrei 1-2; Caldwell, T. 1-2. BVL Cougars-FRIEL, Kaneakua 6-101; RIDLEY, Skyler 6-54; FALSLEV, JD 5-55; APO, Ross 4-31; HOFFMAN, Cody 3-46; HOLT, Austin 1-9; ALISA, Michael 1-7.

INTERCEPTIONS: Washington State-None. BYU Cougars-JOHNSON, Jordan 1-64; KAVEINGA, Uona 1-0.

FUMBLES: Washington State-None. BYU Cougars-None.

Washington State (0-1) vs. BYU Cougars (1-0)
Date: Aug 30, 2012 • Site: Provo, UT • Stadium: LaVell Edwards Stadi
Attendance: 57045

Kickoff time: 8:15 • End of Game: 11:39 pm • Total elapsed time: 3:24 Officials: Referee: Jay Stricherz; Umpire: Jerry Meyerhoff; Linesman: Cap Anderson; Line judge: Randy Campbell; Back Judge: Brad Robinson; Field judge: Steve Currie; Side judge: Clay Reynard; Scorer: BYU Athletics; Temperature: 72 • Wind: S @ 8 • Weather: Overcast

# Box Score (Final) The Automated ScoreBook #25 BYU Cougars vs UTAH (09/15/12 at Salt Lake City, UTAH)

ПТАН

Score by Quarters	1	2	3	4	Total
BYU Cougars	0	7	0	14	21
UTAH	7	0	17	0	24

Qtr	Time	Scoring	play

Time Scoring play

90:12 UTAH - Tonga, Westlee 17 yd pass from Hays, Jon (Petersen, Colem kick), 2-17 0:46

91:40 BYU - HOFFMAN, Cody 10 yd pass from NELSON, Riley (STEPHENSON, Ril kick), 4-33 1:38

91:27 UTAH - Petersen, Colem 48 yd field goal, 8-23 3:28

90:58 UTAH - Lee, Mo 47 yd fumble recovery (Petersen, Colem kick)

90:59 UTAH - Anderson, Dres 39 yd pass from Hays, Jon (Petersen, Colem kick), 1-39 0:08

13:43 BYU - WILLIAMS, Jamaa 7 yd run (STEPHENSON, Ril kick), 8-75 2:14

93:39 BYU - FRIEL, Kaneakua 1 yd pass from NELSON, Riley (STEPHENSON, Ril kick), 4-14 1:26 09:12 04:40 07:27 01:58 00:57

RVII

BIU	UIAN
25	14
42-106	35-49
206	196
37-17-1	27-18-0
79-312	62-245
0-0	1-47
1-34	4-85
3-62	2-33
0-0	1-13
7-42.9	7-36.9
5-1	2-0
12-75	10-112
27:54	32:06
6 of 17	4 of 16
2 of 2	1 of 2
3-4	1-2
4-22	4-14
	25 42-106 37-17-1 79-312 0-0 1-34 3-62 0-0 7-42.9 5-1 12-75 27:54 6 of 17 2 of 2 3-4

RUSHING: BYU Cougars-ALISA, Michael 15-56; NELSON, Riley 14-34; WILLIAMS, Jamaa 8-30; HILL, Taysom 1-8; FALSLEV, JD 3-6; TEAM 1-minus 28. UTAH-Oliver, Jarrell 11-24; Radley, Lucky 9-22; York, Kelvin 4-7; Murphy, Jake 1-4; Hays, Jon 7-minus 1; Wilson, Travis 2-minus 1; Sellwood, Sean 1-minus 6.

PASSING: BYU Cougars-NELSON, Riley 17-35-1-206; TEAM 0-2-0-0. UTAH-Hays, Jon 18-27-0-196.

RECEIVING: BYU Cougars-HOFFMAN, Cody 8-120; FRIEL, Kaneakua 5-64; ALISA, Michael 2-10; WILSON, Richard 1-9; FALSLEV, JD 1-3. UTAH-Dunn, Reggie 6-56; Anderson, Dres 2-53; Moala, Max 2-30; Tonga, Westlee 1-17; Christopher, De 1-14; Williams, Karl 1-7; Matthews, Luke 1-6; Murphy, Jake 1-6; Rolf, David 1-5; Rogers, Dallin 1-3; Oliver, Jarrell 1-minus 1.

INTERCEPTIONS: BYU Cougars-None. UTAH-Lacy, Ryan 1-13.

FUMBLES: BYU Cougars-NELSON, Riley 3-0; TEAM 1-1; HOFFMAN, Cody 1-0. UTAH-Henderson, Char 1-0; Hays,

BYU Cougars (2-1) vs. UTAH (2-1) Date: 09/15/12 • Site: Salt Lake City, UTAH • Stadium: Rice-Eccles Attendance: 45653

Kickoff time: 8:15 PM • End of Game: 11:58 PM • Total elapsed time: 3:43 Officials: Referee: Greg Burks; Umpire: Scott Campbell; Linesman: George Gusman; Line judge: Walt Coleman; Back judge: Brian Ernest; Field judge: Randy Smith; Side judge: Gene Semko; Temperature: 77 • Wind: NE @ 9 • Weather: Clear

# Box Score (Final) The Automated ScoreBook Weber State vs BYU Cougars (Sep 08, 2012 at Provo, Utah)

Score by Quarters	1	2	3	4	Total
Weber State	0	0	6	7	13
BYU Cougars	7	14	10	14	45

ΥU	l Couga	rs	7	14	10	14	45	1
tr	Time	Scoring play	,					
÷	03:10	BYLL - HOFFM	AN Cor	dy 37 yd	nace fr	om NEI 9	ON Piley	(ST

3rd

	WSU1	BYU
FIRST DOWNS	15	26
RUSHES-YARDS (NET)	43-115	37-225
PASSING YDS (NET)	139	307
Passes Att-Comp-Int	28-15-0	42-26-1
TOTAL OFFENSE PLAYS-YARDS	71-254	79-532
Fumble Returns-Yards	1-12	1-23
Punt Returns-Yards	3-7	4-70
Kickoff Returns-Yards	6-105	2-78
Interception Returns-Yards	1-25	0-0
Punts (Number-Avg)	10-50.7	5-53.2
Fumbles-Lost	3-2	1-1
Penalties-Yards	6-45	6-69
Possession Time	31:50	28:10
Third-Down Conversions	6 of 18	7 of 15
Fourth-Down Conversions	0 of 1	0 of 1
Red-Zone Scores-Chances	2-2	6-6
Sacks By: Number-Yards	1-11	6-40

RUSHING: Weber State-C.J. Tuckett 12-80; Josh Booker 10-64; Kris Parham 5-15; Jordan Adamczyk 1-3; Jordan Clemente 1-minus 1; Tony Epperson 1-minus 8; Mike Hoke 13-minus 38. BYU Cougars-FALSLEY, JD 1-53; ALISA, Michael 11-53; WILLIAMS, Jamaa 3-32; HILL, Taysom 6-27; NELSON, Rijes 3-19; FOOTE, David 5-16; PRITCHARD, Iona 3-7; KURESA, Alex 2-7; LARK, James 1-6; LASIKE, Paul 1-6; TEAM 1-minus 1

PASSING: Weber State-Mike Hoke 13-26-0-91; Jordan Adamczyk 2-2-0-48. BYU Cougars-NELSON, Riley 18-29-1-244; LARK, James 7-10-0-45; HILL, Taysom 1-3-0-18.

RECEIVING: Weber State-Jordan Clemente 4-25; Josh Booker 2-17; Tevia Tolutau 2-14; Xavian Johnson 2-14; Erik Walker 2-11; Chase Nakamura 1-39; Shaydon Kehano 1-10; Kris Parham 1-9. BYU Cougars-HOFPMAN, Cody 7-115; KURESA, Alex 4-51; FRIEL, Kaneakua 4-30; FOOTE, David 2-16; ALISA, Michael 2-8; WILSON, Richard 1-32; MAHINA, Devin 1-18; HOLT, Austin 1-13; RIDLEY, Skyler 1-9; FALSLEV, JD 1-6; MATHEWS, Marcus 1-6; WILLIAMS, Jamaa 1-3.

INTERCEPTIONS: Weber State-Tony Epperson 1-25. BYU Cougars-None

FUMBLES: Weber State-Mike Hoke 2-1; Shaydon Kehano 1-1. BYU Cougars-HOFFMAN, Cody 1-1.

Weber State (0-2) vs. BYU Cougars (2-0)
Date: Sep 08, 2012 • Site: Provo, Utah • Stadium: LaVell Edwards
Attendance: 60314

Kickoff time: 1:05 pm • End of Game: 4:18 pm • Total elapsed time: 3:13 Officials: Referee: Cooper Castlebe; Umpire: Matt Richards; Linesman: Tim Crowley; Line judge: Mark Stewart; Back judge: Joel Wetzel; Field judge: Tom Bessant; Side judge: Dave Curschman; Scorer: BYU Athietics; Temperature: 74 • Wind: 6mph SW • Weather: Clear

#### Box Score (Final) The Automated ScoreBook BYU Cougars vs #24 Boise State (Sep 20, 2012 at Boise, Idaho)

Score by Quarters	1	2	3	4	Total
BYU Cougars	0	0	0	6	6
Daine Chake	_	0	7	_	-

 Time
 Scoring play

 13:24
 BSU - ATKINSON, Mike 36 yd interception return (FRISINA, M. kick)

 03:37
 BYU - HILL, Taysom 4 yd run (HILL, Taysom pass failed), 11-95 4:26

RVII

	610	630
FIRST DOWNS	13	13
RUSHES-YARDS (NET)	39-139	40-116
PASSING YDS (NET)	61	145
Passes Att-Comp-Int	19-8-3	26-15-0
TOTAL OFFENSE PLAYS-YARDS	58-200	66-261
Fumble Returns-Yards	0-0	0-0
Punt Returns-Yards	1-0	4-4
Kickoff Returns-Yards	1-31	1-40
Interception Returns-Yards	0-0	3-42
Punts (Number-Avg)	6-47.0	5-43.2
Fumbles-Lost	2-2	1-0
Penalties-Yards	8-64	8-65
Possession Time	28:00	32:00
Third-Down Conversions	2 of 12	4 of 15
Fourth-Down Conversions	2 of 2	0 of 5
Red-Zone Scores-Chances	1-2	0-3
Sacks By: Number-Yards	1-5	3-18

RUSHING: BYU Cougars-HILL, Taysom 12-72; ALISA, Michael 17-47; NELSON, Riiey 7-13; WILLIAMS, Jamaa 1-6; FALSLEV, JD 1-1; LASIKE, Paul 1-0. Boise State-HARPER, D.J. 31-112; SOUTHWICK, Joe 6-4; AJAYI, Jay 1-2; PERCY, J.C. 1-0; TEAM 1-minus 2.

PASSING: BYU Cougars-HILL, Taysom 4-10-0-42; NELSON, Riley 4-9-3-19. Boise State-SOUTHWICK, Joe 15-25-0-145; POTTER, Chris 0-1-0-0.

RECEIVING: BYU Cougars-HOFFMAN, Cody 3-21; FALSLEY, JD 2-18; WILSON, Richard 1-21; APO, Ross 1-3; ALISA, Michael 1-minus 2. Boise State-MILLER, Matt 7-75; BURROUGHS, M. 3-23; HARPER, D.J. 3-20; HUFF, Holden 1-15; MOORE, Kirby 1-12.

INTERCEPTIONS: BYU Cougars-None. Boise State-ATKINSON, Mike 1-36; TAYLOR, Jamar 1-6; IOANE, Jeremy

FUMBLES: BYU Cougars-ALISA, Michael 1-1; NELSON, Riley 1-1. Boise State-TAYLOR, Jamar 1-0.

BYU Cougars (2-2) vs. Boise State (2-1)
Date: Sep 20, 2012 • Site: Boise, Idaho • Stadium: Bronco Stadium
Attendance: 36864

Kickoff time: 7:07 • End of Game: 10:04 • Total elapsed time: 2:57 Officials: Referee: Reggie Smith; Umpire: Michael Cooper; Linesman: Mike I Line judge: Kevin Vicknair; Back judge: Corey Luxner; Field judge: J Taylor; Side judge: Tim Murray; Scorer: James Hays; Temperature: 76 F • Wind: wsw 5 mp • Weather: Smokey Linesman: Mike Moeller:

2012 BYU FOOTBALL **GAME-BY-GAME** 

# Box Score (Final) The Automated ScoreBook Hawai'i vs BYU Cougars (Sep 28, 2012 at Provo, Utah)

Score by Quarters	1	2	3	4	Total
Hawai'i	0	0	0	0	0
BYLL Cougars	7	13	20	7	47

		Scoring play
1st	10:48	BYU - WILLIAMS, Jamaa 2 yd run (STEPHENSON, Ril kick), 9-77 4:12
2nd	14:52	BYU - APO, Ross 22 yd pass from HILL, Taysom (STEPHENSON, Ril kick), 7-80 2:27
	06:16	BYU - HILL, Taysom 68 yd run (STEPHENSON, Ril kick blockd), 3-87 1:14
3rd	13:38	BYU - WILLIAMS, Jamaa 3 yd run (STEPHENSON, Ril kick), 2-3 0:36
	04:18	BYU - MAHINA, Devin 12 yd pass from HILL, Taysom (STEPHENSON, Ril kick), 6-70 2:35
	00:00	BYU - LASIKE, Paul 4 yd run (STEPHENSON, Ril kick failed), 6-23 3:03
4th	06:58	BYU - LASIKE, Paul 1 yd run (SORENSEN, Justi kick), 11-72 5:58

	UH	BYU
FIRST DOWNS	9	30
RUSHES-YARDS (NET)	27-41	54-396
PASSING YDS (NET)	108	144
Passes Att-Comp-Int	27-12-1	24-14-1
TOTAL OFFENSE PLAYS-YARDS	54-149	78-540
Fumble Returns-Yards	0-0	1-1
Punt Returns-Yards	0-0	3-15
Kickoff Returns-Yards	4-72	1-23
Interception Returns-Yards	1-13	1-0
Punts (Number-Avg)	8-48.8	4-44.8
Fumbles-Lost	2-2	2-0
Penalties-Yards	7-75	6-70
Possession Time	24:11	35:49
Third-Down Conversions	1 of 12	7 of 14
Fourth-Down Conversions	0 of 2	1 of 2
Red-Zone Scores-Chances	0-0	5-5
Sacks By: Number-Yards	4-24	3-33

RUSHING: Hawai'i-GREGORY, Will 20-68; LISTER, John 1-3; JACKSON, S. 2-1; EDWARDS, Mike 1-0; SCHROEDER, Sean 3-minus 31. BYU Cougars-WILLIAMS, Jamaa 15-155; HILL, Taysom 15-143; LASIKE, Paul 10-40; FOOTE, David 10-39; ALISA, Michael 2-12; PRITCHARD, Iona 1-5; LARK, James 1-2.

PASSING: Hawai'i-SCHROEDER, Sean 12-27-1-108. BYU Cougars-HILL, Taysom 12-21-1-112; LARK, James 2-2-0-32; TEAM 0-1-0-0.

RECEIVING: Hawai'i-STUTZMANN, B. 4-65; COFER, Craig 2-14; DAVIS, Trevor 2-9; OSTROWSKI, J. 1-9; LISTER, John 1-5; JACKSON, S. 1-3; GANT, Chris 1-3. BYU Cougars-APO, Ross 3-27; FALSLEV, JD 3-25; WILLIAMS, Jamaa 2-30; HOFFMAN, Cody 2-16; MENDENHALL, Zed 2-9; LASIKE, Paul 1-25; MAINA, Devin

INTERCEPTIONS: Hawai'i-PHILLIPS, N. 1-13. BYU Cougars-SORENSEN, Danie 1-0.

FUMBLES: Hawai'i-SCHROEDER, Sean 2-2. BYU Cougars-WILLIAMS, Jamaa 1-0; HILL, Taysom 1-0.

Hawai'i (1-3,0-1) vs. BYU Cougars (3-2) Date: Sep 28, 2012 • Site: Provo, Utah • Stadium: LaVell Edwards Attendance: 62022

Kickoff time: 6:05 pm • End of Game: 9:26 • Total elapsed time: 3:21 Officials: Referee: Scott Novak; Umpire: Kevin Matthews; Linesman: Rick Smith; Line judge: Frank LeBlanc; Back judge: Lyndon Nixon; Field judge: Nick Lave;

Side judge: Shane Standley; Temperature: 80 • Wind: 0 • Weather: Sunny

Score by Quarters

# Box Score (Final) The Automated ScoreBook Oregon State vs BYU Cougars (Oct 13, 2012 at Provo, Utah)

0.0	couge	, , , , , , , , , , , , , , , , , ,
		Scoring play
1st	12:29	OSU - Wheaton, Markus 11 yd pass from Vaz, Cody (Romaine, Trevor kick), 6-75 2:31
	09:27	BYU - WILLIAMS, Jamaa 1 yd run (SORENSEN, Justi kick), 10-75 3:02
		OSU - Wheaton, Markus 24 yd pass from Vaz, Cody (Romaine, Trevor kick), 2-67 0:28
2nd	03:25	BYU - MAHINA, Devin 2 yd pass from NELSON, Riley (SORENSEN, Justi kick), 12-30 4:15
3rd		OSU - Woods, Storm 16 yd run (Romaine, Trevor kick), 10-81 3:46
		BYU - WILLIAMS, Jamaa 2 yd run (SORENSEN, Justi kick), 9-75 3:36
4th	14:48	OSU - Prince, Colby 5 yd pass from Vaz, Cody (Romaine, Trevor kick), 8-77 2:57
		BYU - SORENSEN, Justi 35 yd field goal, 10-69 3:00
	05:30	OSU - Wheaton, Markus 12 yd run (Romaine, Trevor kick), 5-77 3:20
	04:58	OSU - Poyer, Jordan 49 yd interception return (Romaine, Trevor kick)

	osu	BYU
FIRST DOWNS	23	24
RUSHES-YARDS (NET)	28-118	33-81
PASSING YDS (NET)	332	305
Passes Att-Comp-Int	32-20-0	51-28-3
TOTAL OFFENSE PLAYS-YARDS	60-450	84-386
Fumble Returns-Yards	0-0	0-0
Punt Returns-Yards	1-15	2-30
Kickoff Returns-Yards	3-64	2-34
Interception Returns-Yards	3-91	0-0
Punts (Number-Avg)	6-47.3	5-46.8
Fumbles-Lost	1-0	2-0
Penalties-Yards	8-60	6-60
Possession Time	28:46	31:14
Third-Down Conversions	2 of 11	8 of 18
Fourth-Down Conversions	2 of 2	3 of 3
Red-Zone Scores-Chances	4-5	4-4
Sacks By: Number-Yards	4-27	2-6

RUSHING: Oregon State-Woods, Storm 11-57; Agnew, Malcolm 5-44; Wheaton, Markus 1-12; Cooks, Brandin 2-10; Ward, Terron 2-2; Anderson, Tyler 1-2; Vaz, Cody 4-minus 2; TEAM 2-minus 7. BYU Cougars-WILLIAMS, Jamaa 15-36; NELSON, Riley 13-29; FALSLEV, JD 1-7; PRITCHARD, Iona 1-5; FOOTE, David 1-3; KURESA, Alex 1-2; TEAM 1-minus 1.

PASSING: Oregon State-Vaz, Cody 20-32-0-332. BYU Cougars-NELSON, Riley 28-51-3-305.

RECEIVING: Oregon State-Cooks, Brandin 8-173; Wheaton, Markus 5-66; Hamlett, Connor 2-58; Woods, Storm 2-11; Mullaney, R. 1-14; Prince, Colby 1-5; Cummings, Kevin 1-5. BYU Cougars-HOFFMAN, Cody 10-102; WILLIAMS, Jamaa 4-76; FOOTE, David 3-29; APO, Ross 3-23; FRIEL, Kaneakua 3-18; MAHINA, Devin 2-24; WILSON, Richard 2-32; RIDLEY, Skyler 1-10.

INTERCEPTIONS: Oregon State-Poyer, Jordan 1-49; Reynolds, R. 1-42; Robinson, R. 1-0. BYU

FUMBLES: Oregon State-TEAM 1-0, BYU Cougars-NELSON, Riley 2-0,

Oregon State (5-0,3-0) vs. BYU Cougars (4-3) Date: Oct 13, 2012 • Site: Provo, Utah • Stadium: LaVell Edwards Attendance: 63489

Kickoff time: 1:35 pm • End of Game: 5:06 PM • Total elapsed time: 3:31 Officials: Referee: Michael Batlan; Umpire: Rick DiBernardo; Linesman: Edwin Line judge: Tim Messuri; Back judge: Do Johnston; Field judge: Jeffery Yock; Side judge: Mike Weseloh; Temperature: 54 • Wind: variable • Weather: Cloudy LaVell Edwards stadium sellout

# Box Score (Final) The Automated ScoreBook Utah State vs BYU Cougars (Oct 05, 2012 at Provo, Utah)

Score by Quarters	1	2	3	4	Total
Utah State	3	0	0	0	3
BYU Cougars	0	6	0	0	6

 Qtr
 Time
 Scoring play

 1st
 00:34
 USU - Thompson, Josh 26 yd field goal, 13-49 6:04

 2nd
 00:03
 BYU - FALSLEV, JD 3 yd pass from HILL, Taysom (STEPHENSON, Ril kick failed), 4-61 0:25

	USU	BYU
FIRST DOWNS	16	20
RUSHES-YARDS (NET)	24-41	45-145
PASSING YDS (NET)	202	235
Passes Att-Comp-Int	39-22-1	36-24-1
TOTAL OFFENSE PLAYS-YARDS	63-243	81-380
Fumble Returns-Yards	0-0	0-0
Punt Returns-Yards	1-6	22
Kickoff Returns-Yards	2-27	2-37
Interception Returns-Yards	1-8	1-0
Punts (Number-Avg)	7-42.4	6-42.3
Fumbles-Lost	1-1	0-0
Penalties-Yards	7-44	6-50
Possession Time	25:11	34:49
Third-Down Conversions	4 of 14	9 of 20
Fourth-Down Conversions	1 of 1	1 of 3
Red-Zone Scores-Chances	1-2	1-3
Sacks By: Number-Yards	0-0	3-13

RUSHING: Utah State-Keeton, Chuckie 10-23; Williams, Kerwy 14-18. BYU Cougars-HILL, Taysom 19-80; WILLIAMS, Jamaa 17-71; FOOTE, David 4-13; LASIKE, Paul 2-1; TEAM 2-minus 4; FALSLEV, JD 1-minus 16.

PASSING: Utah State-Keeton, Chuckie 22-38-0-202; Webb, Cameron 0-1-1-0. BYU Cougars-HILL, Taysom 24-36-1-235.

RECEIVING: Utah State-Austin, Matt 7-72; Williams, Kerwy 5-39; Webb, Cameron 2-25; Bartiett, Kelle 2-23; Reynolds, Travi 2-22; Marshall, Rober 2-11; Glover-Wright, 2-10. BYU Cougars-HOFFMAN, Cody 8-114; FRIEL, Kaneakua 5-53; FALSLEV, JD 4-17; WILLIAMS, Jamaa 3-21; APO, Ross 2-10; FOOTE, David 1-13; MAHINA, Devin 1-7.

INTERCEPTIONS: Utah State-Fackrell, Kyler 1-8. BYU Cougars-HADLEY, Preston 1-0.

FUMBLES: Utah State-Keeton, Chuckie 1-1. BYU Cougars-None.

Utah State (4-2) vs. BYU Cougars (4-2) Date: Oct 05, 2012 • Site: Provo, Utah • Stadium: LaVell Edwards Attendance: 63086

Kickoff time: 8:26 pm • End of Game: 11:35 pm • Total elapsed time: 3:09 Officials: Referee: Clair Gausman; Umpire: Rico Orsot; Linesman: Tim Schlenvogt; Line judge: John Kilmer; Back judge: Robin Hall; Field judge: Richard Ockey; Side Judge: Bill Stimmel; Temperature: 54 • Wind: calm • Weather: Clear

# Box Score (Final) The Automated ScoreBook BYU Cougars vs #5 Notre Dame (Oct 20, 2012 at Notre Dame, Ind.)

Score by Quarters	1	2	3	4	Total
BYU Cougars	0	14	0	0	14
Notro Damo	7	0	3	7	17

 Qtr
 Time
 Scoring play

 1st
 01:30
 ND - EIFERT 4 yd pass from REES (BRINDZA kick), 5-64 2:34

 2nd
 08:25
 BYU - HOFFMAN, Cody 6 yd pass from NELSON, Riley (SORENSEN, Justi kick), 8-56 3:34

 06:07
 BYU - FRIEL, Kaneakuka 2 yd pass from NELSON, Riley (SORENSEN, Justi kick), 4-30 1:28

 3rd
 02:25
 ND - BRINDZA 24 yd field goal, 7-65 4:06

 4th
 12:52
 ND - ATKINSON, G. 2 yd run (BRINDZA kick), 8-72 3:34

	BYU	ND
FIRST DOWNS	17	16
RUSHES-YARDS (NET)	25-66	43-270
PASSING YDS (NET)	177	119
Passes Att-Comp-Int	36-23-2	17-8-1
TOTAL OFFENSE PLAYS-YARDS	61-243	60-389
Fumble Returns-Yards	0-0	0-0
Punt Returns-Yards	15	23
Kickoff Returns-Yards	2-30	2-37
Interception Returns-Yards	1-9	2-7
Punts (Number-Avg)	6-46.8	4-43.8
Fumbles-Lost	0-0	0-0
Penalties-Yards	4-35	5-51
Possession Time	29:19	30:41
Third-Down Conversions	6 of 13	6 of 14
Fourth-Down Conversions	0 of 0	0 of 0
Red-Zone Scores-Chances	2-3	3-5
Sacks By: Number-Yards	1-8	4-36

RUSHING: BYU Cougars-WILLIAMS, Jamaa 14-64; PRITCHARD, Iona 3-9; NELSON, Riley 8-minus 7. Notre Dame-RIDDICK 15-143; WOOD, C. 18-114; HENDRIX 1-14; ATKINSON, G. 5-11; TEAM 2-minus 4; REES 2-minus 8.

PASSING: BYU Cougars-NELSON, Riley 23-36-2-177. Notre Dame-REES 7-16-1-117; HENDRIX 1-1-0-2.

RECEIVING: BYU Cougars-HOFFMAN, Cody 8-86; WILLIAMS, Jamaa 7-42; APO, Ross 3-25; FRIEL, Kaneakua 2-7; MAHIMA, Devin 1-6; MENDENHALL, Zed 1-6; FALSLEV, JD 1-5. Notre Dame-EIFERT 4-73; JONES, TJ 2-40; ATKINSON, G. 1-4; NIKLAS 1-2.

INTERCEPTIONS: BYU Cougars-VAN NOY, Kyle 1-9. Notre Dame-TE'O 1-7; SPOND 1-0.

FUMBLES: BYU Cougars-None. Notre Dame-None.

BYU Cougars (4-4) vs. Notre Dame (7-0) Date: Oct 20, 2012 • Site: Notre Dame, Ind. • Stadium: Notre Dame Stadium Attendance: 80795

Kickoff time: 3:40 pm • End of Game: 6:44 pm • Total elapsed time: 3:04 Officials: Referee: Jeff Maconaghy; Umpire: Mark Pellis; Linesman: Chad Lorance; Line judge: Tod Reese; Back judge: Johah Monroe; Field judge: Tony Tarantini; Side judge: Mark Windham; Scorer: Kevin Barry; Temperature: 55 • Wind: W 14 • Weather: Partly Sunny ID-1079495

2012 BYU FOOTBALL **GAME-BY-GAME** 

# Box Score (Final) The Automated ScoreBook BYU Cougars vs Georgia Tech (Oct 27, 2012 at Atlanta, Ga.)

Score by Quarters	1	2	3	4	Total
BYU Cougars	7	17	7	10	41
Georgia Tech	7	7	3	0	17

Qtr	Time	Scoring play
1st	09:36	BYU - WILLIAMS, Jamaa 6 yd run (SORENSEN, Justi kick), 12-55 5:15
	06:06	GT - Johnson, I. 22 yd interception return (Moore, Ju. kick)
2nd	14:56	BYU - WILLIAMS, Jamaa 1 yd run (SORENSEN, Justi kick), 4-58 1:16
	04:46	BYU - NELSON, Riley 10 yd run (SORENSEN, Justi kick), 2-21 0:46
	04:31	GT - Golden, J. 97 yd kickoff return (Moore, Ju. kick)
	00:30	BYU - SORENSEN, Justi 26 yd field goal, 10-42 3:52
3rd	03:43	BYU - WILLIAMS, Jamaa 1 yd run (SORENSEN, Justi kick), 2-2 0:38
	00:21	GT - Moore, Ju. 20 yd field goal, 9-70 3:16
4th	14:50	BYU - WILLIAMS, Jamaa 39 yd pass from NELSON, Riley (SORENSEN, Justi kick), 3-43 0:22
	06:59	BYU - SORENSEN, Justi 26 yd field goal, 11-40 6:20

	BYU	GI
FIRST DOWNS	22	12
RUSHES-YARDS (NET)	46-183	35-117
PASSING YDS (NET)	228	40
Passes Att-Comp-Int	29-20-1	12-4-1
TOTAL OFFENSE PLAYS-YARDS	75-411	47-157
Fumble Returns-Yards	0-0	0-0
Punt Returns-Yards	4-17	11
Kickoff Returns-Yards	4-148	6-182
Interception Returns-Yards	1-26	1-22
Punts (Number-Avg)	2-54.0	6-32.5
Fumbles-Lost	0-0	1-0
Penalties-Yards	7-67	2-16
Possession Time	38:59	21:01
Third-Down Conversions	9 of 16	0 of 10
Fourth-Down Conversions	1 of 1	1 of 1
Red-Zone Scores-Chances	6-7	1-2
Sacks By: Number-Yards	1-6	1-5

RUSHING: BYU Coupars-WILLIAMS, Jamaa 28-107; FALSLEV, JD 3-32; LASIKE, Paul 4-18; NELSON, Riley 7-17; PRITCHARD, Jona 2-12; TEAM 2-minus 3. Georgia Tech-Sims, D. 11-32; Smith, O. 6-31; Godhigh, R. 2-25; Lee, V. 5-14; Washington, T. 5-10; Laskey, Z. 3-6; Snoddy, B. 1-0; Bostic, B. 2-minus 1.

PASSING: BYU Cougars-NELSON, Riley 19-28-1-204; LARK, James 1-1-0-24. Georgia Tech-Lee, V. 3-7-0-31; Washington, T. 1-5-1-9.

RECEIVING: BYU Cougars-HOFFMAN, Cody 7-69; APO, Ross 3-55; WILLIAMS, Jamaa 3-54; FALSLEV, JD 3-12; FRIEL, Kaneakua 2-10; RIDLEY, Skyler 1-24; MATHEWS, Mitch 1-4. Georgia Tech-Smith, O. 2-21; Moore, Je. 1-11; Bostic, B. 1-8.

INTERCEPTIONS: BYU Cougars-SORENSEN, Danie 1-26. Georgia Tech-Johnson, I. 1-22.

FUMBLES: BYU Cougars-None. Georgia Tech-Godhigh, R. 1-0.

BYU Cougars (5-4) vs. Georgia Tech (3-5) Date: Oct 27, 2012 • Site: Atlanta, Ga. • Stadium: Bobb Dodd Stadium Attendance: 50103

Kickoff time: 3:09 pm • End of Game: 6:06 • Total elapsed time: 2:57 Officials: Referee: Mike Defee; Umpire: Robert Richeson; Linesman: Al Green; Line judge: Walt Coleman; Back judge: Terry White; Field judge: Mike Cuttone; Side judge: Eugene Hall; Scorer: Rich Scheff; Temperature: 68 • Wind: WWN 12 • Weather: Partly sunny

#### Box Score (Final) The Automated ScoreBook BYU Cougars vs San Jose State (Nov 17, 2012 at San Jose, Calif.)

Score by Quarters				- 4	Total
BYU Cougars	7	0	0	7	14
San Jose State	13	7	0	0	20

	Qtr	Time	Scoring play
- 3	Lst		SJSU - Grigsby, Noel 51 yd pass from Fales, David (Lopez, Austin kick blockd), 4-65 1:15
		09:26	BYU - WILLIAMS, Jamaa 16 yd run (SORENSEN, Justi kick), 9-79 4:19
		05:04	SJSU - Jones, Chandler 8 yd pass from Fales, David (Lopez, Austin kick), 9-75 4:22
- 2	2nd	13:23	SJSU - Grigsby, Noel 18 yd pass from Fales, David (Lopez, Austin kick), 11-71 5:38
4	4th	02:36	BYU - FOOTE, David 20 yd pass from NELSON, Riley (SORENSEN, Justi kick), 7-46 1:01

	BYU	SJSU
FIRST DOWNS	24	17
RUSHES-YARDS (NET)	33-87	32-59
PASSING YDS (NET)	335	305
Passes Att-Comp-Int	51-28-1	34-25-1
TOTAL OFFENSE PLAYS-YARDS	84-422	66-364
Fumble Returns-Yards	0-0	0-0
Punt Returns-Yards	1-12	2-7
Kickoff Returns-Yards	2-46	0-0
Interception Returns-Yards	1-1	1-30
Punts (Number-Avg)	5-50.0	7-40.6
Fumbles-Lost	3-2	1-0
Penalties-Yards	4-30	5-52
Possession Time	28:03	31:57
Third-Down Conversions	6 of 18	8 of 16
Fourth-Down Conversions	3 of 5	0 of 0
Red-Zone Scores-Chances	2-3	2-2
Sacks By: Number-Yards	2-10	4-26

RUSHING: BYU Cougars-WILLIAMS, Jamaa 15-62; NELSON, Riley 14-11; FALSLEV, JD 3-11; FOOTE, David 1-3. San Jose State-Eskridge, De'Le 17-46; Liaina, Ina 6-27; Jurich, Blake 2-3; Fales, David 3-minus 5; TEAM 3-minus 5; Nunn, Kyle 1-minus 7.

PASSING: BYU Cougars-NELSON, Riley 28-51-1-335. San Jose State-Fales, David 25-34-1-305.

RECEIVING: BYU Cougars-HOFFMAN, Cody 13-155; WILLIAMS, Jamaa 3-50; FALSLEV, JD 3-43; APO, Ross 3-27; FOOTE, David 2-33; RIDLEY, Skyler 2-10; WILSON, Richard 1-12; FRIEL, Kaneakua 1-5. San Jose State-Grigsby, Noel 8-132; Carr, Jabari 8-42; Jones, Chandler 4-30; Otten, Ryan 2-63; Tuitupou, Peter 2-28; Llaina, Ina 1-10.

INTERCEPTIONS: BYU Cougars-SORENSEN, Danie 1-1. San Jose State-Pruitt, Jimmy 1-30.

FUMBLES: BYU Cougars-NELSON, Riley 3-2. San Jose State-Fales, David 1-0.

BYU Cougars (6-5) vs. San Jose State (9-2,4-1) Date: Nov 17, 2012 • Site: San Jose, Calif. • Stadium: Spartan Stadium Attendance: 15494

Kickoff time: 7:41 pm • End of Game: 10:52 pm • Total elapsed time: 3:11 Officials: Referee: Rick Lorniet; Umpire: M. Fitzgerald; Linesman: Bill Scott; Line judge: Rethit Garmond; Back judge: Donnie Aultman; Field judge: Jason Ledet; Side judge: Mike Contreraz; Scorer: Johnny Pham; Temperature: SB F • Wind: SSE@9mph • Weather: Partly Cloudy Replay Judge: Jim LaBorde

# Box Score (Final) The Automated ScoreBook IDAHO vs BYU Cougars (Nov 10, 2012 at Provo, Utah)

Score by Quarters	1	2	3	4	Total
IDAHO	7	0	3	3	13
BYU Cougars	28	14	0	10	52

Qtr		Scoring play
1st		BYU - HOFFMAN, Cody 6 yd pass from NELSON, Riley (SORENSEN, Justi kick), 5-64 2:31
	07:50	BYU - WILLIAMS, Jamaa 9 yd run (SORENSEN, Justi kick), 2-62 0:32
	04:08	BYU - WILLIAMS, Jamaa 10 yd run (SORENSEN, Justi kick), 7-55 2:47
	01:47	IDAHO - Mike Scott 33 yd pass from Logan Bushnell (Trey Farquhar kick), 6-70 2:13
	00:04	BYU - HADLEY, Spencer 2 yd fumble recovery (SORENSEN, Justi kick)
2nd		BYU - HOFFMAN, Cody 6 yd pass from NELSON, Riley (SORENSEN, Justi kick), 7-33 2:34
	06:49	BYU - HOFFMAN, Cody 4 yd pass from NELSON, Riley (SORENSEN, Justi kick), 7-58 2:48
3rd	08:28	IDAHO - Trey Farquhar 39 yd field goal, 6-48 1:46
4th	12:00	BYU - RAYMOND, Cody 2 yd pass from LARK, James (SORENSEN, Justi kick), 8-42 3:10
	01:50	BYU - SORENSEN, Justi 31 yd field goal, 13-72 6:08
	00.00	IDAHO - Trey Farguhar 35 vd field goal 1-0.0:06

	IDAHO	BYU
FIRST DOWNS	15	29
RUSHES-YARDS (NET)	23-61	45-252
PASSING YDS (NET)	212	285
Passes Att-Comp-Int	38-20-2	42-25-0
TOTAL OFFENSE PLAYS-YARDS	61-273	87-537
Fumble Returns-Yards	0-0	1-2
Punt Returns-Yards	15	23
Kickoff Returns-Yards	4-68	3-55
Interception Returns-Yards	0-0	2-22
Punts (Number-Avg)	5-41.8	2-42.5
Fumbles-Lost	4-3	4-2
Penalties-Yards	5-52	4-20
Possession Time	24:18	35:42
Third-Down Conversions	2 of 12	8 of 17
Fourth-Down Conversions	0 of 1	3 of 5
Red-Zone Scores-Chances	1-1	7-10
Sacks By: Number-Yards	0-0	0-0

RUSHING: IDAHO-Ryan Bass 12-33; Logan Bushnell 3-19; Justin Parkins 4-10; James Baker 1-3; Todd Handley 1-2; Bobby Cowan 1-1; TEAM 1-minus 7. BYU Cougars-WILLIAMS, Jamaa 10-104; NELSON, Rig. 7-49; LASIKE, Paul 12-44; FOOTE, David 10-38; LARK, James 3-11; PRICHARD, Jona 1-3; FALSLEV, JD

PASSING: IDAHO-Logan Bushnell 19-35-2-206; Taylor Davis 1-2-0-6; Mike Scott 0-1-0-0. BYU Cougars-NELSON, Riley 19-31-0-236; LARK, James 6-11-0-49.

RECEIVING: IDAHO-Jahrie Level 6-40; Najee Lovett 4-59; Mike Scott 3-65; Michael LaGrone 3-20; Ryan Bass 1-14; Tracy Carter 1-6; Roman Runner 1-6; Solomon Dixon 1-2. BYU Cougars-HOFFMAN, Cody 9-108; APO, Ross 4-70; RIDLEY, Skyler 4-53; RAYMOND, Cody 2-5; MATHEWS, Mitch 1-23; HENDERSON, Kurt 1-8; FOOTE, David 1-8; REDEN, Stehly 1-7; WILLIAMS, Jamna 1-4; FALSLEV, JD 1-minus 1.

INTERCEPTIONS: IDAHO-None. BYU Cougars-UNGA, Uani 1-22; BUCKNER, Robbie 1-0.

FUMBLES: IDAHO-TEAM 1-1; Justin Parkins 1-1; Todd Handley 1-0; Logan Bushnell 1-1. BYU Cougars-HENDERSON, Kurt 1-0; LASIKE, Paul 1-1; FALSLEV, JD 1-0; RAYMOND, Cody 1-1.

IDAHO (1-9,1-3) vs. BYU Cougars (6-4) Date: Nov 10, 2012 • Site: Provo, Utah • Stadium: LaVell Edwards Attendance: 61009

Kickoff time: 8:22 pm • End of Game: 11:35 pm • Total elapsed time: 3:13 Officials: Referee: Tom Walker; Umpire: John Mascarello; Linesman: Brad Edwards; Line judge: David Oliver; Back; Judge: Coret, Luxner; Field Judge: Scott Galines; Side judge: Anthony Flemling; Temperature: 27 F • Wind: NW Imph • Weather: Overcast; snow likel

# Box Score (Final) The Automated ScoreBook BYU Cougars vs NMSU (Nov 24, 2012 at Las Cruces, NM)

Score by Quarters	1	2	3	4	Total
BYU Cougars	0	20	10	20	50
NMSU	0	7	7	0	14

Otr Time Scoring play

2nd	12:55	NMSU - Scoggins, P. 8 yd pass from Manley, Andrew (Johnson, M. kick), 12-78 5:13
	07:30	BYU - HOFFMAN, Cody 5 yd pass from LARK, James (SORENSEN, Justi kick failed), 12-73 5:20
	02:44	BYU - FALSLEV, JD 4 yd pass from LARK, James (SORENSEN, Justi kick), 7-36 3:05
	00:34	BYU - HOFFMAN, Cody 2 yd pass from LARK, James (SORENSEN, Justi kick), 8-66 1:02
3rd	11:05	BYU - SORENSEN, Justi 31 yd field goal, 13-66 3:48
	09:32	NMSU - Bateman, K. 67 yd pass from Manley, Andrew (Johnson, M. kick), 4-82 1:27
	03:52	BYU - HOFFMAN, Cody 31 yd pass from LARK, James (SORENSEN, Justi kick), 6-42 0:54
4th	12:35	BYU - HOFFMAN, Cody 6 yd pass from LARK, James (SORENSEN, Justi kick failed), 12-40 4:43
	09:09	BYU - HOFFMAN, Cody 64 yd pass from LARK, James (SORENSEN, Justi kick), 1-64 0:13
	02.26	DVII MENDENHALL Zod 1 vd mm (CODENCEN Justi kiels) 9 73 4.37

NMSU

BYU

29	10
35-136	27-29
384	158
50-34-0	24-13-0
85-520	51-187
0-0	0-0
6-73	0-0
3-51	3-53
0-0	0-0
2-53.5	9-46.7
1-0	0-0
4-25	6-45
34:32	25:28
9 of 16	4 of 13
3 of 3	0 of 0
6-7	1-1
5-44	1-8
	35-136 384 50-34-0 85-520 0-0 6-73 3-51 0-0 2-53.5 1-0 4-25 34:32 9 of 16 3 of 3 6-7

RUSHING: BYU Cougars-WILLIAMS, Jamaa 19-62: FOOTE, David 4-52: LASIKE, Paul 3-20: MENDENHALL, Zed 2-3; LARK, James 5-1; TEAM 2-minus 2. NMSU-Morrison, G. 16-64; Powell, Tiger 3-3; TEAM 1-minus 1; Manley, Andrew 7-minus 37.

PASSING: BYU Cougars-LARK, James 34-50-0-384. NMSU-Manley, Andrew 13-24-0-158.

RECEIVING: BYU Cougars-HOFFMAN, Cody 12-182; FALSLEV, JD 9-68; RIDLEY, Skyler 5-46; APO, Ross 3-31; FRIEL, Kaneakua 2-20; MAHINA, Devin 1-23; WILLIAMS, Jamaa 1-8; FOOTE, David 1-6. NMSU-Bateman, K. 4-93; Scoggins, P. 3-25; Franklin, A. 3-19; Brown, Jerrel 1-15; Walls, Trevor 1-6; Quiroga, David 1-0.

INTERCEPTIONS: BYU Cougars-None. NMSU-None.

FUMBLES: BYU Cougars-LARK, James 1-0. NMSU-None.

BYU Cougars (7-5) vs. NMSU (1-10,0-5)
Date: Nov 24, 2012 • Site: Las Cruces, NM • Stadium: Aggie Memorial
Attendance: 12571

Kickoff time: 1:34 pm • End of Game: 4:44 pm • Total elapsed time: 3:10
Officials: Referee: C. Castleberry; Umpire: Matt Richards; Linesman: Tim Crowley;
Line judge: Mark Stewart; Back judge: Lyndon Nixon; Field judge: Bobby Bernard;
Side judge: Dave Curschman; Scorer: Mike Lujan;
Temperature: • Wind: • Weather:

# The Automated ScoreBook BYU Cougars Overall Team Statistics (as of Dec 13, 2012) All games

Team Statistics	BYU	OPP
SCORING	350	176
Points Per Game	29.2	14.7
FIRST DOWNS	283	178
Rushing	119	58
Passing	144	99
Penalty	20	21
RUSHING YARDAGE	1939	1011
Yards gained rushing	2267	1364
Yards lost rushing	328	353
Rushing Attempts	475	373
Average Per Rush	4.1	2.7
Average Per Game	161.6	84.2
TDs Rushing	21	5
PASSING YARDAGE	2970	2185
Comp-Att-Int	273-454-14	202-349-9
Average Per Pass	6.5	6.3
Average Per Catch	10.9	10.8
Average Per Game	247.5	182.1
TDs Passing	25	12
TOTAL OFFENSE	4909	3196
Total Plays	929	722
Average Per Play	5.3	4.4
Average Per Game	409.1	266.3
KICK RETURNS: #-Yards	25-595	39-821
PUNT RETURNS: #-Yards	27-241	20-132
INT RETURNS: #-Yards	9-122	14-251
KICK RETURN AVERAGE	23.8	21.1
PUNT RETURN AVERAGE	8.9	6.6
INT RETURN AVERAGE	13.6	17.9
FUMBLES-LOST	20-8	16-8
PENALTIES-Yards	77-677	77-690
Average Per Game	56.4	57.5
PUNTS-Yards	52-2444	80-3399
Average Per Punt	47.0	42.5
Net punt average	42.2	37.7
KICKOFFS-Yards	67-4166	40-2444
Average Per Kick	62.2	61.1
Net kick average	50.9	38.1
TIME OF POSSESSION/Game	32:12	27:48
3RD-DOWN Conversions	87/193	46/166
3rd-Down Pct	45%	28%
4TH-DOWN Conversions	20/28	6/16
4th-Down Pct	71%	38%
SACKS BY-Yards	31-209	28-185
MISC YARDS	0	20-103
TOUCHDOWNS SCORED	47	22
	9-17	8-15
FIELD GOALS-ATTEMPTS		
ON-SIDE KICKS	1-1	0-0
RED-ZONE SCORES	(48-60) 80%	(16-26) 62%
RED-ZONE TOUCHDOWNS	(39-60) 65%	(12-26) 46%
PAT-ATTEMPTS	(41-46) 89%	(20-22) 91%
ATTENDANCE	366965	241480
Games/Avg Per Game	6/61161	6/40247
Neutral Site Games		0/0

Score by Quarters	1st	2nd	3rd	4th	ОТ	Total
BYU Cougars	70	129	60	91	0	350
Opponents	58	27	53	38	0	176

## The Automated ScoreBook BYU Cougars Overall Individual Statistics (as of Dec 13, 2012) All games

Rushing	gp-gs	att	gain	loss	net	avg	td	lg	avg/g	Punt Returns	no.	yds avg	td	lg
WILLIAMS, Jamaa	12-7		765	21	744	_	11	49	62.0	FALSLEV, JD	24	230 9.6	0	42
HILL, Taysom	6-1	55	374	38	336	6.1	4	68	56.0	VAN NOY, Kyle	1	8 8.0	0	8
ALISA, Michael	5-5	58	246	24	222	3.8	1	21	44.4	KURESA, Alex	1	5 5.0	0	5
FOOTE, David	12-0	39	202	12	190	4.9	0	28	15.8	RAYMOND, Cody	1	-2 -2.0	0	0
NELSON, Riley	9-9	85	346	163	183	2.2	1	20	20.3	Total	27	241 8.9	0	42
LASIKE, Paul	11-0	33	129	0	129	3.9	2	11	11.7	Opponents	20	132 6.6	0	57
FALSLEV, JD	12-1	17	123	19	104		0	53	8.7					
PRITCHARD, Iona	12-4	12	42	2	40	3.3	0	13	3.3	Interceptions	no.	yds avg	td	lg
LARK, James	7-1	10	28	8	20	2.0	1	11	2.9	SORENSEN, Danie	3	27 9.0	0	26
KURESA, Alex	10-1	3	9	0	9	3.0	0	6	0.9	UNGA, Uani	1	2222.0	0	22
MENDENHALL, Ze	12-4	2	3	0	3	1.5	1	2	0.2	HADLEY, Preston	1	0.0	0	0
TEAM	8-0	10	0	41	-41	-4.1	0	0	-5.1	KAVEINGA, Uona	1	0.0	0	0
Total	12	475	2267	328	1939	4.1	21	68	161.6	VAN NOY, Kyle	1	9 9.0	0	9
Opponents	12	373	1364	353	1011	2.7	5	55	84.2	JOHNSON, Jordan	1	6464.0	0	64
•										BUCKNER, Robbie	1	0.0	0	0
Passing	gp-gs	eff	iccom	p-att-	in p	ct	yds	td	lg avg/g	Total	9	12213.6	0	64
NELSON, Riley	9-91	120.5	3181	-306-	1259	.2 20	)11	13	53223.4	Opponents	14	25117.9	3	49
LARK, James	7-11	163.8	6 50	)-74-C	67	.6 5	534	8	64 76.3					
HILL, Taysom	6-11	122.3	9 42	2-71-2	59	.2 4	125	4	28 70.8	Kick Returns	no.	yds avg	td	lg
TEAM	8-0	0.0	0 0	-3-0	0	.0	0	0	0.0	FALSLEV, JD	10	26526.5	0	44
Total	121	127.0	9273	-454-	1460	.1 29	970	25	64247.5	SAMPSON, Joe	8	16821.0	0	44
Opponents	121	116.6	6 202	2-349	9 57	.9 21	185	12	67182.1	HOFFMAN, Cody	3	7224.0	0	34
										FOOTE, David	2	3517.5	0	19
Receiving	gp-gs	no.	yds	avg	td	lg	avg/	'g		HAGUE, Mike	2	5527.5	0	32
HOFFMAN, Cody	12-12	90	1134	12.6	11	64	94.	.5		Total	25	59523.8	0	44
FALSLEV, JD	12-1	33	251	7.6	2	21	20.	9		Opponents	39	82121.1	1	97
FRIEL, Kaneakua	12-12	30	308	10.3	5	25	25.	7		• •				
APO, Ross	11-11	29	302	10.4	1	53	27.	.5		Fumble Returns	no.	yds avg	td	lg
WILLIAMS, Jamaa	12-7	25	288	11.5	1	39	24.	.0		HADLEY, Spencer	2	3 1.5	1	2
RIDLEY, Skyler	12-0	20	206	10.3	1	24	17.	2		KAVEINGA, Uona	1	2323.0	0	23
FOOTE, David	12-0	10	105	10.5	1	20	8.	.8		Total	3	26 8.7	1	23
MAHINA, Devin	8-0	7	90	12.9	2	23	11.	2		Opponents	2	5929.5	1	47
WILSON, Richard	11-3	6	97	16.2	0	32	8.	.8		• •				
ALISA, Michael	5-5	6	23	3.8		7								
KURESA, Alex	10-1	4	51	12.8		27	5.	.1						
MENDENHALL, Ze	12-4	3	15	5.0		8	1.							
MATHEWS, Mitch	6-0	2		13.5		23	4.							
HOLT, Austin	4-0	2	22	11.0	0	13	5.	.5						
RAYMOND, Cody	3-0	2	5	2.5		3	1.							
LASIKE, Paul	11-0	1		25.0		25	2.							
LIENDEDCON Kurt	-	- 4	_0	0.0		_0								

HENDERSON, Kurt 1-0 1 8 8.0 0 8 8.0

7 7.0 0 7 1.0

12 273 2970 10.9 25 64247.5

12 202 2185 10.8 12 67182.1

6 6.0 0 6 2.0

7-0 1

REDEN, Stehly

Total Opponents

MATHEWS, Marcu 3-0 1

# The Automated ScoreBook BYU Cougars Overall Individual Statistics (as of Dec 13, 2012) All games

				PAT					
Scoring	td	fg	kick	rush	rcv	pass	dx s	af	pts
WILLIAMS, Jamaa	12	-	-	-	-	-	-	-	72
HOFFMAN, Cody	11	-	-	-	-	-	-	-	66
SORENSEN, Justi	-	5-11	25-27	-	-	-	-	-	40
FRIEL, Kaneakua	5	-	-	-	-	-	-	-	30
STEPHENSON, Ril	-	4-6	16-19	-	-	-	-	-	28
HILL, Taysom	4	-	-	-	-	0-1	-	-	24
LASIKE, Paul	2	-	-	-	-	-	-	-	12
MAHINA, Devin	2	-	-	-	-	-	-	-	12
FALSLEV, JD	2	-	-	-	-	-	-	-	12
LARK, James	1	-	-	-	-	-	-	-	6
NELSON, Riley	1	-	-	-	-	-	-	-	6
APO, Ross	1	-	-	-	-	-	-	-	6
MENDENHALL, Ze	1	-	-	-	-	-	-	-	6
ALISA, Michael	1	-	-	-	-	-	-	-	6
RIDLEY, Skyler	1	-	-	-	-	-	-	-	6
FOOTE, David	1	-	-	-	-	-	-	-	6
RAYMOND, Cody	1	-	-	-	-	-	-	-	6
HADLEY, Spencer	1	-	-	-	-	-	-	-	6
Total	47	9-17	41-46	-	-	0-1	-	-	350
Opponents	22	8-15	20-22	-	-	-	-	-	176

Total Offense	g	plays	rush	pass	total	avg/g
NELSON, Riley	9	391	183	2011	2194	243.8
HILL, Taysom	6	126	336	425	761	126.8
WILLIAMS, Jamaa	12	151	744	0	744	62.0
LARK, James	7	84	20	534	554	79.1
ALISA, Michael	5	58	222	0	222	44.4
FOOTE, David	12	39	190	0	190	15.8
LASIKE, Paul	11	33	129	0	129	11.7
FALSLEV, JD	12	17	104	0	104	8.7
PRITCHARD, Iona	12	12	40	0	40	3.3
KURESA, Alex	10	3	9	0	9	0.9
MENDENHALL, Ze	12	2	3	0	3	0.2
TEAM	8	13	-41	0	-41	-5.1
Total	12	929	1939	2970	4909	409.1
Opponents	12	722	1011	2185	3196	266.3

Field Goals	fg	pct.	01-19	20-29	30-39	40-49	50-99	lg b	٥lk
STEPHENSON, Ril	4-6	66.7	0-0	2-3	2-3	0-0	0-0	33	C
SORENSEN, Justi	5-11	45.5	0-0	2-4	3-5	0-2	0-0	35	1

FG Sequence	BYU Cougars	Opponents
Washington State	(28),(21),(31),26	(47),(41)
Weber State	(33)	-
UTAH	44,36	37,(48)
Boise State	-	33
Hawai'i	-	-
Utah State	34	(26),38
Oregon State	(35)	-
Notre Dame	46	40,28,(24)
Georgia Tech	(26),25,(26)	35,(20)
IDAHO	28,(31)	53,(39),(35)
San Jose State	-	-
NMSU	39,(31)	-

Numbers in (parentheses) indicate field goal was made.

Punting	no.	yds	avg	lg	tb	fc	i20	50+	blk
STEPHENSON, Ril	51	241	47.3	61	5	9	24	26	0
HILL, Taysom	1	31	31.0	31	1	0	0	0	0
Total	52	244	47.0	61	6	9	24	26	0
Opponents	80	339	42.5	74	7	18	22	25	2

Kickoffs	no.	yds	avg	tb	ob	retn	net	ydln
SORENSEN, Justi	59	3686	32.5	25	2			
STEPHENSON, Ril	8	4806	0.0	0	1			
Total	67	4166	32.2	25	3	21.14	40.6	24
Opponents	40	2446	31.1	13	2	23.83	38.1	26

# The Automated ScoreBook BYU Cougars Overall Individual Statistics (as of Dec 13, 2012) All games

All Purpose	g	rush	rcv	pr	kr	ir	total	avg/g
HOFFMAN,	12	0	1134	0	72	0	1206	100.5
WILLIAMS, J	12	744	288	0	0	0	1032	86.0
FALSLEV, JD	12	104	251	230	265	0	850	70.8
HILL, Tayso	6	336	0	0	0	0	336	56.0
FOOTE, Davi	12	190	105	0	35	0	330	27.5
FRIEL, Kane	12	0	308	0	0	0	308	25.7
APO, Ross	11	0	302	0	0	0	302	27.5
ALISA, Micha	5	222	23	0	0	0	245	49.0
RIDLEY, Skyl	12	0	206	0	0	0	206	17.2
NELSON, Ril	9	183	0	0	0	0	183	20.3
SAMPSON, J	9	0	0	0	168	0	168	18.7
LASIKE, Paul	11	129	25	0	0	0	154	14.0
WILSON, Ric	11	0	97	0	0	0	97	8.8
MAHINA, De	8	0	90	0	0	0	90	11.2
KURESA, Ale	10	9	51	5	0	0	65	6.5
JOHNSON, J	11	0	0	0	0	64	64	5.8
HAGUE, Mik	4	0	0	0	55	0	55	13.8
PRITCHARD,	12	40	0	0	0	0	40	3.3
MATHEWS,	6	0	27	0	0	0	27	4.5
SORENSEN,	12	0	0	0	0	27	27	2.2
HOLT, Austin	4	0	22	0	0	0	22	5.5
UNGA, Uani	12	0	0	0	0	22	22	1.8
LARK, James	7	20	0	0	0	0	20	2.9
MENDENHA	12	3	15	0	0	0	18	1.5
VAN NOY, Ky	12	0	0	8	0	9	17	1.4
HENDERSO	1	0	8	0	0	0	8	8.0
REDEN, Steh	7	0	7	0	0	0	7	1.0
MATHEWS,	3	0	6	0	0	0	6	2.0
RAYMOND,	3	0	5	-2	0	0	3	1.0
TEAM	8	-41	0	0	0	0	-41	<u>-5.1</u>
Total	12	1939	2970	241	595	122	58674	488.9
Opponents	12	1011	2185	132	821	251	44000	366.7

# The Automated ScoreBook BYU Cougars Overall Defensive Statistics (as of Dec 13, 2012) All games

				-	1 . 1		01				F la la .		6.011	
	Defendant Leadens	1	1		ackles		Sacks		defense	1	Fumbles		blkd	
##	Defensive Leaders	gp-gs	ua	a	tot	tfl/yds	no-yds	int-yds		qbh	rcv-yds	ff	kick	saf
44	OGLETREE, Brand	12-12	43	49	92 65	11.5-24		2.07	4	1				
9	SORENSEN, Danie	12-12	39	26	65	2.0-5	1 0 0	3-27	5		1-0	2	•	
7	HADLEY, Preston	12-12	30	28	58	3.0-15	1.0-9	1-0	7	2		1		
	ANSAH, Ezekiel	12-8	30	27	57	13.0-37	4.5-20		8	6		- :	•	
0C	HADLEY, Spencer	12-12	27	25	52	9.0-33	3.5-25		1	2	2-3	1		
3	VAN NOY, Kyle	12-12	32	13	45	18.5-110	11.5-86	1-9	5	8		5	1	
6	JOHNSON, Jordan	11-11	32	12	44	1.5-6	0.5.5	1-64	13			•		
4	KAVEINGA, Uona	12-12	20	22	42	4.0-16	0.5-5	1-0	2	-	1-23		•	
20	BILLS, Craig	12-4	28	13	41				3	-		1		
98	FUGA, Romney	12-12	16	24	40	2.5-4	1.5-3		1					
0B	SAMPSON, Joe	9-8	21	12	33	1.0-2			2	1		- :		
41	UNGA, Uani	12-0	16	11	27	2.5-10	1.0-9	1-22	1			1	•	
52	TIALAVEA, Russe	12-12	5	18	23	2.0-6	1.0-4		2		2-0	-	3	
90	KAUFUSI, Bronso	12-0	10	11	21	4.5-28	3.5-25		1	1	1-0			
	FUA, Alani	12-0	8	5	13									
55	MANUMALEUNA, Ea	4-4	5	6	11	4.0-17	2.0-14		1	1		1		
22	PIKULA, Manoa	11-0	6	3	9	1.5-10						-		
27	FOOTE, David	12-0	3	4	7		-						1	
50	PECK, Remington	8-0	5	2	7	1.0-9	1.0-9							
1H	HADLEY, Matt	7-0	5	2	7	0.5-2								
32	HAGUE, Mike	4-0	3	3	6				1					
33	LASIKE, Paul	11-0	3	1	4									
93	VEA, Simote	8-0	4		4						1-0			
17	RIDLEY, Skyler	12-0	2	1	3									
2	HOFFMAN, Cody	12-12	2	1	3									
96	HORNUNG, Reed	12-0	1	2	3									
15	KURESA, Alex	10-1	2	1	3									
29	POVEY, Skye	3-0	1	1	2									
34	JORGENSEN, Aust	4-0	1	1	2									
21	WILLIAMS, Jamaa	12-7	2		2									
5	PRITCHARD, Iona	12-4	1	1	2									
26	BUCKNER, Robbie	5-1		1	1			1-0	1					
1A	STOUT, Zac	1-0	1		1									
45	BECK, Tyler	4-0	1		1									
48	SAMPSON, Nate	1-0		1	1									
92	CRICHTON, Tui	7-0		1	1									
73	KAFU, Solomone	9-7	1		1									
	LEUTA-DOUYERE,	9-0		1	1					1				
	HANNEMANN, Mica	7-0	1		1									
	MENDENHALL, Zed	12-4		1	1									
	MUEHLMANN, Mike	2-0		1	1					1				
	HANSEN, Braden	10-10	1		1									
13	NELSON, Riley	9-9		1	1									
75		12-12	1		1									
	MATHEWS, Ryker	12-12	1	•	1	•			•	•				
99	STEPHENSON, Ril	12-12	1	•	1	•								
	FALSLEV, JD	12-0		1	1	•	•			-	•			
	THOMPSON, Brett	10-0		1	1	•			•					
13	Total	12	411	334	745	82-334	31-209	9-122	 58	24	8-26	12		•
	Opponents	12	505	436	941	63-270	28-185	14-251	55	16	8-59	12	2	
	Opponents	12	303	430	541	03-270	20-100	14-201	35	10	0-09	14	2	•

# The Automated ScoreBook BYU Cougars Combined Team Statistics (as of Dec 13, 2012) All games

Date Opponent Aug 30, 201 WASHINGTONSTATE Sep 08, 201 WEBER STATE 09/15/12 at UTAH Sep 20, 201 at #24 Paige State	Score Att. W 30-6 57045 W 45-13 60314 L 21-24 45653	Record: All games Conference Non-Conference	Overall 7-5 0-0 7-5	Home 5-1 0-0 5-1	<b>Away</b> 2-4 0-0 2-4	<b>Neutral</b> 0-0 0-0 0-0
Sep 20, 201 at #24 Boise State Sep 28, 201 HAWAI'I Oct 05, 201 UTAHSTATE Oct 13, 201 OREGON STATE Oct 20, 201 at #5 Notre Dame Oct 27, 201 at Georgia Tech Nov 10, 201 IDAHO Nov 17, 201 at San Jose State Nov 24, 201 at NMSU	L 6-7 36864 W 47-0 62022 W 6-3 63086 L 24-42 63489 L 14-17 80795 W 41-17 50103 W 52-13 61009 L 14-20 15494 W 50-14 12571	Team Statistics FIRST DOWNS Rushing Passing Penalty RUSHING YARDA Rushing Attempt Average Per Rus	ts		283 119 144 20 1939 475 4.1	OPP 178 58 99 21 1011 373 2.7
Rushing         gp-gs         att         gain loss           WILLIAMS, Jamaa         12-7         151         765         21           HILL, Taysom         6-1         55         374         38           ALISA, Michael         5-5         58         246         24           FOOTE, David         12-0         39         202         12           NELSON, Riley         9-9         85         346         163           LASIKE, Paul         11-0         33         129         0           FALSLEV, JD         12-1         17         123         19           PRITCHARD, Iona         12-4         12         42         2           LARK, James         7-1         10         28         0           MENDENHALL, Ze         10-1         3         9         0           MENDENHALL, Ze         12-4         2         3         0           TEAM         8-0         10         0         41           Total         12         475         2267         328           Opponents         12         373         1364         353	190 4.9 0 28 15.8 183 2.2 1 20 20.3 129 3.9 2 11 11.7 104 6.1 0 53 8.7 40 3.3 0 13 3.3 20 2.0 1 11 2.9 9 3.0 0 6 0.9 3 1.5 1 2 0.2 -41 -4.1 0 0 -5.1 1939 4.1 21 68161.6	Average Per Gai TDs Rushing PASSING YARDA Comp-Att-Int Average Per Pas Average Per Gai TDs Passing TOTAL OFFENSE Average Per Gai KICK RETURNS: PUNT RETURNS: #	AGE ss ch me E y me #-Yards : #-Yards	273-45 273-45 2 4 25 27	61.6 21 2970 4-14 6.5 10.9 147.5 25 4909 5.3 .09.1 -595 -241	84.2 5 2185 202-349-9 6.3 10.8 182.1 12 3196 4.4 266.3 39-821 20-132 14-251
Passing         gp-gs         effic comp-att           NELSON, Riley         9-9120.53181-306           LARK, James         7-1163.86         50-74-           HILL, Taysom         6-1122.39         42-71-           TEAM         8-0         0.00         0-3-0           Total         12127.09273-454           Opponents         12116.66         202-349	0 67.6 534 8 64 76.3 2 59.2 425 4 28 70.8 0.0 0 0 0 0.0 -14 60.1 2970 25 64 247.5	FUMBLES-LOST PENALTIES-Yard PUNTS-AVG TIME OF POSSES 3RD-DOWN Conv 4TH-DOWN Conv	ls SSION/G versions	77 52- 3 87	20-8 -677 -47.0 32:12 7/193 20/28	16-8 77-690 80-42.5 27:48 46/166 6/16
Receiving         gp-gs         no.         yds         av           HOFFMAN, Cody         12-12         90         1134         12.1           FALSLEV, JD         12-12         33         251         7.1           FRIEL, Kaneakua         12-12         30         308         10.3           APO, Ross         11-11         29         302         10.3           WILLIAMS, Jamaa         12-7         25         288         11.3           RIDLEY, Skyler         12-0         20         206         10.3           FOOTE, David         12-0         10         105         10.3           MAHINA, Devin         8-0         7         90         12.3           MALISON, Richard         11-3         6         97         16.3           ALISA, Michael         5-5         6         23         3.3           KURESA, Alex         10-1         4         51         12.3           MENDENHALL, Ze         12-4         3         15         5.5           MATHEWS, Mitch         6-0         2         22         11.3           RAYMOND, Cody         3-0         2         5         2.3           LASIKE, Paul	5 11 64 94.5 6 2 21 20.9 5 25 25.7 4 1 53 27.5 5 1 39 24.0 8 1 24 17.2 6 1 20 8.8 7 4.6 8 0 27 5.1 9 0 8 1.2 9 0 32 8.8 9 0 7 4.6 9 0 23 4.5 9 0 13 5.5 9 1 3 1.7 9 0 25 2.3 9 0 8 8.0 9 0 7 1.0 9 0 6 2.0 9 25 64247.5	Interceptions SORENSEN, Dan KAVEINGA, Uona HADLEY, Preston BUCKNER, Robbi UNGA, Uani JOHNSON, Jordal VAN NOY, Kyle  Punting STEPHENSON, R HILL, Taysom  Punt Returns FALSLEV, JD KURESA, Alex RAYMOND, Cody VAN NOY, Kyle Total Opponents	ie 3 1 1 e 1 n 1 no. yd iii 51 24 1 3 no. 24 1 1 1 27	yds avg 27 9.0 0 0.0 0 0.0 22 22.0 64 64.0 9 9.0 Is avg lg 1 47.3 61 1 31.0 31 yds avg 230 9.6 5 5.0 -2 -2.0 8 8.0 241 8.9 132 6.6	0 26 0 0 0 0 0 0 0 22 0 64 0 9 tb fc i 5 9 2 1 0	<b>2050+ blk</b> 24 26 0 0 0 0
STEPHENSON, Ril 4-6 66.7 0-0 2-3 SORENSEN, Justi 5-11 45.5 0-0 2-4	30-39 40-49 50-99 lg blk 2-3 0-0 0-0 33 0 3-5 0-2 0-0 35 1	Kick Returns FALSLEV, JD SAMPSON, Joe HOFFMAN, Cody	10	yds avg 265 26.5 168 21.0 72 24.0	td lg 0 44 0 44 0 34	
Scoring         td         fg         kick         rus           WILLIAMS, Jamaa         12         -         -         -         -           HOFFMAN, Cody         11         -         -         -         -         -           SORENSEN, Justi         -         5-11         25-27         - <td>h rcv pass dxp saf pts 72 66 40 30 28</td> <td>HAGUE, Mike FOOTE, David Total Opponents</td> <td></td> <td>55 27.5 35 17.5 595 23.8 821 21.1</td> <td>0 32 0 19 0 44 1 97</td> <td></td>	h rcv pass dxp saf pts 72 66 40 30 28	HAGUE, Mike FOOTE, David Total Opponents		55 27.5 35 17.5 595 23.8 821 21.1	0 32 0 19 0 44 1 97	
HILL, Taysom 4	- 0-1		0 11 744 2 104 2 336 190 1 1939 29	88 0 51 230 2 0 0 05 0 70 241 5	72 0 - 0 0 - 65 0 0 0 35 0 95 122 5	total avg/g 1206100.5 1032 86.0 850 70.8 336 56.0 330 27.5 5867488.9 1400366.7
RIDLEY, Skyler 1	6   6 6 - 0-1   350   - 176	Total Offense NELSON, Riley HILL, Taysom WILLIAMS, Jamas LARK, James	9 3 6 1 a 12 1	26 336 51 744	2011 219 425 70 0 74	

Date	Opponent		Score	Overall	Conference	Time	Attend
Aug 30, 2012	WASHINGTONSTATE	W	30-6	1-0	0-0	3:24	57045
Sep 08, 2012	WEBER STATE	W	45-13	2-0	0-0	3:13	60314
09/15/12	at UTAH	L	21-24	2-1	0-0	3:43	45653
Sep 20, 2012	at #24 Boise State	L	6-7	2-2	0-0	2:57	36864
Sep 28, 2012	HAWAI'I	W	47-0	3-2	0-0	3:21	62022
Oct 05, 2012	UTAHSTATE	W	6-3	4-2	0-0	3:09	63086
Oct 13, 2012	OREGONSTATE	L	24-42	4-3	0-0	3:31	63489
Oct 20, 2012	at #5 Notre Dame	L	14-17	4-4	0-0	3:04	80795
Oct 27, 2012	at Georgia Tech	W	41-17	5-4	0-0	2:57	50103
Nov 10, 2012	IDAHO	W	52-13	6-4	0-0	3:13	61009
Nov 17, 2012	at San Jose State	L	14-20	6-5	0-0	3:11	15494
Nov 24, 2012	at NMSU	W	50-14	7-5	0-0	3:10	12571

## The Automated ScoreBook BYU Cougars Team Game-by-Game (as of Dec 13, 2012) All games

#### **TEAM STATISTICS**

			Rushir	ng		F	Receivi	ng		Pas	ssing		Kic	k Ret	urn	s	Pur	nt Ret	urns	tot
Date	Opponent	no.	yds	td	lg	no.	yds	td	Ig	cmp-att-int	yds	td Ig	no.	yds	td	lg	no.	yds	td I	off
Aug 30	WASHINGTONSTATE	41	123	0	16	26	303	3 2	28	26-37-0	303	3 28	0	0	0	0	0	0	0	426
Sep 08	WEBER STATE	37	225	4	53	26	307	2 3	37	26-42-1	307	2 37	2	78	0	44	4	70	0 3	532
09/15/12	2 at UTAH	42	106	1	20	17	206	2 4	47	17-37-1	206	2 47	3	62	0	32	1	34	0.3	1 312
Sep 20	at Boise State	39	139	1	17	8	61	0 2	21	8-19-3	61	0 21	1	31	0	31	1	0	0	200
Sep 28	HAWAI'I	54	396	5	68	14	144	2 2	25	14-24-1	144	2 25	1	23	0	23	3	15	0 1	540
Oct 05	UTAHSTATE	45	145	0	17	24	235	1 2	28	24-36-1	235	1 28	2	37	0	21	2	-2	0	380
Oct 13	OREGONSTATE	33	81	2	16	28	305	1 3	31	28-51-3	305	1 31	2	34	0	20	2	30	0 2	386
Oct 20	at Notre Dame	25	66	0	21	23	177	2 2	20	23-36-2	177	2 20	2	30	0	16	1	-5	0	243
Oct 27	at Georgia Tech	46	183	4	23	20	228	1 4	43	20-29-1	228	1 43	4	148	0	44	4	17	0	411
Nov 10	IDAHO	45	252	2	49	25	285	4 5	53	25-42-0	285	4 53	3	55	0	37	2	-3	0	537
Nov 17	at San Jose State	33	87	1	16	28	335	1 2	26	28-51-1	335	1 26	2	46	0	25	1	12	0 1	422
Nov 24	at NMSU	35	136	1	28	34	384	6 6	34	34-50-0	384	6 64	3	51	0	20	6	73	0 4	520
BYU Cou	ugars	475	1939	21	68	273	2970	25 6	34	273-454-1	2970	25 64	25	595	0	44	27	241	0 4	4909
		373	1011	5	55	202	2185	12 6	37	202-349-9	2185	12 67	39	821	1	97	20	132	0 5	3196

Games played: 12 Avg per rush: 4.1 Avg per catch: 10.9 Pass efficiency: 127.09 Kick ret avg: 23.8 Punt ret avg: 8.9

All purpose avg/game: 488.9 Total offense avg/gm: 409.1

		Ta	ckles		Sacks	Fun	nble	Pass I	Defens	e	Blkd	PAT At	temp	ts		
Date Opponent	ua	а	total	tfl-yds	no-yds	ff	fr-yds	int-yds	qbh	brup	kick	kick r	ush	rcv	saf	pts
Aug 3 WASHINGTON STA	39	18	57	7.0-30	3.0-22	0	0-0	2-64	7	7	1	3-3	0	0	0	30
Sep 0 WEBER STATE	44	38	82	9.0-50	6.0-40	3	2-23	0-0	2	6	1	6-6	0	0	0	45
09/15/ at UTAH	37	42	79	11.0-42	4.0-22	1	0-0	0-0	0	3	1	3-3	0	0	0	21
Sep 2 at Boise State	46	22	68	7.0-13	1.0-5	0	0-0	0-0	0	4	0	0-0	0	0	0	6
Sep 2 HAWAI'I	31	24	55	7.0-44	3.0-33	2	2-1	1-0	5	6	0	5-7	0	0	0	47
Oct 05 UTAH STATE	40	8	48	9.0-30	3.0-13	1	1-0	1-0	4	6	0	0-1	0	0	0	6
Oct 13 OREGON STATE	28	30	58	4.0-8	2.0-6	0	0-0	0-0	3	6	0	3-3	0	0	0	24
Oct 20 at Notre Dame	26	40	66	6.0-18	1.0-8	0	0-0	1-9	1	2	0	2-2	0	0	0	14
Oct 27 at Georgia Tech	32	22	54	5.0-15	1.0-6	1	0-0	1-26	0	1	1	5-5	0	0	0	41
Nov 1 IDAHO	33	20	53	1.0-2	0.0-0	3	3-2	2-22	2	6	0	7-7	0	0	0	52
Nov 1 at San Jose State	36	30	66	8.0-32	2.0-10	1	0-0	1-1	0	4	1	2-2	0	0	0	14
Nov 2 at NMSU	19	40	59	8.0-50	5.0-44	0	0-0	0-0	0	7	0	5-7	0	0	0	50
BYU Cougars	411	334	745	82.0-334	31.0-209	12	8-26	9-122	24	58	5	41-46	0	0	0	350
-	505	436	941	63 0-270	28 0-185	12	8-59	14-251	16	55	2	20-22	Ο	0	0	176

				Pur	nting					Field	Goals	-		Ki	ckoffs		
Date Opponent	no.	yds	avg	long	blkd	tb	fc	<b>50</b> +	i20	md-att	long blk	d	no.	yds	avg	tb	ob
Aug 3 WASHINGTON STA	2	98	49.0	53	0	0	0	1	1	3-4	31	0	7	430	61.4	1	0
Sep 0 WEBERSTATE	5	266	53.2	61	0	1	0	4	3	1-1	33	0	8	480	60.0	1	1
09/15/ at UTAH	7	300	42.9	53	0	0	1	3	4	0-2	0	1	4	240	60.0	2	0
Sep 2 at Boise State	6	282	47.0	57	0	0	1	4	4	0-0	0	0	2	130	65.0	1	0
Sep 2 HAWAI'I	4	179	44.8	61	0	1	1	1	1	0-0	0	0	8	519	64.9	4	0
Oct 05 UTAH STATE	6	254	42.3	57	0	1	1	2	1	0-1	0	1	2	108	54.0	0	0
Oct 13 OREGON STATE	5	234	46.8	60	0	0	1	2	2	1-1	35	0	5	315	63.0	2	0
Oct 20 at Notre Dame	6	281	46.8	55	0	1	2	3	2	0-1	0	0	3	189	63.0	1	0
Oct 27 at Georgia Tech	2	108	54.0	61	0	1	0	1	1	2-3	26	0	8	501	62.6	2	0
Nov 1 IDAHO	2	85	42.5	55	0	0	0	1	2	1-2	31	0	9	575	63.9	4	1
Nov 1 at San Jose State	5	250	50.0	60	0	1	1	3	2	0-0	0	0	2	95	47.5	1	1
Nov 2 at NMSU	2	107	53.5	58	0	0	1	1	1	1-2	31	0	9	584	64.9	6	0
BYU Cougars	52	2444	47.0	61	0	6	9	26	24	9-17	35	2	67 -	4166	62.2	25	3
_	80	3399	42.5	74	2	7	18	25	22	8-15	48	1	40	2444	61.1	13	2

# The Automated ScoreBook BYU Cougars Opponent Game-by-Game (as of Dec 13, 2012) All games

#### OPPONENT STATISTICS

			Rushir	ng		F	Receivi	ng	Pa	ssing		Kid	k Ret	urns	•	Pur	nt Ret	urns	<b>&gt;</b>	tot
Date	Opponent	no.	yds	td	lg	no.	yds	td I	g cmp-att-int	yds	td lg	no.	yds	td	lg	no.	yds	td	lg	off
Aug 30	WASHINGTONSTATE	16	-5	0	5	30	229	0 2	6 30-45-2	229	0 26	6	140	0	63	1	17	0	17	224
Sep 08	WEBER STATE	43	115	2	28	15	139	0 3	9 15-28-0	139	0 39	6	105	0	34	3	7	0	7	254
09/15/12	2 at UTAH	35	49	0	11	18	196	2 3	9 18-27-0	196	2 39	2	33	0	18	4	85	0	57	245
Sep 20	at Boise State	40	116	0	35	15	145	0 2	3 15-26-0	145	0 23	1	40	0	40	4	4	0	4	261
Sep 28	HAWAI'I	27	41	0	18	12	108	0 3	0 12-27-1	108	0 30	4	72	0	22	0	0	0	0	149
Oct 05	UTAHSTATE	24	41	0	12	22	202	0 1	6 22-39-1	202	0 16	2	27	0	16	1	6	0	6	243
Oct 13	OREGONSTATE	28	118	2	30	20	332	3 5	9 20-32-0	332	3 59	3	64	0	23	1	15	0	15	450
Oct 20	at Notre Dame	43	270	1	55	8	119	1 3	3 8-17-1	119	1 33	2	37	0	20	2	-3	0	0	389
Oct 27	at Georgia Tech	35	117	0	22	4	40	0 1	2 4-12-1	40	0 12	6	182	1	97	1	-1	0	0	157
Nov 10	IDAHO	23	61	0	15	20	212	1 3	3 20-38-2	212	1 33	4	68	0	28	1	-5	0	0	273
Nov 17	at San Jose State	32	59	0	9	25	305	3 5	1 25-34-1	305	3 51	0	0	0	0	2	7	0	8	364
Nov 24	at NMSU	27	29	0	13	13	158	2 6	7 13-24-0	158	2 67	' 3	53	0	21	0	0	0	0	187
Opponer	nts	373	1011	5	55	202	2185	12 6	7 202-349-9	2185	12 67	' 39	821	1	97	20	132	0	57	3196
		475	1939	21	68	273	2970	25 6	4 273-454-1	2970	25 64	25	595	0	44	27	241	0	42	4909

Games played: 12 Avg per rush: 2.7 Avg per catch: 10.8 Pass efficiency: 116.66 Kick ret avg: 21.1 Punt ret avg: 6.6

All purpose avg/game: 366.7 Total offense avg/gm: 266.3

		Ta	ckles		Sacks	Fun	nble	Pass I	Defense	•	Blkd	PAT At	temp	ots		
Date Opponent	ua	а	total	tfl-yds	no-yds	ff	fr-yds	int-yds	qbh l	orup	kick	kick r	ush	rcv	saf	pts
Aug 3 WASHINGTON STA	47	32	79	7.0-26	2.0-16	0	0-0	0-0	2	7	0	0-0	0	0	0	6
Sep 0 WEBER STATE	47	30	77	3.0-17	1.0-11	1	1-12	1-25	0	7	0	1-2	0	0	0	13
09/15/ at UTAH	37	46	83	8.0-21	4.0-14	3	1-47	1-13	0	5	0	3-3	0	0	0	24
Sep 2 at Boise State	31	32	63	9.0-36	3.0-18	2	2-0	3-42	0	2	0	1-1	0	0	0	7
Sep 2 HAWAI'I	53	24	77	7.0-37	4.0-24	1	0-0	1-13	1	3	1	0-0	0	0	0	0
Oct 05 UTAH STATE	53	34	87	0.0-0	0.0-0	0	0-0	1-8	1	6	1	0-0	0	0	0	3
Oct 13 OREGON STATE	39	30	69	5.0-28	4.0-27	0	0-0	3-91	1	3	0	6-6	0	0	0	42
Oct 20 at Notre Dame	31	38	69	7.0-42	4.0-36	0	0-0	2-7	7	2	0	2-2	0	0	0	17
Oct 27 at Georgia Tech	51	32	83	4.0-10	1.0-5	0	0-0	1-22	0	2	0	2-2	0	0	0	17
Nov 1 IDAHO	47	32	79	3.0-5	0.0-0	1	2-0	0-0	3	4	0	1-1	0	0	0	13
Nov 1 at San Jose State	38	44	82	6.0-32	4.0-26	3	2-0	1-30	1	7	0	2-3	0	0	0	20
Nov 2 at NMSU	31	62	93	4.0-16	1.0-8	1	0-0	0-0	0	7	0	2-2	0	0	0	14
Opponents	505	436	941 6	3.0-270	28.0-185	12	8-59	14-251	16	55	2	20-22	0	0	0	176
• •	411	334	745 8	32.0-334	31.0-209	12	8-26	9-122	24	58	5	41-46	0	0	0	350

				Pur	iting					Field	Goals		Ki	ckoffs		
Date Opponent	no.	yds	avg	long	blkd	tb	fc	<b>50</b> +	i20	md-att	long blkd	no.	yds	avg	tb	ob
Aug 3 WASHINGTON STA	6	164	27.3	49	1	0	1	0	1	2-2	47 (	2	130	65.0	2	0
Sep 0 WEBERSTATE	10	507	50.7	74	0	3	0	6	1	0-0	0 0	3	194	64.7	1	0
09/15/ at UTAH	7	258	36.9	56	0	0	2	1	3	1-2	48 1	5	311	62.2	2	0
Sep 2 at Boise State	5	216	43.2	57	0	0	0	2	3	0-1	0 0	2	132	66.0	1	0
Sep 2 HAWAI'I	8	390	48.8	60	0	1	3	4	2	0-0	0 0	1	65	65.0	0	0
Oct 05 UTAH STATE	7	297	42.4	53	0	0	4	1	4	1-2	26 0	2	130	65.0	0	0
Oct 13 OREGON STATE	6	284	47.3	58	0	0	3	3	4	0-0	0 0	7	449	64.1	4	1
Oct 20 at Notre Dame	4	175	43.8	52	0	1	1	2	1	1-3	24 (	4	254	63.5	2	0
Oct 27 at Georgia Tech	6	195	32.5	52	1	0	1	1	1	1-2	20 (	4	234	58.5	0	0
Nov 1 IDAHO	5	209	41.8	51	0	0	1	1	0	2-3	39 (	3	157	52.3	0	0
Nov 1 at San Jose State	7	284	40.6	59	0	1	1	1	2	0-0	0 0	4	209	52.2	1	1
Nov 2 at NMSU	9	420	46.7	62	0	1	1	3	0	0-0	0 0	3	179	59.7	0	0
Opponents	80	3399	42.5	74	2	7	18	25	22	8-15	48 1	40	2444	61.1	13	2
	52	2444	47.0	61	0	6	9	26	24	9-17	35 2	67	4166	62.2	25	3

## INDIVIDUAL GAME HIGHS

Rushes	28	WILLIAMS, Jamaa at Georgia Tech (Oct 27, 2012)
Yards Rushing	155	WILLIAMS, Jamaa vs Hawai'i (Sep 28, 2012)
TD Rushes	3	WILLIAMS, Jamaa at Georgia Tech (Oct 27, 2012)
Long Rush	68	HILL, Taysom vs Hawai'i (Sep 28, 2012)
Pass attempts	51	NELSON, Riley vs Oregon State (Oct 13, 2012)
	51	NELSON, Riley at San Jose State (Nov 17, 2012)
Pass completions	34	LARK, James at NMSU (Nov 24, 2012)
Yards Passing	384	LARK, James at NMSU (Nov 24, 2012)
TD Passes	6	LARK, James at NMSU (Nov 24, 2012)
Long Pass	64	LARK, James at NMSU (Nov 24, 2012)
Receptions	13	HOFFMAN, Cody at San Jose State (Nov 17, 2012)
Yards Receiving	182	HOFFMAN, Cody at NMSU (Nov 24, 2012)
TD Receptions	5	HOFFMAN, Cody at NMSU (Nov 24, 2012)
Long Reception	64	HOFFMAN, Cody at NMSU (Nov 24, 2012)
Field Goals	3	STEPHENSON, Ril vs Washington State (Aug 30, 2012)
Long Field Goal	35	SORENSEN, Justi vs Oregon State (Oct 13, 2012)
Punts	7	STEPHENSON, Ril at UTAH (09/15/12)
Punting Avg	54.0	STEPHENSON, Ril at Georgia Tech (Oct 27, 2012)
Long Punt	61	STEPHENSON, Ril vs Weber State (Sep 08, 2012)
	61	STEPHENSON, Ril vs Hawai'i (Sep 28, 2012)
	61	STEPHENSON, Ril at Georgia Tech (Oct 27, 2012)
Punts inside 20	4	STEPHENSON, Ril at UTAH (09/15/12)
	4	STEPHENSON, Ril at Boise State (Sep 20, 2012)
Long Punt Return	42	FALSLEV, JD at NMSU (Nov 24, 2012)
Long Kickoff Return	44	SAMPSON, Joe vs Weber State (Sep 08, 2012)
	44	FALSLEV, JD at Georgia Tech (Oct 27, 2012)
Tackles	12	OGLETREE, Brand at UTAH (09/15/12)
Sacks	3.0	VAN NOY, Kyle at NMSU (Nov 24, 2012)
Tackles For Loss	4.5	VAN NOY, Kyle at UTAH (09/15/12)
Interceptions	1	KAVEINGA, Uona vs Washington State (Aug 30, 2012)
	1	JOHNSON, Jordan vs Washington State (Aug 30, 2012)
	1	SORENSEN, Danie vs Hawai'i (Sep 28, 2012)
	1	HADLEY, Preston vs Utah State (Oct 05, 2012)
	1	VAN NOY, Kyle at Notre Dame (Oct 20, 2012)
	1	SORENSEN, Danie at Georgia Tech (Oct 27, 2012)
	1	BUCKNER, Robbie vs IDAHO (Nov 10, 2012)
	1	UNGA, Uani vs IDAHO (Nov 10, 2012)
	1	SORENSEN, Danie at San Jose State (Nov 17, 2012)

## **TEAM GAME HIGHS**

Rushes	54	vs Hawai'i (Sep 28, 2012)
Yards Rushing	396	vs Hawai'i (Sep 28, 2012)
Yards Per Rush	7.3	vs Hawai'i (Sep 28, 2012)
TD Rushes	5	vs Hawai'i (Sep 28, 2012)
Pass attempts	51	vs Oregon State (Oct 13, 2012)
	51	at San Jose State (Nov 17, 2012)
Pass completions	34	at NMSU (Nov 24, 2012)
Yards Passing	384	at NMSU (Nov 24, 2012)
Yards Per Pass	8.2	vs Washington State (Aug 30, 2012)
TD Passes	6	at NMSU (Nov 24, 2012)
Total Plays	87	vs IDAHO (Nov 10, 2012)
Total Offense	540	vs Hawai'i (Sep 28, 2012)
Yards Per Play	6.9	vs Hawai'i (Sep 28, 2012)
Points	52	vs IDAHO (Nov 10, 2012)
Sacks By	6	vs Weber State (Sep 08, 2012)
First Downs	30	vs Hawai'i (Sep 28, 2012)
Penalties	12	at UTAH (09/15/12)
Penalty Yards	112	vs Washington State (Aug 30, 2012)
Turnovers	5	at Boise State (Sep 20, 2012)
Interceptions By	2	vs Washington State (Aug 30, 2012)
	2	vs IDAHO (Nov 10, 2012)
Punts	7	at UTAH (09/15/12)
Punting Avg	54.0	at Georgia Tech (Oct 27, 2012)
Long Punt	61	vs Weber State (Sep 08, 2012)
	61	vs Hawai'i (Sep 28, 2012)
	61	at Georgia Tech (Oct 27, 2012)
Punts inside 20	4	at UTAH (09/15/12)
	4	at Boise State (Sep 20, 2012)
Long Punt Return	42	at NMSU (Nov 24, 2012)

## **OPPONENT INDIVIDUAL GAME HIGHS**

Rushes	31	HARPER, D.J., at Boise State (Sep 20, 2012)
Yards Rushing	143	RIDDICK, at Notre Dame (Oct 20, 2012)
TD Rushes	1	Josh Booker, vs Weber State (Sep 08, 2012)
1 B Tracinos	1	Kris Parham, vs Weber State (Sep 08, 2012)
	1	Wheaton, Markus, vs Oregon State (Oct 13, 2012)
	1	Woods, Storm, vs Oregon State (Oct 13, 2012)
	i	ATKINSON, G., at Notre Dame (Oct 20, 2012)
Long Rush	55	RIDDICK, at Notre Dame (Oct 20, 2012)
Pass attempts	45	Tuel, Jeff, vs Washington State (Aug 30, 2012)
Pass completions	30	Tuel, Jeff, vs Washington State (Aug 30, 2012)
Yards Passing	332	Vaz, Cody, vs Oregon State (Oct 13, 2012)
TD Passes	3	Vaz, Cody, vs Oregon State (Oct 13, 2012)
	3	Fales, David, at San Jose State (Nov 17, 2012)
Long Pass	67	Manley, Andrew, at NMSU (Nov 24, 2012)
Receptions	8	Cooks, Brandin, vs Oregon State (Oct 13, 2012)
	8	Carr, Jabari, at San Jose State (Nov 17, 2012)
	8	Grigsby, Noel, at San Jose State (Nov 17, 2012)
Yards Receiving	173	Cooks, Brandin, vs Oregon State (Oct 13, 2012)
TD Receptions	2	Wheaton, Markus, vs Oregon State (Oct 13, 2012)
. 2	2	Grigsby, Noel, at San Jose State (Nov 17, 2012)
Long Reception	67	Bateman, K., at NMSU (Nov 24, 2012)
Field Goals	2	Furney, Andrew, vs Washington State (Aug 30, 2012)
	2	Trey Farquhar, vs IDAHO (Nov 10, 2012)
Long Field Goal	48	Petersen, Colem, at UTAH (09/15/12)
Punts	10	Tony Epperson, vs Weber State (Sep 08, 2012)
Punting Avg	50.7	Tony Epperson, vs Weber State (Sep 08, 2012)
Long Punt	74	Tony Epperson, vs Weber State (Sep 08, 2012)
Punts inside 20	4	Bennett, Tyler, vs Utah State (Oct 05, 2012)
	4	Kostol, Keith, vs Oregon State (Oct 13, 2012)
Long Punt Return	57	Henderson, Char, at UTAH (09/15/12)
Long Kickoff Return	97	Golden, J., at Georgia Tech (Oct 27, 2012)
Tackles	19	Smith, Keith, at San Jose State (Nov 17, 2012)
Sacks	2.0	Long, Travis, vs Washington State (Aug 30, 2012)
	2.0	Crichton, Scott, vs Oregon State (Oct 13, 2012)
	2.0	Tuitupou, David, at San Jose State (Nov 17, 2012)
Tackles For Loss	2.5	Long, Travis, vs Washington State (Aug 30, 2012)
Interceptions	1	Tony Epperson, vs Weber State (Sep 08, 2012)
	1	Lacy, Ryan, at UTAH (09/15/12)
	1	TAYLOR, Jamar, at Boise State (Sep 20, 2012)
	1	IOANE, Jeremy, at Boise State (Sep 20, 2012)
	1	ATKINSON, Mike, at Boise State (Sep 20, 2012)
	1	PHILLIPS, N., vs Hawai'i (Sep 28, 2012)
	1	Fackrell, Kyler, vs Utah State (Oct 05, 2012)
	1	Robinson, R., vs Oregon State (Oct 13, 2012)
	1	Poyer, Jordan, vs Oregon State (Oct 13, 2012)
	1	Reynolds, R., vs Oregon State (Oct 13, 2012)
	1	TE'O, at Notre Dame (Oct 20, 2012)
	1	SPOND, at Notre Dame (Oct 20, 2012)
	1	Johnson, I., at Georgia Tech (Oct 27, 2012)
	1	Pruitt, Jimmy, at San Jose State (Nov 17, 2012)

## **OPPONENT TEAM GAME HIGHS**

Rushes	43	vs Weber State (Sep 08, 2012)
	43	at Notre Dame (Oct 20, 2012)
Yards Rushing	270	at Notre Dame (Oct 20, 2012)
Yards Per Rush	6.3	at Notre Dame (Oct 20, 2012)
TD Rushes	2	vs Weber State (Sep 08, 2012)
	2	vs Oregon State (Oct 13, 2012)
Pass attempts	45	vs Washington State (Aug 30, 2012)
Pass completions	30	vs Washington State (Aug 30, 2012)
Yards Passing	332	vs Oregon State (Oct 13, 2012)
Yards Per Pass	10.4	vs Oregon State (Oct 13, 2012)
TD Passes	3	vs Oregon State (Oct 13, 2012)
	3	at San Jose State (Nov 17, 2012)
Total Plays	71	vs Weber State (Sep 08, 2012)
Total Offense	450	vs Oregon State (Oct 13, 2012)
Yards Per Play	7.5	vs Oregon State (Oct 13, 2012)
Points	42	vs Oregon State (Oct 13, 2012)
Sacks By	4	at UTAH (09/15/12)
	4	vs Hawai'i (Sep 28, 2012)
	4	vs Oregon State (Oct 13, 2012)
	4	at Notre Dame (Oct 20, 2012)
	4	at San Jose State (Nov 17, 2012)
First Downs	23	vs Oregon State (Oct 13, 2012)
Penalties	10	at UTAH (09/15/12)
Penalty Yards	112	at UTAH (09/15/12)
Turnovers	5	vs IDAHO (Nov 10, 2012)
Interceptions By	3	at Boise State (Sep 20, 2012)
	3	vs Oregon State (Oct 13, 2012)
Punts	10	vs Weber State (Sep 08, 2012)
Punting Avg	50.7	vs Weber State (Sep 08, 2012)
Long Punt	74	vs Weber State (Sep 08, 2012)
Punts inside 20	4	vs Utah State (Oct 05, 2012)
	4	vs Oregon State (Oct 13, 2012)
Long Punt Return	57	at UTAH (09/15/12)

## The Automated ScoreBook BYU Cougars Red-Zone Results (as of Dec 13, 2012) All games

# BYU Cougars Inside Opponent Red-Zone

			Times	Times	Total		Rush	Pass	FGs		Failed t	o sco	re insi	de RZ	
Date	Opponent	Score	In RZ	Score	Pts	TDs	TDs	TDs	Made	FGA	Dow	Int	Fum	Half	Gam
Aug 30, 201	WASHINGTONSTAT	30-6	6	5	23	2	0	2	3	1	0	0	0	0	0
Sep 08, 201	WEBER STATE	45-13	6	6	38	5	4	1	1	0	0	0	0	0	0
09/15/12	at UTAH	L 21-24	4	3	21	3	1	2	0	1	0	0	0	0	0
Sep 20, 201	at Boise State	L 6-7	2	1	6	1	1	0	0	0	0	1	0	0	0
Sep 28, 201	HAWAI'I	47-0	5	5	34	5	4	1	0	0	0	0	0	0	0
Oct 05, 201	UTAHSTATE	6-3	3	1	6	1	0	1	0	1	1	0	0	0	0
Oct 13, 201	OREGON STATE	L 24-42	4	4	24	3	2	1	1	0	0	0	0	0	0
Oct 20, 201	at Notre Dame	L 14-17	3	2	14	2	0	2	0	0	0	1	0	0	0
Oct 27, 201	at Georgia Tech	41-17	7	6	34	4	4	0	2	1	0	0	0	0	0
Nov 10, 201	IDAHO	52-13	10	7	45	6	2	4	1	1	0	0	1	1	0
Nov 17, 201	at San Jose State	L 14-20	3	2	14	2	1	1	0	0	1	0	0	0	0
Nov 24, 201	at NMSU	50-14	7	6	36	5	1	4	1	1	0	0	0	0	0
	Totals		60	48	295	39	20	19	9	6	2	2	1	1	0
	48 of 60 (80.0%)	· ·													

#### Opponents Inside BYU Cougars Red-Zone

			Times	Times	Total		Rush	Pass	FGs		Failed t	to sco	re insi	de RZ	
Date	Opponent	Score	In RZ	Score	Pts	TDs	TDs	TDs	Made	FGA	Dow	Int	Fum	Half	Gam
Aug 30, 201	WASHINGTONSTAT	30-6	1	0	0	0	0	0	0	0	0	1	0	0	0
Sep 08, 201	WEBER STATE	45-13	2	2	13	2	2	0	0	0	0	0	0	0	0
09/15/12	at UTAH	L 21-24	2	1	7	1	0	1	0	1	0	0	0	0	0
Sep 20, 201	at Boise State	L 6-7	3	0	0	0	0	0	0	1	2	0	0	0	0
Sep 28, 201	HAWAI'I	47-0	0	0	0	0	0	0	0	0	0	0	0	0	0
Oct 05, 201	UTAHSTATE	6-3	2	1	3	0	0	0	1	1	0	0	0	0	0
Oct 13, 201	OREGON STATE	L 24-42	5	4	28	4	2	2	0	0	0	0	0	1	0
Oct 20, 201	at Notre Dame	L 14-17	5	3	17	2	1	1	1	2	0	0	0	0	0
Oct 27, 201	at Georgia Tech	41-17	2	1	3	0	0	0	1	1	0	0	0	0	0
Nov 10, 201	IDAHO	52-13	1	1	3	0	0	0	1	0	0	0	0	0	0
Nov 17, 201	at San Jose State	L 14-20	2	2	14	2	0	2	0	0	0	0	0	0	0
Nov 24, 201	at NMSU	50-14	1	1	7	1	0	1	0	0	0	0	0	0	0
	Totals		26	16	95	12	5	7	4	6	2	1	0	1	0
	16 of 26 (61.5%)														

## The Automated ScoreBook BYU Cougars By-Quarter Statistics (as of Dec 13, 2012) All games

#### **3rd-Down Conversions**

Date	Opponent	Score	Over	all	1st (	Qtr	2nd	Qtr	3rd (	Qtr	4th (	Qtr	Overtin	me
Aug 30, 201	WASHINGTONSTAT	30-6	10-17	58.8	4-5	80.0	3-5	60.0	2-4	50.0	1-3	33.3		
Sep 08, 201	WEBER STATE	45-13	7-15	46.7	3-7	42.9	1-2	50.0	2-4	50.0	1-2	50.0		
09/15/12	at UTAH	L 21-24	6-17	35.3	0-2	0.0	1-5	20.0	3-6	50.0	2-4	50.0		
Sep 20, 201	at Boise State	L 6-7	2-12	16.7	0-4	0.0	1-2	50.0	0-2	0.0	1-4	25.0		
Sep 28, 201	HAWAI'I	47-0	7-14	50.0	3-4	75.0	1-3	33.3	1-4	25.0	2-3	66.7		
Oct 05, 201	UTAHSTATE	6-3	9-20	45.0	1-4	25.0	2-5	40.0	2-5	40.0	4-6	66.7		
Oct 13, 201	OREGON STATE	L 24-42	8-18	44.4	3-5	60.0	2-5	40.0	2-4	50.0	1-4	25.0		
Oct 20, 201	at Notre Dame	L 14-17	6-13	46.2	1-3	33.3	1-2	50.0	2-5	40.0	2-3	66.7		
Oct 27, 201	at Georgia Tech	41-17	9-16	56.2	3-6	50.0	1-3	33.3	2-3	66.7	3-4	75.0		
Nov 10, 201	IDAHO	52-13	8-17	47.1	1-3	33.3	3-6	50.0	1-4	25.0	3-4	75.0		
Nov 17, 201	at San Jose State	L 14-20	6-18	33.3	1-2	50.0	0-4	0.0	2-5	40.0	3-7	42.9		
Nov 24, 201	at NMSU	50-14	9-16	56.2	1-3	33.3	3-5	60.0	4-6	66.7	1-2	50.0		
	BYU Cougars		87-19	45.1	21-48	43.8	19-47	40.4	23-52	44.2	24-46	52.2	0-0	0.0
	Opponents		46-16	27.7	11-39	28.2	15-49	30.6	10-39	25.6	10-39	25.6	0-0	0.0

#### 4th-Down Conversions

Date	Opponent	Score	Ove	rall	1st	Qtr	2nd	Qtr	3rd	Qtr	4th	Qtr	Overtin	me
Aug 30, 201	WASHINGTONSTAT	30-6	1-1	100.0	0-0	0.0	1-1	100.0	0-0	0.0	0-0	0.0		
Sep 08, 201	WEBER STATE	45-13	0-1	0.0	0-0	0.0	0-1	0.0	0-0	0.0	0-0	0.0		
09/15/12	at UTAH	L 21-24	2-2	100.0	0-0	0.0	1-1	100.0	0-0	0.0	1-1	100.0		
Sep 20, 201	at Boise State	L 6-7	2-2	100.0	1-1	100.0	0-0	0.0	0-0	0.0	1-1	100.0		
Sep 28, 201	HAWAI'I	47-0	1-2	50.0	0-0	0.0	0-0	0.0	1-1	100.0	0-1	0.0		
Oct 05, 201	UTAHSTATE	6-3	1-3	33.3	1-2	50.0	0-0	0.0	0-1	0.0	0-0	0.0		
Oct 13, 201	OREGONSTATE	L 24-42	3-3	100.0	0-0	0.0	3-3	100.0	0-0	0.0	0-0	0.0		
Oct 20, 201	at Notre Dame	L 14-17	0-0	0.0	0-0	0.0	0-0	0.0	0-0	0.0	0-0	0.0		
Oct 27, 201	at Georgia Tech	41-17	1-1	100.0	1-1	100.0	0-0	0.0	0-0	0.0	0-0	0.0		
Nov 10, 201	IDAHO	52-13	3-5	60.0	1-1	100.0	2-2	100.0	0-2	0.0	0-0	0.0		
Nov 17, 201	at San Jose State	L 14-20	3-5	60.0	0-0	0.0	0-1	0.0	0-0	0.0	3-4	75.0		
Nov 24, 201	at NMSU	50-14	3-3	100.0	0-0	0.0	2-2	100.0	0-0	0.0	1-1	100.0		
	BYU Cougars		20-28	71.4	4-5		9-11	81.8	1-4	25.0	6-8	75.0	0-0	0.0
	Opponents		6-16	37.5	3-4	75.0	1-4	25.0	1-4	25.0	1-4	25.0	0-0	0.0

#### Time of Possession

Date	Opponent	Score	Overall	1st Qtr	2nd Qtr	3rd Qtr	4th Qtr	Overtime
Aug 30, 201 \	WASHINGTONSTAT	30-6	33:51	8:58	8:59	9:13	6:41	
Sep 08, 201 \	WEBER STATE	45-13	28:10	7:38	6:30	8:34	5:28	
09/15/12	at UTAH	L 21-24	27:54	3:36	7:36	9:18	7:24	
Sep 20, 201 a	at Boise State	L 6-7	28:00	6:36	6:32	8:06	6:46	
Sep 28, 201 I	HAWAI'I	47-0	35:49	9:48	7:11	8:49	10:01	
Oct 05, 201	UTAHSTATE	6-3	34:49	7:38	9:10	8:35	9:26	
Oct 13, 201	OREGON STATE	L 24-42	31:14	9:25	8:40	7:24	5:45	
Oct 20, 201	at Notre Dame	L 14-17	29:19	6:44	7:21	8:12	7:02	
Oct 27, 201	at Georgia Tech	41-17	38:59	11:20	8:03	7:49	11:47	
Nov 10, 201 I	IDAHO	52-13	35:42	7:29	10:07	8:58	9:08	
Nov 17, 201 a	at San Jose State	L 14-20	28:03	5:22	5:28	7:24	9:49	
Nov 24, 201 a	at NMSU	50-14	34:32	7:09	9:32	9:18	8:33	
	BYU Cougars	Total	386:22	91:43	95:09	101:40	97:50	0:00
		Avg.	32:11	7:38	7:55	8:28	8:09	0:00
(	Opponents	Total	333:38	88:17	84:51	78:20	82:10	0:00
		Avg.	27:48	7:21	7:04	6:31	6:50	0:00

##	PLAYER	GP-GS	WSU	WSU1	UTAH	BSU	UH	USU	osu	ND	GT	IDAHO	SJSU	NMSU
42	ALISA, Michael	5/5	START	START	START	START	START							
70	ALLETTO, Terran	4/-		XXX			XXX				XXX	XXX		
5G	ANAE, Famika	4/1	XXX		XXX	XXX	START							
47	ANSAH, Ezekiel	12/8	XXX	XXX	XXX	XXX	START	START	START	START	START	START	START	START
1	APO, Ross	11/11	START		START	START	START	START	START	START	START	START	START	START
45	BECK, Tyler	4/-	XXX	XXX	XXX		XXX							
20	BILLS, Craig	12/4	XXX	XXX	XXX	XXX	XXX	XXX	XXX	XXX	START	START	START	START
58	BLACKMORE, Just	1/-										XXX		
75	BROWN, Braden	12/12	START	START	START	START	START	START	START	START	START	START	START	START
26	BUCKNER, Robbie	5/1	XXX	XXX			XXX	XXX				START		
92	CRICHTON, Tui	7/-					XXX		XXX	XXX	XXX	XXX	XXX	XXX
85	CUTLER, Dallin	2/-					XXX	XXX						
94	DOMAN, Michael	1/-		XXX										
2B	EVERETT, DeQuan	4/-					XXX					XXX	XXX	XXX
12	FALSLEV, JD	12/1	XXX	XXX	XXX	START	XXX	XXX	XXX	XXX	XXX	XXX	XXX	XXX
27	FOOTE, David	12/-	XXX	XXX	XXX	XXX	XXX	XXX	XXX	XXX	XXX	XXX	XXX	XXX
82	FRIEL, Kaneakua	12/12	START	START	START	START	START	START	START	START	START	START	START	START
36	FUA, Alani	12/-	XXX	XXX	XXX	XXX	XXX	XXX	XXX	XXX	XXX	XXX	XXX	XXX
98	FUGA, Romney	12/12	START		START		START	START			START	START		
1H	HADLEY, Matt	7/-	0171111			0171111	XXX	XXX	XXX	XXX	0171111	XXX	XXX	XXX
7	HADLEY, Preston	12/12	START	START	START	START	START		START		START		START	
OC.	HADLEY, Spencer	12/12										START		
32	HAGUE, Mike	4/-	XXX	XXX	XXX	XXX	OTAITI	OTAILI	OTAITI	OTAITI	OTAILI	OTAILI	OTAITI	OTAITI
24	HANNEMANN, Mica	7/-	////	XXX	////	XXX	XXX	XXX	•••	•••	XXX	XXX	XXX	
76	HANSEN, Braden	10/10	START		START			START	START	START				START
25	HENDERSON, Kurt	1/-	OTAITI	OTAILI	OTAITI	OTAITI	OTAITI	OTAITI	OTAITI	OTAITI	•••	XXX	OTAITI	OTAITI
0E	HILL, Taysom	6/1	XXX	XXX	XXX	XXX	XXX	START	•••					•••
28	HINE, Adam	3/-							•••			XXX	XXX	XXX
2	HOFFMAN, Cody	12/12	START	START	START	START	START	START	START	 START	START	START		START
16	HOGAN, Adam	3/-	_				XXX		XXX			XXX	_	STAIT
88	HOLT, Austin	4/-	XXX	XXX	XXX	XXX							•••	•••
96	HORNUNG, Reed	12/-	XXX	XXX	XXX	XXX	XXX	XXX	XXX	XXX	XXX	XXX	XXX	XXX
1B	HOUK, Terenn	5/-	XXX	XXX						<b>^</b> ^^		XXX	XXX	XXX
6	JOHNSON, Jordan	11/11	START		START	START	START	START	START	START	START		START	
34	JORGENSEN, Aust	4/-	XXX	XXX	XXX	XXX	_	STANT	STANT	STANT	STANT		STANT	START
73	KAFU, Solomone	9/7		XXX			XXX	START	START	START	START	START	START	START
90	KAUFUSI, Bronso	12/-	XXX	XXX	XXX	XXX	XXX	XXX	XXX	XXX	XXX	XXX	XXX	XXX
2H		2/-					XXX					XXX		
	KAVEINCA Hans		CTADT	 CTADT	START	CTADT		 START	CTADT	CTADT	 CTADT	START	 CTADT	CTADT
4	KAVEINGA, Uona	12/12	START											
15	KURESA, Alex	10/1	XXX	START	XXX		XXX	XXX	XXX	XXX	XXX		XXX	XXX
0H	LARK, James	7/1	XXX	XXX		XXX	XXX		 VVV		XXX	XXX		START
33	LASIKE, Paul	11/-		XXX	XXX	XXX	XXX	XXX	XXX	XXX	XXX	XXX	XXX	XXX
51	LESATELE, Lene	3/-					XXX					XXX		XXX
56	LEUTA-DOUYERE,	9/-		XXX	XXX	XXX	XXX	XXX	XXX			XXX	XXX	XXX
84	MAHINA, Devin	8/-		XXX			XXX	XXX	XXX	XXX	XXX		XXX	XXX
55	MANUMALEUNA, Ea	4/4	START	START	START	START								
80	MATHEWS, Marcus	3/-	XXX	XXX	•••		XXX						•••	

10 MATHEWS, Mi 72 MATHEWS, Ry 35 MENDENHALL 95 MUEHLMANN 11 MUNNS, Jasor 13 NELSON, Riley 44 OGLETREE, B	GP-GS	WSU	WSU1	UTAH	BSU	UH	USU	osu	ND	GT	IDAHO	SJSU	NMSU
35 MENDENHALI 95 MUEHLMANN 11 MUNNS, Jasor 13 NELSON, Riley	tch 6/-		XXX			XXX		XXX	XXX	XXX	XXX		
95 MUEHLMANN 11 MUNNS, Jasor 13 NELSON, Riley	ker 12/12	START											
<ul><li>11 MUNNS, Jasor</li><li>13 NELSON, Riley</li></ul>	., Zed 12/4	XXX	XXX	XXX	XXX	START	START	XXX	START	XXX	START	XXX	XXX
13 NELSON, Riley	Mike 2/-	XXX	XXX										
, ,	2/-					XXX							XXX
44 OGLETREE, B	9/9	START	START	START	START			START	START	START	START	START	
	rand 12/12	START											
50 PECK, Reming	ton 8/-	XXX	XXX		XXX	XXX	XXX			XXX	XXX		XXX
22 PIKULA, Mano	a 11/-	XXX	XXX		XXX								
29 POVEY, Skye	3/-	XXX		XXX	XXX								
5 PRITCHARD, I	ona 12/4	START	START	START	XXX	START							
31 RAYMOND, Co	dy 3/-									XXX	XXX		XXX
83 REDEN, Stehly	7/-	XXX	XXX			XXX	XXX				XXX	XXX	XXX
78 REYNOLDS, H	oust 3/1	XXX	XXX	START									
17 RIDLEY, Skyle	12/-	XXX											
0B SAMPSON, Jo	9/8	START	XXX										
48 SAMPSON, Na	te 1/-								XXX				
9 SORENSEN, D	anie 12/12	START											
37 SORENSEN, J	usti 12/-	XXX											
99 STEPHENSON	I, Ril 12/-	XXX											
1A STOUT, Zac	1/-					XXX							
74 STRINGHAM, I	Broc 7/3	START	START	XXX	START	XXX	XXX						XXX
19 THOMPSON, E	Brett 10/-	XXX											
52 TIALAVEA, Rus	sse 12/12	START											
54 TUSHAUS, Bla	ir 9/6	START	START	START	START	XXX			XXX	START	START		XXX
41 UNGA, Uani	12/-	XXX											
79 VAITAI, Manaa	ki 9/8		XXX			START							
3 VAN NOY, Kyle	12/12	START											
93 VEA, Simote	8/-	XXX	XXX			XXX	XXX	XXX		XXX	XXX		XXX
21 WILLIAMS, Jai	maa 12/7	XXX	XXX	XXX	XXX	XXX	START						
18 WILSON, Rich	ard 11/3	XXX	XXX	XXX	XXX	XXX		START	XXX	START	XXX	START	XXX
77 YECK, Michael	12/-	XXX											

# The Automated ScoreBook BYU Cougars Total Tackles Game-by-Game (as of Dec 13, 2012) All games

Total Tackles	UA-A	Total	WSU	WSU1	UTAH	BSU	UH	USU	OSU	ND	GT	IDAHO	SJSU	NMSU
OGLETREE, Brand	43-49	92	4-4	2-5	7-5	4-4	4-3	6-1	3-5	3-4	5-3	1-5	3-1	1-9
SORENSEN, Danie	39-26	65	3-1	3-2	5-2	5-3	2-1	1-2	3-0	4-6	5-3	1-2	6-2	1-2
HADLEY, Preston	30-28	58	2-2	3-6	2-2	2-2	3-3	6-0	3-2	3-3	1-1	3-2	1-5	1-0
ANSAH, Ezekiel	30-27	57	3-0	0-2	0-4	6-2	3-2	4-1	1-2	2-4	5-3	3-0	3-3	0-4
HADLEY, Spencer	27-25	52	4-0	3-1	4-6	4-2	0-2	4-2	0-2	2-2	1-1	2-1	3-2	0-4
VAN NOY, Kyle	32-13	45	4-0	2-1	5-3	1-1	2-1	4-0	1-1	1-3	1-1	1-0	6-1	4-1
JOHNSON, Jordan	32-12	44	4-0	3-0	2-3	5-0	3-2	-	3-1	3-2	0-1	DNP	4-2	5-1
KAVEINGA, Uona	20-22	42	3-2	2-1	3-1	3-3	0-3	1-2	0-3	1-3	4-0	2-1	1-1	0-2
BILLS, Craig	28-13	41	-	2-3	1-0	4-0	2-1	5-0	2-0	1-0	1-0	4-2	5-5	1-2
FUGA, Romney	16-24	40	0-1	3-0	3-4	3-3	1-0	1-0	2-4	0-3	1-4	2-0	0-1	0-4
SAMPSON, Joe	21-12	33	4-0	4-2	2-4	5-1	-	1-0	2-3	3-2	-	DNP	DNP	DNP
UNGA, Uani	16-11	27	1-1	3-3	1-0	2-0	-	1-0	2-2	0-1	1-1	4-1	-	1-2
TIALAVEA, Russe	5-18	23	-	0-3	0-1	1-0	0-1	1-0	0-3	0-2	-	2-1	1-4	0-3
KAUFUSI, Bronso	10-11	21	-	1-2	0-1	0-1	-	1-0	1-0	1-0	2-2	1-0	1-2	2-3
FUA, Alani	8-5	13	0-1	-	-	-	2-1	1-0	1-1	-	2-0	1-0	1-1	0-1
MANUMALEUNA, Ea	5-6	11	0-2	3-1	2-3	-	DNP	DNP	DNP	DNP	DNP	DNP	DNP	DNP
PIKULA, Manoa	6-3	9	-	2-0	DNP	-	1-1	1-0	-		0-1	1-1	-	1-0
PECK, Remington	5-2	7	1-1	2-0	DNP	_	-	-	DNP	DNP	1-0	1-1	DNP	-
HADLEY, Matt	5-2	7	DNP	DNP	DNP	DNP	3-1	-	1-0	0-1	DNP	1-0		-
FOOTE, David	3-4	7	2-0	0-1	-	-	-	_	0-1	1-1	-	0-1	-	-
HAGUE, Mike	3-3	6	2-1	1-2	-	_	DNP	DNP	DNP	DNP	DNP	DNP	DNP	DNP
VEA, Simote	4-0	4		-	DNP	DNP	2-0	-	-	DNP	1-0	1-0	DNP	-
LASIKE, Paul	3-1	4	DNP	1-0	-	-	1-0	-	-	0-1	1-0	-		-
HORNUNG, Reed	1-2	3	-	1-0	0-1	-	-	-	-	0-1	-	-	-	-
HOFFMAN, Cody	2-1	3	0-1	-	-	1-0	-	1-0	-	-	-	-	-	-
RIDLEY, Skyler	2-1	3	-	_	-	-	-	-	-	1-0	-	-	-	1-1
KURESA, Alex	2-1	3	-	-	-	DNP	-	1-0	-	-	0-1	DNP	-	1-0
WILLIAMS, Jamaa	2-0	2	-	-	-	-	-	-	1-0	-	-	1-0	-	-
POVEY, Skye	1-1	2	1-1	DNP	-	-	DNP	DNP	DNP	DNP	DNP	DNP	DNP	DNP
PRITCHARD, Iona	1-1	2	-		-	-	0-1		-	-	-	1-0	-	-
JORGENSEN, Aust	1-1	2	-	1-1	-	-	DNP	DNP	DNP	DNP	DNP	DNP	DNP	DNP
NELSON, Riley	0-1	1	-	-	0-1	_	DNP	DNP	-	-	-		-	DNP
HANSEN, Braden	1-0	1	-	-	-	-	1-0	-	-	-	DNP	DNP	-	-
BROWN, Braden	1-0	1	-	-	-	-	-	-	1-0	-	-	-	-	-
MATHEWS, Ryker	1-0	1	-	-	-	-	-	-	1-0	-	-	-	-	-
FALSLEV, JD	0-1	1	-	-	0-1	-	-	-	-	-	-	-	-	-
BECK, Tyler	1-0	1	-	1-0	-	DNP	-	DNP	DNP	DNP	DNP	DNP	DNP	DNP
MUEHLMANN, Mike	0-1	1	-	0-1	DNP	DNP	DNP	DNP	DNP	DNP	DNP	DNP	DNP	DNP
HANNEMANN, Mica	1-0	1	DNP	1-0	DNP	-	-	-	DNP	DNP	-	-	-	DNP
LEUTA-DOUYERE,	0-1	1	DNP	-	-	-	-	-	-	DNP	DNP	-	-	0-1
THOMPSON, Brett	0-1	1	-	-	-	-	-	-	-	-	-	0-1	DNP	DNP
KAFU. Solomone	1-0	1	DNP	-	DNP	DNP	-	-	-	-	-	-	1-0	-
BUCKNER, Robbie	0-1	1	-	-	DNP	DNP	-	-	DNP	DNP	DNP	0-1	DNP	DNP
STOUT, Zac	1-0	1	DNP	DNP	DNP	DNP	1-0	DNP	DNP	DNP	DNP	DNP	DNP	DNP
CRICHTON, Tui	0-1	1	DNP	DNP	DNP	DNP	0-1	DNP	-	-	-	-	-	-
SAMPSON, Nate	0-1	1	DNP	DNP	DNP	DNP	DNP	DNP	DNP	0-1	DNP	DNP	DNP	DNP
MENDENHALL, Zed	0-1	1	-	0-1	-		-	-	-	-	-	-	-	-

Total TacklesUA-ATotalWSUWSU1UTAHBSUUHUSUOSUNDGTIDAHOSJSUNMSUSTEPHENSON, Ril1-011-0---<

# The Automated ScoreBook BYU Cougars Passing Game-by-Game (as of Dec 13, 2012) All games

#13 NELSON, Riley	Comp	Att	Int	Pct	Yards	TD	Long	Sacked	Effic
Washington State	25	36	0	69.4	285	2	28	2-16	154.28
Weber State	18	29	1	62.1	244	1	37	0-0	137.23
UTAH	17	35	1	48.6	206	2	47	4-14	111.15
Boise State	4	9	3	44.4	19	0	10	2-13	-4.49
Oregon State	28	51	3	54.9	305	1	31	4-27	99.84
Notre Dame	23	36	2	63.9	177	2	20	4-36	112.41
Georgia Tech	19	28	1	67.9	204	1	43	1-5	133.70
IDAHO	19	31	0	61.3	236	3	53	0-0	157.17
San Jose State	28	51	1	54.9	335	1	26	4-26	112.63
TOTALS	181	306	12	59.2	2011	13	53	21-137	120.53
#0H LARK, James	Comp	Att	Int	Pct	Yards	TD	Long	Sacked	Effic
Weber State	7	10	0	70.0	45	1	13	0-0	140.80
Hawai'i	2	2	0	100.0	32	0	25	0-0	234.40
Georgia Tech	1	1	0	100.0	24	0	24	0-0	301.60
IDAHO	6	11	0	54.5	49	1	17	0-0	121.96
NMSU	34	50	0	68.0	384	6	64	1-8	172.11
TOTALS	50	74	0	67.6	534	8	64	1-8	163.86
#0E HILL, Taysom	Comp	Att	Int	Pct	Yards	TD	Long	Sacked	Effic
Washington State	1	1	0	100.0	18	1	18	0-0	581.20
Weber State	1	3	0	33.3	18	0	18	1-11	83.73
Boise State	4	10	0	40.0	42	0	21	1-5	75.28
Hawai'i	12	21	1	57.1	112	2	24	4-24	123.85
Utah State	24	36	1	66.7	235	1	28	0-0	125.11
TOTALS	42	71	2	59.2	425	4	28	6-40	122.39
#TM TEAM	Comp	Att	Int	Pct	Yards	TD	Long	Sacked	Effic
UTAH	0	2	0	0.0	0	0	0	0-0	0.00
Hawai'i	0	1	0	0.0	0	0	0	0-0	0.00
TOTALS	0	3	0	0.0	0	0	0	0-0	0.00

# The Automated ScoreBook BYU Cougars Rushing/Receiving Game-by-Game (as of Dec 13, 2012) All games

RUSHING	No-Yds/TD	WSU	WSU1	UTAH	BSU	UH	USU	OSU	ND	GT	IDAHO	SJSU	NMSU
WILLIAMS, Jamaa	151-744/11	6-15/0	3-32/0	8-30/1	1-6/0	15-155/	17-71/0	15-36/2	14-64/0	28-107/	10-104/	15-62/1	19-62/0
HILL, Taysom	55-336/4	2-6/0	6-27/2	1-8/0	12-72/1	15-143/	19-80/0	DNP	DNP	DNP	DNP	DNP	DNP
ALISA, Michael	58-222/1	13-54/0	11-53/1	15-56/0	17-47/0	2-12/0	DNP						
FOOTE, David	39-190/0	4-26/0	5-16/0	-	-	10-39/0	4-13/0	1-3/0	-	-	10-38/0	1-3/0	4-52/0
NELSON, Riley	85-183/1	12-18/0	3-19/0	14-34/0	7-13/0	DNP	DNP	13-29/0	87/0	7-17/1	7-49/0	14-11/0	DNP
LASIKE, Paul	33-129/2	DNP	1-6/0	-	1-0/0	10-40/2	2-1/0	-	-	4-18/0	12-44/0	-	3-20/0
FALSLEV, JD	17-104/0	2-7/0	1-53/0	3-6/0	1-1/0	-	116/0	1-7/0	-	3-32/0	2-3/0	3-11/0	-
PRITCHARD, Iona	12-40/0	11/0	3-7/0	-	-	1-5/0	-	1-5/0	3-9/0	2-12/0	1-3/0	-	-
LARK, James	10-20/1	-	1-6/1	DNP	-	1-2/0	DNP	DNP	DNP	-	3-11/0	DNP	5-1/0
KURESA, Alex	3-9/0	-	2-7/0	-	DNP	-	-	1-2/0	-	-	DNP	-	-
MENDENHALL, Zed	2-3/1	-	-	-	-	-	-	-	-	-	-	-	2-3/1
TEAM	1041/0	12/0	11/0	128/0	DNP	-	24/0	11/0	DNP	23/0	DNP	DNP	22/0
RECEIVING	No-Yds/TD	WSU	WSU1	UTAH	BSU	UH	USU	osu	ND	GT	IDAHO	SJSU	NMSU
HOFFMAN, Cody	90-1134/11	3-46/0	7-115/1	8-120/1	3-21/0	2-16/0	8-114/0	10-102/	8-86/1	7-69/0	9-108/3	13-155/	12-182/
FRIEL, Kaneakua	30-308/5	6-101/2	4-30/1	5-64/1	-	-	5-53/0	3-18/0	2-7/1	2-10/0	-	1-5/0	2-20/0
APO, Ross	29-302/1	4-31/0	DNP	-	1-3/0	3-27/1	2-10/0	3-23/0	3-25/0	3-55/0	4-70/0	3-27/0	3-31/0
WILLIAMS, Jamaa	25-288/1	-	1-3/0	-	-	2-30/0	3-21/0	4-76/0	7-42/0	3-54/1	1-4/0	3-50/0	1-8/0
FALSLEV, JD	33-251/2	5-55/0	1-6/0	1-3/0	2-18/0	3-25/0	4-17/1	-	1-5/0	3-12/0	11/0	3-43/0	9-68/1
RIDLEY, Skyler	20-206/1	6-54/1	1-9/0	-	-	-	-	1-10/0	-	1-24/0	4-53/0	2-10/0	5-46/0
FOOTE, David	10-105/1	-	2-16/0	-	-	-	1-13/0	3-29/0	-	-	1-8/0	2-33/1	1-6/0
WILSON, Richard	6-97/0	-	1-32/0	1-9/0	1-21/0	-	DNP	2-23/0	-	-	-	1-12/0	-
MAHINA, Devin	7-90/2	DNP	1-18/0	DNP	DNP	1-12/1	1-7/0	2-24/1	1-6/0	-	DNP	-	1-23/0
KURESA, Alex	4-51/0	-	4-51/0	-	DNP	-	-	-	-	-	DNP	-	-
MATHEWS, Mitch	2-27/0	DNP	-	DNP	DNP	-	DNP	-	-	1-4/0	1-23/0	DNP	DNP
LASIKE, Paul	1-25/0	DNP	-	-	-	1-25/0	-	-	-	-	-	-	-
ALISA, Michael	6-23/0	1-7/0	2-8/0	2-10/0	12/0	-	DNP						
HOLT, Austin	2-22/0	1-9/0	1-13/0	-	-	DNP							
MENDENHALL, Zed	3-15/0	-	-	-	-	2-9/0	-	-	1-6/0	-	-	-	-
HENDERSON, Kurt	1-8/0	DNP	1-8/0	DNP	DNP								
REDEN, Stehly	1-7/0	-	-	DNP	DNP	-	-	DNP	DNP	DNP	1-7/0	-	-
MATHEWS, Marcus	1-6/0	-	1-6/0	DNP	DNP	-	DNP						
RAYMOND, Cody	2-5/1	DNP	-	2-5/1	DNP	-							

# The Automated ScoreBook BYU Cougars Return Stats Game-by-Game (as of Dec 13, 2012) All games

PUNTRETURNS	No-Yds	WSU	WSU1	UTAH	BSU	UH	USU	osu	ND	GT	IDAHO	SJSU	NMSU
FALSLEV, JD	24-230	-	4-70	1-34	1-0	3-15	22	2-30	15	3-9	11	1-12	5-68
VAN NOY, Kyle	1-8	-	-	-	-	-	-	-	-	1-8	-	-	-
KURESA, Alex	1-5	-	-	-	DNP	-	-	-	-	-	DNP	-	1-5
RAYMOND, Cody	12	DNP	DNP	DNP	DNP	DNP	DNP	DNP	DNP	-	12	DNP	-
KICKRETURNS	No-Yds	WSU	WSU1	UTAH	BSU	UH	USU	OSU	ND	GT	IDAHO	SJSU	NMSU
FALSLEV, JD	10-265	-	-	-	-	-	-	-	-	3-129	2-39	2-46	3-51
SAMPSON, Joe	8-168	-	1-44	-	-	1-23	2-37	2-34	2-30	-	DNP	DNP	DNP
HOFFMAN, Cody	3-72	-	1-34	1-7	1-31	-	-	-	-	-	-	-	-
HAGUE, Mike	2-55	-	-	2-55	-	DNP	DNP	DNP	DNP	DNP	DNP	DNP	DNP
FOOTE, David	2-35	-	-	-	-	-	-	-	-	1-19	1-16	-	-
INT. RETURNS	No-Yds	WSU	WSU1	UTAH	BSU	UH	USU	osu	ND	GT	IDAHO	SJSU	NMSU
INT. RETURNS SORENSEN, Danie	<b>No-Yds</b> 3-27	WSU -	WSU1	UTAH -	BSU -	<b>UH</b> 1-0	USU -	OSU -	ND -	<b>GT</b> 1-26	IDAHO -	<b>SJSU</b> 1-1	NMSU -
		WSU - -	WSU1 - -	UTAH - -			-	OSU - -	ND - 1-9		IDAHO - -		NMSU - -
SORENSEN, Danie	3-27 1-9 1-0	- - -	WSU1 - - -	UTAH - - -	-	1-0	-	-	-	1-26	IDAHO - - -	1-1	-
SORENSEN, Danie VAN NOY, Kyle HADLEY, Preston KAVEINGA, Uona	3-27 1-9 1-0 1-0	-	-	UTAH - - - -	-	1-0	-	-	-	1-26	- - -	1-1	-
SORENSEN, Danie VAN NOY, Kyle HADLEY, Preston KAVEINGA, Uona UNGA, Uani	3-27 1-9 1-0 1-0 1-22	- - - 1-0	- - -	UTAH	-	1-0 - -	-	-	-	1-26 - -	- - - - 1-22	1-1 - -	- - -
SORENSEN, Danie VAN NOY, Kyle HADLEY, Preston KAVEINGA, Uona UNGA, Uani JOHNSON, Jordan	3-27 1-9 1-0 1-0 1-22 1-64	- - - 1-0	- - - -	- - - -	- - - -	1-0 - - -	- - 1-0 -	- - - -	- 1-9 - - -	1-26 - - - - -	- - - - 1-22 DNP	1-1 - - - -	-
SORENSEN, Danie VAN NOY, Kyle HADLEY, Preston KAVEINGA, Uona UNGA, Uani	3-27 1-9 1-0 1-0 1-22	- - - 1-0	- - - -	- - - -	- - -	1-0 - - -	- - 1-0 -	-	- 1-9 -	1-26 - - -	- - - - 1-22	1-1 - - -	- - -
SORENSEN, Danie VAN NOY, Kyle HADLEY, Preston KAVEINGA, Uona UNGA, Uani JOHNSON, Jordan	3-27 1-9 1-0 1-0 1-22 1-64	- - - 1-0	- - - -	- - - -	- - - -	1-0 - - - -	- 1-0 - -	- - - -	- 1-9 - - -	1-26 - - - - -	- - - - 1-22 DNP	1-1 - - - -	-
SORENSEN, Danie VAN NOY, Kyle HADLEY, Preston KAVEINGA, Uona UNGA, Uani JOHNSON, Jordan	3-27 1-9 1-0 1-0 1-22 1-64	- - - 1-0	- - - -	- - - -	- - - -	1-0 - - - -	- 1-0 - -	- - - -	- 1-9 - - -	1-26 - - - - -	- - - - 1-22 DNP	1-1 - - - -	-
SORENSEN, Danie VAN NOY, Kyle HADLEY, Preston KAVEINGA, Uona UNGA, Uani JOHNSON, Jordan BUCKNER, Robbie	3-27 1-9 1-0 1-0 1-22 1-64 1-0	- - - 1-0 - 1-64		- - - - - - DNP	- - - - - - DNP	1-0 - - - - -	- 1-0 - - -	- - - - - - DNP	1-9 - - - - DNP	1-26 - - - - - - DNP	- - - 1-22 DNP 1-0	1-1 - - - - - DNP	- - - - - - - DNP
SORENSEN, Danie VAN NOY, Kyle HADLEY, Preston KAVEINGA, Uona UNGA, Uani JOHNSON, Jordan BUCKNER, Robbie	3-27 1-9 1-0 1-0 1-22 1-64 1-0	- - - 1-0 - 1-64	- - - - - - - WSU1	- - - - - - DNP	- - - - - - DNP	1-0 - - - - -	- 1-0 - - -	- - - - - - DNP	1-9 - - - - DNP	1-26 - - - - - - DNP	- - - 1-22 DNP 1-0	1-1 - - - - - DNP	- - - - - - - DNP

# The Automated ScoreBook BYU Cougars Sacks Game-by-Game (as of Dec 13, 2012) All games

SACKS	UA-A	Total	WSU	WSU1	UTAH	BSU	UH	USU	osu	ND	GT	IDAHO	SJSU	NMSU
VAN NOY, Kyle	11-1	11.5	2.0-13	1.0-5	1.5-6	-	2.0-24	-	1.0-4	-	-	-	1.0-6	3.0-28
ANSAH, Ezekiel	4-1	4.5	-	-	-	1.0-5	-	2.0-4	-	-	1.0-6	-	-	0.5-5
HADLEY, Spencer	3-1	3.5	-	2.0-14	1.5-11	-	-	-	-	-	-	-	-	-
KAUFUSI, Bronso	3-1	3.5	-	1.0-6	-	-	-	-	-	1.0-8	-	-	-	1.5-11
MANUMALEUNA, Ea	1-2	2.0	-	1.5-10	0.5-4	-	DNP	DNP	DNP	DNP	DNP	DNP	DNP	DNP
FUGA, Romney	1-1	1.5	-	-	0.5-1	-	-	-	1.0-2	-	-	-	-	-
UNGA, Uani	1-0	1.0	-	-	-	-	-	1.0-9	-	-	-	-	-	-
TIALAVEA, Russe	1-0	1.0	-	-	-	-	-	-	-	-	-	-	1.0-4	-
HADLEY, Preston	1-0	1.0	-	-	-	-	1.0-9	-	-	-	-	-	-	-
PECK, Remington	1-0	1.0	1.0-9	-	DNP	-	-	-	DNP	DNP	-	-	DNP	-
KAVEINGA, Uona	0-1	0.5	-	0.5-5	-	-	-	-	-	-	-	-	-	-

# The Automated ScoreBook BYU Cougars Tackle For Loss Game-by-Game (as of Dec 13, 2012) All games

TACKLES FOR LOSS	UA-A	Total	WSU	WSU1	UTAH	BSU	UH	USU	OSU	ND	GT	IDAHO	SJSU	NMSU
VAN NOY, Kyle	18-1	18.5	2.0-13	1.0-5	4.5-20	-	2.0-24	1.0-2	1.0-4	-	1.0-1	-	3.0-13	3.0-28
ANSAH, Ezekiel	10-6	13.0	2.0-6	-	0.5-0	2.5-6	0.5-1	3.0-8	0.5-1	1.0-1	1.0-6	1.0-2	-	1.0-6
OGLETREE, Brand	9-5	11.5	1.0-1	-	0.5-0	2.5-4	2.0-5	-	-	2.0-2	1.0-3	-	1.0-7	1.5-2
HADLEY, Spencer	6-6	9.0	1.0-1	2.0-14	2.0-12	-	0.5-1	1.5-1	0.5-0	1.0-3	-	-	-	0.5-1
KAUFUSI, Bronso	3-3	4.5	-	1.0-6	-	-	-	-	-	1.0-8	-	-	0.5-1	2.0-13
MANUMALEUNA, Ea	3-2	4.0	-	2.5-11	1.5-6	-	DNP	DNP	DNP	DNP	DNP	DNP	DNP	DNP
KAVEINGA, Uona	3-2	4.0	-	0.5-5	-	1.0-2	-	0.5-4	-	-	2.0-5	-	-	-
HADLEY, Preston	3-0	3.0	-	-	-	-	1.0-9	1.0-2	-	1.0-4	-	-	-	-
UNGA, Uani	2-1	2.5	-	-	-	1.0-1	-	1.0-9	0.5-0	-	-	-	-	-
FUGA, Romney	2-1	2.5	-	1.0-1	0.5-1	-	-	-	1.0-2	-	-	-	-	-
SORENSEN, Danie	1-2	2.0	-	-	-	-	-	1.0-4	-	-	-	-	1.0-1	-
TIALAVEA, Russe	1-2	2.0	-	-	-	-	-	-	0.5-1	-	-	-	1.5-5	-
JOHNSON, Jordan	1-1	1.5	-	-	0.5-1	-	-	-	-	-	-	DNP	1.0-5	-
PIKULA, Manoa	1-1	1.5	-	1.0-8	DNP	-	0.5-2	-	-	-	-	-	-	-
SAMPSON, Joe	0-2	1.0	-	-	1.0-2	-	-	-	-	-	-	DNP	DNP	DNP
PECK, Remington	1-0	1.0	1.0-9	-	DNP	-	-	-	DNP	DNP	-	-	DNP	-
HADLEY, Matt	0-1	0.5	DNP	DNP	DNP	DNP	0.5-2	-	-	-	DNP	-	-	-

# The Automated ScoreBook BYU Cougars Fumbles Game-by-Game (as of Dec 13, 2012) All games

FUMBLES	No-Lost	WSU	WSU1	UTAH	BSU	UH	USU	OSU	ND	GT	IDAHO	SJSU	NMSU
NELSON, Riley	9-3	-	-	3-0	1-1	DNP	DNP	2-0	-	-	-	3-2	DNP
HOFFMAN, Cody	2-1	-	1-1	1-0	-	-	-	-	-	-	-	-	-
HENDERSON, Kurt	1-0	DNP	DNP	DNP	DNP	DNP	DNP	DNP	DNP	DNP	1-0	DNP	DNP
RAYMOND, Cody	1-1	DNP	DNP	DNP	DNP	DNP	DNP	DNP	DNP	-	1-1	DNP	-
TEAM	1-1	-	-	1-1	DNP	-	-	-	DNP	-	DNP	DNP	-
FALSLEV, JD	1-0	-	-	-	-	-	-	-	-	-	1-0	-	-
LARK, James	1-0	-	-	DNP	-	-	DNP	DNP	DNP	-	-	DNP	1-0
HILL, Taysom	1-0	-	-	-	-	1-0	-	DNP	DNP	DNP	DNP	DNP	DNP
ALISA, Michael	1-1	-	-	-	1-1	-	DNP	DNP	DNP	DNP	DNP	DNP	DNP
WILLIAMS, Jamaa	1-0	-	-	-	-	1-0	-	-	-	-	-	-	-
LASIKE, Paul	1-1	DNP	-	-	-	-	-	-	-	-	1-1	-	-
FUMBLES FOR SER		W011	W0114		BOLL			0011	ND	<b>0</b> T	10.4110	0.1011	
FUMBLES FORCED	Numb	WSU	WSU1	UTAH	BSU	UH	USU	OSU	ND	GT	IDAHO	SJSU	NMSU
VAN NOY, Kyle	5	-	1	1	-	1	-	-	-	-	1	1	-
SORENSEN, Danie	2	-	1	-	-	-	-	-	-	1	-	-	-
HADLEY, Preston	1	-	-	-	-	1	-	-	-	-	-	-	-
HADLEY, Spencer	1	-	-	-	-		11						
MANUMALEUNA,Ea	1	-	1	-	-	DNP	DNP	DNP	DNP	DNP	DNP	DNP	DNP
UNGA, Uani	1	-	-	-	-	-	-	-	-	-	1	-	-
BILLS, Craig	1	-	-	-	-	-	-	-	-	-	1	-	-
FUMBLESRECOVERE	Numb	WSU	WSU1	UTAH	BSU	UH	USU	osu	ND	GT	IDAHO	SJSU	NMSU
	2	W30	WOOI	UIAII	D30	011	1	030	ND		1	3030	IVIVIOU
TIALAVEA, Russe	2	-	-	-	-	-	1	-	-	-	- 1	-	-
HADLEY, Spencer	4	-	- 1	-	-	I	-	-	-	-	1	-	-
SORENSEN, Danie	1	-	ı		-	-	-	-	-	-	-	-	-
KAUFUSI, Bronso VEA, Simote	1	-	-	- DNP	DNP	I	-	-	DNP	-	- 1	DNP	-
KAVEINGA Hona	1	-	- 1	- DINP	- בווער	-	-	-	- ביוער		-	- ביוער	-